

### Arizona Department of Agriculture

Mailing Address: 1802 W. Jackson Street, #78 Phoenix, AZ 85007

The Honorable Katie Hobbs Governor of Arizona 1700 West Washington Street Phoenix, Arizona 85007 September 3, 2024

### Dear Governor Hobbs,

Enclosed is the FY 2026 Budget Request for the Arizona Department of Agriculture. While recognizing the continuing General Fund (GF) constraints, I believe the 7 items below are essential to meeting our obligation to facilitate commerce and public health and safety, especially in the underserved rural communities we serve.

- \$3,000,000 additional one-time Automation Projects Fund and \$2,026,200 ongoing GF appropriations to continue AZDA's Information Technology Modernization Project to replace AZDA's antiquated and dysfunctional licensing system that hinders much of our agency-wide mission and presents severe security risks to the state. This request covers initial implementation as well as ongoing funding for annual licensing costs, vendor support and two IT support positions created in FY2024.
- \$417,300 ongoing and \$285,600 one-time GF appropriations to add 4 Animal Health and Welfare Livestock Inspectors to better meet statutory inspection requirements, enhance commerce with better statewide coverage, and provide greater animal disease detection and traceability (including Highly Pathogenic Avian Influenza and trichomoniasis) on ranches and at livestock auctions.
- \$119,300 ongoing and \$45,000 one-time GF appropriations to add a second Meat and Poultry Public Health Sanitarian Supervisor/Inspector to comply with federal cooperative agreement funding and certification requirements. This addition would also facilitate new and expanded rural meat processing and maintain a safe, locally-grown food supply.
- \$95,000 ongoing GF appropriation for a dedicated Procurement Officer position to manage new grant agreements and agency-wide procurement activities for our 350+ FTE agency, currently performed by the State Ag Lab Director on top of his heavy workload supplemented by staff in each division.
- \$87,000 ongoing GF appropriation for a dedicated Public Information Officer to manage public
  communications, media inquiries, and outreach and promotional activities for AZDA programs and
  resources available to enhance the largely underserved rural communities and economies we serve.
- \$112,300 ongoing and \$107,700 one-time GF appropriations to develop and provide equitable food safety training for small farms not eligible for current Produce Safety Rule-funded training.
- \$127,000 ongoing GF appropriation to add an additional scientist to perform food safety testing of product and environmental samples to assure a safe food supply and respond to food safety outbreaks.

Sincerely, Youl & Brierley Paul E. Brierley, Director

### Arizona Department of Agriculture FY 2026 Budget Request

### Table of Contents

	Page
Transmittal Statement	1
Revenues and Forecasting Methodologies	3
Sources and Uses of Funds	21
Funding Issues	123
Summary of Expenditure and Budget Request for All Funds	162
Summary of Expenditure and Budget Request for Selected Funds	165
Program Budget Unit Summary for All Funds	197
Program Budget Unit Summary for Selected Funds	230
Program Summary	310
Program Individual	325
Operating Schedules	381
Administrative Costs	552
Organizational Charts	553





### **State of Arizona Budget Request**

State Agency

### **Arizona Department of Agriculture**

A.R.S. Citation: A.R.S. §§ 3-101 et seq.

### **Governor Hobbs:**

This and the accompanying budget schedules, statements and explanatory information constitute the operating budget request for this agency for Fiscal Year 2026.

To the best of my knowledge all statements and explanations contained in the estimates submitted are true and correct.

Agency Head: Paul Brierley

Title: Director

9/3/2024

(signature)

Phone: 6025420952

Prepared by: Louise Houseworth Email Address: lhouseworth@azda.gov

Date Prepared: September 3, 2024

Appropriated Funds	FY 2025 Expenditure Plan	FY 2026 Funding Issue	FY 2026 Total Request
Total Amount Requested:	16,564.1	6,422.5	22,986.6
General Fund	14,639.8	6,422.5	21,062.3
Federal Grants Fund	-	-	-
Nuclear Emergency Management Fund	308.6	-	308.6
Air Quality Fund	1,615.7	-	1,615.7
Non-Appropriated Funds	FY 2025 Expenditure Plan	FY 2026 Funding Issue	FY 2026 Total Request
Total Amount Planned:	41,327.2		41,327.2
Agricultural Consulting and Training Fund	4.4	-	4.4
Federal Grants Fund	7,811.6	-	7,811.6
Commercial Feed Fund	964.5	-	964.5
State Egg Inspection Fund	2,160.3	-	2,160.3
Pest Management Trust Fund	1,500.0	-	1,500.0
Pesticide Fund	1,034.1	-	1,034.1
Dangerous Plants, Pests and Diseases Fund	114.2	-	114.2
Seed Law Fund	127.5	-	127.5
Livestock Custody Fund	40.0	-	40.0
Fertilizer Materials Fund	780.1	-	780.1
Beef Council Fund	350.0	-	350.0
Arizona Federal-State Inspection Fund	14,577.6	-	14,577.6
Arizona Grain Research Fund	96.0	-	96.0
Iceberg Lettuce Fund	75.0	-	75.0
Citrus, Fruit and Vegetable Revolving Fund	343.1	-	343.1
Aquaculture Fund	15.0	-	15.0
Arizona Protected Native Plant Fund	28.0	-	28.0
Arizona Citrus Research Council Fund	80.0	-	80.0
Leafy Green Marketing Committee Fund	523.1	-	523.1
Industrial Hemp Trust Fund	231.7	-	231.7
Livestock Operator Fire and Flood Assistance Fund	3,174.0	-	3,174.0

Date Printed: 9/3/2024 9:52:44 AM Transmittal Statement



### **State of Arizona Budget Request**

State Agency

### **Arizona Department of Agriculture**

	FY 2025 Expenditure Plan	FY 2026 Funding Issue	FY 2026 Total Request
Livestock and Crop Conservation Fund	112.1	-	112.1
Agriculture Administrative Support Fund	49.0	-	49.0
Commodity Promotion Fund	5.0	-	5.0
Agriculture Designated/Donations Fund	1,753.3	-	1,753.3
Indirect Cost Recovery Fund	106.0	-	106.0
Federal Grants Fund	212.5	-	212.5
Cotton Research and Protection Council Fund	5,059.1	-	5,059.1
Arizona Department of Agriculture Total:	57,891.3	6,422.5	64,313.8

Agency: Arizona Department of Agriculture

Fund: AA1000 General Fund

AFIS Code	Category of Receipt and Description	FY 2024 Actuals	FY 2025 Estimate	FY 2026 Request
4211	Federal Grants – Operating	0.3	-	-
4316	Inspection Fees	227.8	191.3	191.3
4319	Title Certificate Fees	117.6	117.6	117.6
4339	Other Fees & Charges for Services	180.0	180.0	180.0
4372	Publications & Reproductions	0.0	-	-
4415	Occupational & Professional Licenses	239.2	140.8	140.8
4417	Regulatory Licenses	93.8	4.7	4.7
4419	Other Licenses	2,539.4	2,539.4	2,539.4
4449	Other Fees	13.8	13.8	13.8
4511	Court Assessments	40.9	-	-
4519	Other Fines, Forfeitures, Penalties and Liquidated Damages	520.3	520.3	520.3
4645	Payment Card Transaction Fees Paid	(43.0)	(43.0)	(43.0)
4699	Miscellaneous Receipts	1.1	-	-
4821	Prior Year Reimbursements (Refunds)	3.0	-	-
4911	Federal Transfers In	458.8	458.8	458.8
	General Fund Total:	4,393.2	4,123.7	4,123.7

### **Forecast Methodology**

See All Funds Attachment (includes General Fund AA1000 and AH Agriculture Funds)

Fund: AH2000 Federal Grants Fund

AFIS Code	Category of Receipt and	Description	FY 2024 Actuals	FY 2025 Estimate	FY 2026 Request
4211	Federal Grants – Operating		5,344.9	7,691.3	7,795.0
4911	Federal Transfers In		175.4	-	-
	Fed	eral Grants Fund Total:	5,520.2	7,691.3	7,795.0

### **Forecast Methodology**

Agency: Arizona Department of Agriculture

Fund: AH2012 Commercial Feed Fund

AFIS Code	Category of Receipt and Description	FY 2024 Actuals	FY 2025 Estimate	FY 2026 Request
4316	Inspection Fees	413.3	390.9	390.9
4415	Occupational & Professional Licenses	9.9	10.5	10.5
4519	Other Fines, Forfeitures, Penalties and Liquidated Damages	2.0	-	-
4631	Treasurer's Interest Income	55.1	21.9	21.9
4645	Payment Card Transaction Fees Paid	(0.0)		-
	Commercial Feed Fund Total:	480.4	423.3	423.3

### **Forecast Methodology**

See All Funds Attachment included in General Fund Revenue Schedule

Fund: AH2022 State Egg Inspection Fund

AFIS Code	Category of Receipt and Description	FY 2024 Actuals	FY 2025 Estimate	FY 2026 Request
4339	Other Fees & Charges for Services	1,273.1	1,215.0	1,215.0
4419	Other Licenses	4.3	4.0	4.0
4449	Other Fees	718.8	703.0	703.0
4631	Treasurer's Interest Income	56.6	54.0	54.0
4645	Payment Card Transaction Fees Paid	(0.0)	-	-
4699	Miscellaneous Receipts	0.0	<u>-</u>	
	State Egg Inspection Fund Total:	2,052.8	1,976.0	1,976.0

### **Forecast Methodology**

Agency: Arizona Department of Agriculture

Fund: AH2050 Pest Management Trust Fund

AFIS Code	Category of Receipt and Description	FY 2024 Actuals	FY 2025 Estimate	FY 2026 Request
4339	Other Fees & Charges for Services	412.9	412.9	412.9
4372	Publications & Reproductions	0.5	-	-
4415	Occupational & Professional Licenses	845.0	845.0	845.0
4419	Other Licenses	0.1	-	-
4449	Other Fees	5.6	5.6	5.6
4519	Other Fines, Forfeitures, Penalties and Liquidated Damages	18.5	18.5	18.5
4631	Treasurer's Interest Income	78.3	78.4	78.4
4645	Payment Card Transaction Fees Paid	(29.3)	(29.2)	(29.2)
4699	Miscellaneous Receipts	2.8	2.8	2.8
	Pest Management Trust Fund Total:	1,334.3	1,334.0	1,334.0

### **Forecast Methodology**

See All Funds Attachment included in General Fund Revenue Schedule

Fund: AH2051 Pesticide Fund

AFIS Code	Category of Receipt and Description	FY 2024 Actuals	FY 2025 Estimate	FY 2026 Request
4339	Other Fees & Charges for Services	1,374.5	1,419.3	1,419.3
4419	Other Licenses	(1,045.4)	(1,065.5)	(1,065.5)
4631	Treasurer's Interest Income	73.6	31.7	31.7
4645	Payment Card Transaction Fees Paid	(12.5)	(13.2)	(13.2)
	Pesticide Fund Total:	390.2	372.3	372.3

### **Forecast Methodology**

Agency: Arizona Department of Agriculture

Fund: AH2054 Dangerous Plants, Pests and Diseases Fund

AFIS Code	Category of Receipt and Description	FY 2024 Actuals	FY 2025 Estimate	FY 2026 Request
4231	State, Local, & Tribal Government Grants – Operating	48.3	53.1	53.1
4316	Inspection Fees	47.7	49.3	49.3
4631	Treasurer's Interest Income	9.6	-	-
4645	Payment Card Transaction Fees Paid	(1.0)	-	-
4902	Indirect Cost Transfers In	1.1	-	-
	Dangerous Plants, Pests and Diseases Fund Total:	105.7	102.4	102.4

### **Forecast Methodology**

See All Funds Attachment included in General Fund Revenue Schedule

Fund: AH2064 Seed Law Fund

AFIS Code	Category of Receipt and Description	FY 2024 Actuals	FY 2025 Estimate	FY 2026 Request
4419	Other Licenses	82.9	99.3	99.3
4631	Treasurer's Interest Income	13.8	5.7	5.7
4645	Payment Card Transaction Fees Paid	(0.1)	(0.1)	(0.1)
	Seed Law Fund Total:	96.7	104.9	104.9

### **Forecast Methodology**

Agency:		Arizona Department of Agriculture	
F	4110005	Livertonic Overtonic Franci	
Fund:	AH2065	Livestock Custody Fund	

AFIS Code	Category of Receipt and Description	FY 2024 Actuals	FY 2025 Estimate	FY 2026 Request
4415	Occupational & Professional Licenses	0.7	0.7	0.7
4631	Treasurer's Interest Income	8.7	8.7	8.7
4645	Payment Card Transaction Fees Paid	(0.0)	-	-
4699	Miscellaneous Receipts	88.1	88.1	88.1
	Livestock Custody Fund Total:	97.4	97.5	97.5

**Forecast Methodology** 

Fund: AH2081 Fertilizer Materials Fund

AFIS Code	Category of Receipt and Description	FY 2024 Actuals	FY 2025 Estimate	FY 2026 Request
4316	Inspection Fees	117.2	124.0	124.0
4339	Other Fees & Charges for Services	146.8	193.6	193.6
4415	Occupational & Professional Licenses	104.7	95.0	95.0
4519	Other Fines, Forfeitures, Penalties and Liquidated Damages	1.8	-	-
4631	Treasurer's Interest Income	36.9	16.9	16.9
4645	Payment Card Transaction Fees Paid	(0.6)	(0.3)	(0.3)
	Fertilizer Materials Fund Total:	406.9	429.2	429.2

### **Forecast Methodology**

Agency: Arizona Department of Agriculture

Fund: AH2083 Beef Council Fund

AFIS Code	Category of Receipt and Description	FY 2024 Actuals	FY 2025 Estimate	FY 2026 Request
4316	Inspection Fees	346.7	315.8	315.8
4645	Payment Card Transaction Fees Paid	(0.0)		
	Beef Council Fund Total:	346.7	315.8	315.8

### **Forecast Methodology**

See All Funds Attachment included in General Fund Revenue Schedule

### Fund: AH2113 Arizona Federal-State Inspection Fund

AFIS Code	Category of Receipt and Description	FY 2024 Actuals	FY 2025 Estimate	FY 2026 Request
4316	Inspection Fees	12,488.9	11,150.5	11,150.5
4369	Other Inter-Agency Revenue	132.5	150.0	150.0
4631	Treasurer's Interest Income	805.6	550.0	550.0
4821	Prior Year Reimbursements (Refunds)	2.7	-	-
	Arizona Federal-State Inspection Fund Total:	13,429.6	11,850.5	11,850.5

### **Forecast Methodology**

See All Funds Attachment included in General Fund Revenue Schedule

### Fund: AH2138 Nuclear Emergency Management Fund

AFIS Code	Category of Receipt and Description	FY 2024 Actuals	FY 2025 Estimate	FY 2026 Request
4871	Residual Equity Transfer	321.3	308.6	308.6
	Nuclear Emergency Management Fund Total:	321.3	308.6	308.6

### **Forecast Methodology**

Agency: Arizona Department of Agriculture

Fund: AH2201 Arizona Grain Research Fund

AFIS Code	Category of Receipt and Description	FY 2024 Actuals	FY 2025 Estimate	FY 2026 Request
4449	Other Fees	93.1	83.1	83.1
4631	Treasurer's Interest Income	6.9	7.2	7.2
	Arizona Grain Research Fund Total:	100.0	90.3	90.3

### **Forecast Methodology**

See All Funds Attachment included in General Fund Revenue Schedule

Fund: AH2226 Air Quality Fund

AFIS Code	Category of Receipt and Description	FY 2024 Actuals	FY 2025 Estimate	FY 2026 Request
4871	Residual Equity Transfer	1,583.3	1,615.7	1,615.7
	Air Quality Fund Total:	1,583.3	1,615.7	1,615.7

### **Forecast Methodology**

See All Funds Attachment included in General Fund Revenue Schedule

Fund: AH2259 Iceberg Lettuce Fund

AFIS Code	Category of Receipt and Descrip	FY 2024 tion Actuals	FY 2025 Estimate	FY 2026 Request
4439	Other Permits	113.3	75.0	75.0
4631	Treasurer's Interest Income	0.3	0.2	0.2
	Iceberg Lettu	ice Fund Total: 113.6	75.2	75.2

### **Forecast Methodology**

Agency: Arizona Department of Agriculture

Fund: AH2260 Citrus, Fruit and Vegetable Revolving Fund

AFIS Code	Category of Receipt and Description	FY 2024 Actuals	FY 2025 Estimate	FY 2026 Request
4316	Inspection Fees	46.5	42.2	42.2
4348	Financial	6.5	6.5	
4369	her Inter-Agency Revenue 111.0 111.0		111.0	
4419	Other Licenses	165.1	162.0	162.0
4519	Other Fines, Forfeitures, Penalties and Liquidated Damages	1.4	0.1	0.1
4631	Treasurer's Interest Income	3.1	0.7	0.7
4645	Payment Card Transaction Fees Paid	(0.1)	-	-
	Citrus, Fruit and Vegetable Revolving Fund Total:	333.5	322.5	322.5

### **Forecast Methodology**

See All Funds Attachment included in General Fund Revenue Schedule

Fund: AH2297 Aquaculture Fund

AFIS Code	Category of Receipt and Description	FY 2024 Actuals	FY 2025 Estimate	FY 2026 Request
4419	Other Licenses	4.1	4.1	4.1
4631	Treasurer's Interest Income	1.7	1.7	1.7
4645	Payment Card Transaction Fees Paid	(0.0)	-	-
	Aquaculture Fund Total:	5.8	5.8	5.8

### **Forecast Methodology**

Agency:		Arizona Department of Agriculture	
Fund:	AH2298	Arizona Protected Native Plant Fund	

AFIS Code	Category of Receipt and Description	FY 2024 Actuals	FY 2025 Estimate	FY 2026 Request
4439	Other Permits	28.4	28.4	28.4
4631	Treasurer's Interest Income	0.7	0.7	0.7
4645	Payment Card Transaction Fees Paid	(0.6)	(0.5)	(0.5)
	Arizona Protected Native Plant Fund Total:	28.6	28.6	28.6

**Forecast Methodology** 

### Fund: AH2299 Arizona Citrus Research Council Fund

AFIS Code	Category of Receipt and Description	FY 2024 Actuals	FY 2025 Estimate	FY 2026 Request
4439	Other Permits	52.2	18.0	18.0
4631	Treasurer's Interest Income	6.4	6.0	6.0
	Arizona Citrus Research Council Fund Total:	58.6	24.0	24.0

**Forecast Methodology** 

### Fund: AH2368 Leafy Green Marketing Committee Fund

AFIS Code	Category of Receipt and Description	FY 2024 Actuals	FY 2025 Estimate	FY 2026 Request
4316	Inspection Fees	539.6	521.5	521.5
4631	Treasurer's Interest Income	4.0	1.0	1.0
	Leafy Green Marketing Committee Fund Total:	543.5	522.5	522.5

### **Forecast Methodology**

Agency:		Arizona Department of Agriculture	
Fund:	AH2372	Industrial Hemp Trust Fund	

AFIS Code	Category of Receipt and Description	FY 2024 Actuals	FY 2025 Estimate	FY 2026 Request
4316	Inspection Fees	1.1	1.4	1.4
4417	Regulatory Licenses	61.9	59.0	59.0
4631	Treasurer's Interest Income	14.1	14.0	14.0
4821	Prior Year Reimbursements (Refunds)	0.1	-	-
	Industrial Hemp Trust Fund Total:	77.2	74.4	74.4

**Forecast Methodology** 

### Fund: AH2374 Livestock Operator Fire and Flood Assistance Fund

AFIS Code	Category of Receipt and Description	FY 2024 Actuals	FY 2025 Estimate	FY 2026 Request
4631	Treasurer's Interest Income	452.1	400.0	280.0
	Livestock Operator Fire and Flood Assistance Fund Total:	452.1	400.0	280.0

### **Forecast Methodology**

See All Funds Attachment included in General Fund Revenue Schedule

### Fund: AH2378 Livestock and Crop Conservation Fund

AFIS Code	Category of Receipt and Description	FY 2024 Actuals	FY 2025 Estimate	FY 2026 Request
4631	Treasurer's Interest Income	8.9	6.0	3.0
	<b>Livestock and Crop Conservation Fund Total:</b>	8.9	6.0	3.0

**Forecast Methodology** 

Agency:		Arizona Department of Agriculture
Fund:	AH2436	Agriculture Administrative Support Fund

AFIS Code		Category of Receipt and Description	FY 2024 Actuals	FY 2025 Estimate	FY 2026 Request
4348	Financial	-	40.3	40.3	40.3
		Agriculture Administrative Support Fund Total:	40.3	40.3	40.3

**Forecast Methodology** 

### Fund: AH2458 Commodity Promotion Fund

AFIS Code	Category of Receipt and Description	FY 2024 Actuals	FY 2025 Estimate	FY 2026 Request
4379	Other Charges for Goods	0.6	0.6	0.6
4631	Treasurer's Interest Income	1.0	1.0	1.0
4645	Payment Card Transaction Fees Paid	(0.0)	-	-
4699	Miscellaneous Receipts	3.5	3.5	3.5
	Commodity Promotion Fund Total:	5.1	5.1	5.1

**Forecast Methodology** 

### Fund: AH2489 Equine Inspection Fund

AFIS Code	Category of Receipt and Description	FY 2024 Actuals	FY 2025 Estimate	FY 2026 Request
4439	Other Permits	0.2	0.2	0.2
4645	Payment Card Transaction Fees Paid	(0.0)	-	-
	Equine Inspection Fund Total:	0.2	0.2	0.2

**Forecast Methodology** 

Agency: Arizona Department of Agriculture

Fund: AH3011 Agriculture Designated/Donations Fund

AFIS Code	Category of Receipt and Description	FY 2024 Actuals	FY 2025 Estimate	FY 2026 Request
4211	Federal Grants – Operating	25.2	-	-
4231	State, Local, & Tribal Government Grants – Operating	292.7	304.7	304.7
4316	Inspection Fees	18.2	18.0	18.0
4339	Other Fees & Charges for Services	712.8	500.0	500.0
4415	Occupational & Professional Licenses	5.7	5.0	5.0
4511	Court Assessments	0.0	-	-
4902	Indirect Cost Transfers In	233.4	203.6	203.6
	Agriculture Designated/Donations Fund Total:	1,288.1	1,031.3	1,031.3

### **Forecast Methodology**

See All Funds Attachment included in General Fund Revenue Schedule

Fund: AH9000 Indirect Cost Recovery Fund

AFIS Code	Category of Receipt and Description	FY 2024 Actuals	FY 2025 Estimate	FY 2026 Request
4902	Indirect Cost Transfers In	105.7	105.7	105.7
	Indirect Cost Recovery Fund Total:	105.7	105.7	105.7

### **Forecast Methodology**

Agency: Arizona Department of Agriculture

Fund: CR2000 Federal Grants Fund

AFIS Code	Category of Receipt and Desc	cription	FY 2024 Actuals	FY 2025 Estimate	FY 2026 Request
4211	Federal Grants – Operating		497.1	212.5	212.5
	Federal (	Grants Fund Total:	497.1	212.5	212.5

### **Forecast Methodology**

See Arizona Cotton Research and Protection Council (ACRPC) Revenue Attachment included in CR2013 ACRPC Fund Revenue Schedule

Fund: CR2013 Cotton Research and Protection Council Fund

AFIS Code	Category of Receipt and Description	FY 2024 Actuals	FY 2025 Estimate	FY 2026 Request
4339	Other Fees & Charges for Services	796.6	878.5	878.5
4379	Other Charges for Goods	2,340.5	3,200.0	3,816.0
4631	Treasurer's Interest Income	370.6	160.0	162.0
4821	Prior Year Reimbursements (Refunds)	4.0	-	-
	Cotton Research and Protection Council Fund Total:	3,511.6	4,238.5	4,856.5

### **Forecast Methodology**

See Arizona Cotton Research and Protection Council Revenue Attachment

### Arizona Department of Agriculture All Funds Revenue Forecasting Methodologies for Funds with Projected Revenues 5100,000 or More

1390   General Famed   139, 300	191,300 117,600 180,000 180,800 2,539,400 13,800 4,700 5,20,300 4,200 4,	Unestock Inspection Tess. Based on FY 2024 revenue, except for Farm Service call fee which reverts back to statutory limit (\$3) because there is no session law fee authority to continue fee increase. Brand certificates, Based on FY 2024 revenue. Weights and Mosauces Services Division Netrology Laboratory Certification fees. Based on FY 2024 revenue.
Impaction Ress	191,300 187,600 180,000 140,600 2,539,400 13,800 220,300 4,123,700 4,123,700	restock inspection fees. Based on PY 2024 revenue, except for Farm Service call fee which reverts back to statutory limit (53) because there is no session law fee authority to continue fee increase, and certificate on PY 2024 revenue. Based on PY 2024 revenue.
9 Time Certifies Fees. 9 Other Fees & Charges for Services 9 Occupational & Professional Licenses 9 Other Fees & Charges for Services 9 Other Licenses 9 Other Fees & Charges for Services 9 Other Fees & Penalties 10 Other Licenses 11 Teadurers Interest from 11 Teadurers Interest Income 12 Other Fees & Charges for Services 13 Other Fees & Charges for Services 14 Other Fees & Charges for Services 15 Other Fees & Charges for Services 16 Other Fees & Charges for Services 17 Other Fees & Charges for Services 18 Other Fees & Charges for Services 19 Other Fees & Charges for Services 10 Other Fees Services 11 Treasurers Interest Income 12 Other Fees Services 13 Other Fees Services 14 Other Fees Services 15 Other Fees Services 16 Other Fees Services 17 Other Fees Services 18 Other Fees Services 19 Other Fees Services 19 Other Fees Services 10 Other Fees Services 11	117,600 119,000 140,600 2,539,400 13,800 520,300 458,800 4,123,700 4,123,700	and catificates. Based on FY 2024 revenue. Pelehs and Moesures Services Division Metrology Laboratory Certification fees. Based on FY 2024 revenue.
O Other Fees & Charges for Services  1) Regulative Uterrase  2) Octon Fees & Charges So Services  Other Fees & Contract Contract  Other Fees & Contract Contract  I federal Transfers in  Commercial Feed Trust Fund  I freaturers interest income  Egg Inspection Trust Fund  Egg Inspection T	140,000 140,800 4,700 13,800 13,800 (43,000) 458,800 4,133,700	fe <u>rents and Measures Services Division Metrology Laboratory Certification tees. Based on FY 2024 fevenue.</u>
7 (Commercial residual Ucenses 2 (Once University & Proteins 12) 2 (Once University & Proteins 2) 2 (Once Thies, Forfeltures & Penalties 3 (Create all Tanafers in 4) 3 (Create all Tanafers in 4) 3 (Commercial Feed Trust Fund 5 (Inspection Residual Ucenses 5 (Occupational & Professional Ucenses 5 (Other Ucenses 6) Other Fees & Charges for Services 7 (Other Ucenses	1,123,700 1,123,700 1,123,700 4,123,700	A SAME OF THE PARTY OF THE PART
7. Insequence to Trace and	2.539.400 13.800 520.300 (43.000) 458.800 4,123,700	Data (Robert - A), COD Data On the reprinting Bock to Statute defaulte female reprinting the rep
Other Trees  Other Trees  Other Trees  Other Trees  Other Trees  I federal Transfers in  Federal Transfers in  Commercial Fee Trust Fund  Commercial Fee Trust Fund  Commercial Fee Trust Fund  I Treasurers Interest Income  Egg Inspection Trust Fund  Egg Inspection		2.555 ON Weithst and Manuar's Services Division Review (Service) (
Gother Transfers in 1 Fees Paid 1 Federal Card Discount Fees Paid 1 Federal Transfers in 2, 1 Federal Transfers in 2, 1 Federal Transfers in 3, 1 Federal Grants Found Commercial Feed Trust Fund Commercial Feed Trust Fund 5 Occopational & Professional Litenses 7 Occopational & Professional Litenses 1 Transurers Interest Intere	9 1	3,3800   Weights and Measures Services Division Authority to Construct Permit (ATC) application fees, Based on FY 2024 revenue,
Sincella and Discount Rees Paid   1		\$20,300   Weights and Measures Services Division Givil penalities. Based on FY 2024 revenue.
Tederal Itaniers in   1, Tederal Itaniers in   1, Tederal Gamt   23, Totali   Commercial Feed Trust Fund   Commercial Feed Trust Fund   Interaction Fees   Treatment Interest Income   Interaction Fees   Treatment Interest Income   Interaction Fees   Coccupational & Professional Licenses   1, Other Fees & Charges for Services   1, Other Fees & Charges for Services   Total   Interactional Interest Income   1, Other Fees & Charges for Services		(4) (2000) Signapago (AP 2004). (4) (2000) Signapago (AP 2004). (2000) Coloris (2000) Coloris (2000) Signapago (April 2000) Signapago (April 2000) Signapago (AP 2004)
redual Grants  Commercial Feed Trust Fund  Commercial Feed Trust Fund  Commercial Feed Trust Fund  Commercial Feed Trust Fund  Total  Exp Inspection Trust Fund  Exp Inspection Trust Fund  Exp Inspection Trust Fund  Exp Inspection Trust Fund  Other Fees & Charges for Services  1 Other Fees  Total  Total  Pest Management Trust Fund		cooka grant to bartially onset cost or weat and Poutty Inspection Program (approximatery 50% or cost or program), based on it is 20% grant award.
federal Grants  Commercial Feed Trust Fund  [Ingestion Fees  Total  Total  Egg Inspection Trust Fund  Egg Inspection Trust Fund  Egg Inspection Trust Fund  Egg Inspection Trust Fund  In Treasurers Interest Income  Total  The Tees  Total  The Tees  Total  The Tees  T		
federal Grants.  Commercial Feed Trust fund Commercial Feed Trust fund Gingeccion Fees Gi Occupational & Professional Ulcenses Total Treasurers Interest Integer Gio Other Fees & Charges for Services J. Other Ulcenses Giother Fees & Charges for Services Li Treasurers Interest Income Total Total Treasurers Interest Income Total Total Total The Treasurers Interest Income Total The Tees & Charges for Services Giother Fees & Charges for Services Total The Tees Treasurers Interest Income Total The Treasurers Interest Income Total The Treasurers Interest Income The Treasurers Interest Interes		ratificación de manación (m. 1900).
Commercial Feed Trust Fund (Singpection Fees (Si Occupational & Professional Licenses (Total ) (Treasurers Interest Innome (Si Occupational & Professional Licenses (Si Occupational & Professional Licenses (Si Occupational and Professional Licenses (Si Occupational Interest Interest Feed Panalles (Si Creatic Card Discourt Fees Paid  A) Miscellaneour Receipts (A) Misc	╘	7,795,100 Based on grant awards.
Commercial tees in that hand Commercial tees in that hand (ingercial research Treaturers interest income (including the professional Licenses Total Other fees & Charges for Services (including the professional treatment Trust Fund Poet Management Trust Fund (including the fees & Charges for Services (including the fees & Charges) (including the fees & Charges) (including the fees & Charges) (including the fees & Paul Management Fees Fees		
Intrasurers Interest Income  Total  Total  Other Fees & Charges for Services  Other Fees & Charges for Services  Other Fees Interest Income  Total  Total  Total  Total  Total  Total  Total  Total  Total  Peet Management Trust Fund  Peet Management Trust	000 000	henousing Eng for all normanists hand not driven as 10 counts new tran. Based on sustants of revenues resolved in EV 2000.
1 Trescuerre Interest Income Total  Egg Inspection Trust Fund 9 Other Fees & Charges for Services 9 Other Fees & Charges for Services 1 Trescuers Income 1 Trescuers Incress Income 1 Trescuers Incress Incres	10 500	programme of a commence of the comment of the comme
Total  gen trapection Trust Fund  Gother Fees & Charges for Services  Gother Lioures  Gother Fees & Charges for Services  1. Treasures interest income  Total  Feest Management Trust Fund  Feest Management Trust Fund  Feest Management Trust Fund  Feest Management Trust Fund  For Management Trust Fund  Management Fees For Management  For For Manag	21,900	21,900 Based on average of revenues received in FY 2020 Intrough FY 2024.
Ege inspection Trust Fund  9 Other Fees & Charges for Services  9 Other Tees  9 Other Fees  1 Treasures interest income  1 Treasures interest income  1 Treasures interest for Services  5 Occurational and Professional Ucenses  10 Other Fines, Tenfeltures & Penalties  11 Treasures interest income  12 Treasures interest income  13 Occurational and Professional Ucenses  16 Other Fines, Tenfeltures & Penalties  17 Treasures interest income  18 Treasures interest income  19 Other Fines, Tenfeltures & Penalties  19 Other Fines, Tenfeltures & Penalties  10 Other Fines, Tenfeltures & Penalties  10 Other Fines, Tenfeltures & Penalties  11 Treasures interest income  12 Treasures interest income  13 Occurations  14 Other Fines, Tenfeltures & Penalties  15 Occurations  16 Other Fines, Tenfeltures & Penalties  17 Treasures interest income  18 Other Fines, Tenfeltures & Penalties  19 Other Fines, Tenfeltures & Penalties  10 Other Fines, Tenfeltures & Penalties  10 Other Fines, Tenfeltures & Penalties  11 Treasures interest income  12 Occurations  13 Occurations  14 Other Fines, Tenfeltures & Penalties  15 Occurations  16 Other Fines, Tenfeltures & Penalties  17 Treasures interest income  18 Other Fines, Tenfeltures & Penalties  19 Other Fines, Tenfeltures & Penalties  10 Other Fines, Tenfeltures & Penalties  10 Other Fines, Tenfeltures & Penalties  11 Treasures of Penalties  12 Occurations  13 Occurations  14 Other Fines, Tenfeltures & Penalties  15 Occurations  16 Other Fines, Tenfeltures & Penalties  17 Occurations  18 Occurations  18 Other Fines, Tenfeltures & Penalties  19 Other Fines, Tenfeltures & Penalties  10 Other Fines, Tenfeltures & Penalties  17 Other Fines, Tenfeltures & Penalties  18 Occurations & Penalties  18 Occurations & Penal	4	
Egg inspection Trust Fund   20 Other Fees Charges for Services   1, 20 Other Fees Charges for Services   1, 20 Other Fees Charges Interest Income   1, 20 Other Fees Charges for Services   1 Treasurers Interest Income   1, 20 Occurational and Professional Ucenses   20 Other Fees Charges for Services   20 Other Fees Charges for Services   20 Other Fees Services   20 Ot		
9 Other Fees & Chaiges for Services 1, 9 Other Licenses 9 Other Licenses 1 Other Licenses 1 Other Licenses 1 Other Fees 1 Liceaturers interest income 1. Total 1. Treasurers interest lorders for Services 15 Occasional Licenses 19 Other Fees & Charges for Services 19 Other Fees 19 Other Fees 11 Treasurers Interest Income 15 Credit Card Discourt Fees Paul 15 Credit Card Discourt Fees Paul 15 Credit Card Discourt Fees Paul 18 Credit Card Discourt F		
enses	1,215,000	evenue from fee for USDA and AZDA service.
EDSCS		Licensig fee of 148 wholesale distributors
The sees		703,000 illustre based on doesn't briggs and pounds of eith products sold within Anzona. Based on previous egg sales in the state with changes or population growth and income factored in.
enses	1-	ased on annupated into beaute,
enses	1	
sesses		
sesses #	0000	Total is A side. December from Property from CV MMA concentred
5	845,000	The Internation report in International Certified Application Literates. Based on FY 2024 revenues.
z	2,600	Based on FY 2024 revenues.
	18,500	Based on PY 2001 revenues.
	78,400	stad on P 2004 revenues.
	2,500	Sanda On F 7 2024 revenue. Sanda On F 7 2024 revenue.
	1.334,000	OSCULLI KOZI TEVETINESA
	Н	
2051 Pesticide Trust Fund dasa Other Fees & Charges for Services 1.419:300	1.419.300	besticide resistation fee of \$100. Based on average of reventues received in PY 2020 through PY 2024.
(1,065,500)	(1,065,500)	573 of the \$100 pesticide registration fee is transferred to the ADEQ - Water Quality Assurance Revolving Fund.
rest Income 31,700	31,700	31,700 Based on average of revenues received in FY 2020 through FY 2024.
(13,200)	(13,700)	lased on average of revenues received in YY 2020 through FY 2024.
Total 377,500		
2054 Dangerous Plants, Pests & Diseases Trust Fund		and the second s
4231 State and Local Government Grants 53,100		23.1(b) Calabar Phylosantial V centrations research 17.0(c).  A 23.1(c) Calabar Annuari Calabar Calaba
43.500 45.500 Total	[	AITZORA LETILIED NUTSETY PEBS. SIIŽILI ITURESE UVET TI ZOZA.
2064 Cand Inv Trust Fund		
4419 Other Ucenses	99,300	icense fees for seed dealers (550 per year) and labelers (5100 per year). Based on average of revenues received in FY 2020 through FY 2024.
rest Income	5,700	Dated on average of revenues received in FY 2020 through FY 2024.
4645 Credit Card Discount Fees Paid (100)	0011	Based on average of evenings received in F7 2000 through F7 2024.
	104,900	
Annual Control Control		
2081 Fertilizer Trust Fund	00070	inservine for his commercial feedings cold or distributed in Astrona 175 cents are tool. Based on servine at revenues received in FY 2020 through FY 2020.
4339 Other Fees & Charges for Services 193,600	ľ	93,500 (Specialty product registration fee (\$50), Based on average of revenues received in PY 2020, fitnough PY 2024, Net of \$100 of \$125 fertilise license fee, which is transferred to the ADEQ - WOARF.
seuses		55,000   51.25 fertiliter license lee.
16	1	Based on average of feventures received in PY 2020 through FY 2024.
4645 Credit Card Discount Fees Paid (300)	(300)	Bated on systage of fewands received in YY 2010 through PY 2010.
10131		
2083 Beef Council Fund 315,800		315,800 50:55 of each dollar assessed on cattle takes in accordance with A.N.S. 9-1236, which is disbursed to the Arisona Beef Council.

# Afterns Department of Agriculture Alf Funds Revenue Forecasting Methodologies for Funds with Projected Revenues \$100,000 or More

	Fund	FY 25	FY 26	Wethodology
2113 Federal	2313 Federal State Intraction Fund			
2113				
_				Various USDA inspection Fees for Shipping Point Inspections, Market Inspections and Food Safety Audits, Based on FY 2024 totals and estimates for less inspections to be done in FY 2025 due to the production issues
4316 Inspecti	inn Fees	11,150,500		due to weather conditions. Estimated revenue may significantly decrease if the Tomato Suspension Agreement is not renewed this year by the International Trade Administration.
4369 Other Ir	4369 Other Inter-Agency Revenue	150,000	150,000	Memorandum of Understanding with Aritona Lealy Greens Marketing Agreement (LGMA) for Auditing services. The Aritona LGMA fore-paid FY 2025 in FY 2025.
4641   reasur	ers interest income	250,000	11 850 500	SOSIONO Based on Pr 2013, and an expected increase in expenditure; which will decrease inderest earning.
		And Sandalan		
and and				
Ag71 Pocidio	Ag21 Decided Equity Adjustment	27/6 620	908 SG9	308 556 Annovoriation contained in Lawe 2023 1ct Realist Specifin Chanter 11d (SR 1007). Section 1
Total	24.00.00.00.00.00.00.00.00.00.00.00.00.00	108,569	308,569	
2201 AZ Grain	AZ Grain Research Trust Fund			
(th	ees	83,100	83,100	Revenue projections are less than FY 2024 actual revenues due to FY 2024 one-time revenues and no assessment refunds in FY 2024.
4631 Treasur	4631 Treasurers Interest Income	7,200		
Total		90,300	90,300	
2226 Air Oua	2226 Air Quality Fund		1	The second is to the second se
4871 Residua	al Equity Adjustment	1,615,700	1,615,700	Appropriation contained in 1845 2024, 2nd Regular Session, Chapter 2019 (HEXB91), Section 18, and relied's allocation or statewing adjustments in the Pr 2025 Appropriations report.
		and feed of		
3760 trahana	College   attended Trans			
4439 Other Permits	Permits	75,000	25,000	Revenue projections are less than PY 2024 actual revenues due to FY 2024 one-time revenues and lower carton counts for FY 2025.
4631 Treatur	4631 Treaturers Interest Income	902	200	
Total	a The great Constitution of the Constitution o	75,200	75,200	
			0.00	
2260 Cirus,	2260 Cirus, Fruit & Vegetable Trust Fund			
1				Assessment Rate per carton - Assessment rate \$,000045 X 91,300,000 fresh cartons projected and Assessment Rate \$,000038 X 32,000,000 Manufactured Pounds (rate and carton estimates are subject to change
4316 Inspection Fees	4316 Inspection Fees	42,237	42,237	annality in Andrew First for Market Nawk rennt collection. Federal Einder ISDA nawk FIV for Market Name (1914)
4348 Financial	100000000000000000000000000000000000000	6475	6.475	1SA Citrus (Letture Research Assessment Collection-based on percentage of personnel expenses.
4369 Other!	4369 Other Inter-Agency Revenue	111,000	111,000	111,000 ISA Administration of Arizona Leafy Greens Marketing Agreement-based on percentage of personnel expenses.
				censing of Preduce Dealers, citrus Dealers and Shippervilleruse Fees between \$150 – \$500 per company, Based on average of FY 2024 license totals and the cost per license. Fees for FY 2024 were not discounted like
4419 Other Licenses	Licenses	162,000	162,000	62,000 the three previous years due to increased program expenditures.
4519 Other	4519 Other Fines, Fortestures & Penallies	X OZ	7007	700 Based on EV 2012, and an extended increases in extendilatives on less available revenue sor hower interest earnings.
Total		322,462	322,462	, and the second
2168 A7 Inn	A7 I saft Greens Good Safety Committee Trust Fund	Trust Fund		
w	tion Fees	521 500	521,500	21.500 (Assessment Rate on Fresh Produce Carton - Assessment Rate \$,007 X 74,500,000 cartons projected (rate and carton estimates are subject to change annually).
4631 Treasu	4631 Treasurers Interest Income	1,000	1,000	L,000 [Based on FY 2024, and an expected increase in expenditures so less available revenue so lower interest earnings.
Total		522,500	522,500	
2374 Livesto	Livestock Operator Fire and Flood Assistance Fund	rance Fund	000 000	order and triffic of a state of the state of
Total	Total	400,000	280,000	2500 Sake on commany becoming that before as years are awaited and distincted.
Bott Decisionated First	Second Conse		Ì	
4231 State 2	4231 State & Local Government Grants - Op	304,656	304,656	ADEC Air Onally Interagency Agreement - 5167,814, U.A agreement to collect 1080 pesticide use data - 528,992, phyto sanitary certification fee revenue - 585,160, and SAL/FFS testing - 521,700,
4316 Inspection Fees	tion Fees	18,000	18,000	5 cents of each dollar collected for the Azizona Beef Council is allocated to the Department for administrative fees.
4339 Other	4339 Other Fees & Charges for Services	200,000	200,000	4% admin fee in accordance with the Cooperative Agreement with USDA for the Federal / State Inspection of Fresh Fruits and Vegetables
4415 Occup	4415 Occupational & Professional Licenses	5,000		5.000 Phylosamilary (etrification fee revenue. 5.000 Phylosamilary (etrification feet feet feet feet feet feet feet fee
4502 Indirec	4902 Indirect Cost Transfers In	1 031 364		Wented resulting from the Specialty Crop proce, then strong and post in submit in the special strong control of the special st
		- Andreadte	- Andrews	
9000 Indirec	Indirect Cost Fund	OOL JOS		2 - 2 - 17 2000 ( - 2) 20 2000 ( - 2) - 20 2000 ( - 2) 20 2000
4502 Indire	4902 Indirect Cost Transfers In	105,700		TO BE SEED ON 17 Z.U.V. Indirect COST Eveniue.
10191		total con-	1	

## Arizona Cotton Research and Protection Council (CRA) Fiscal Year 2025/2026 Budget Request

Arizona Cotton Research and Protection Council (ACRPC) Revenue - Fund 2013 - Budget Justification

# ACRPC REVENUE - NON-GENERAL REVENUES

independent yet administratively structured within the Arizona Department of Agriculture. On July 1, 2011, the Arizona Cotton Research The Arizona Cotton Research and Protection Council (ACRPC) was first established in 1984 by ARS 3-1081 et seg., as an agency and Protection Council was established as a stand-alone agency.

The Council was initiated to fund research on Arizona cotton without using General Fund money.

The Council is composed of nine active cotton producers appointed by the governor, each serving in three-year terms.

The Council's purposes (ARS 3-1083(B)) include:

- Those research programs that are related to cotton production or its protection, including cotton seed breeding or research programs to develop germplasm.
  - The execution of nuisance abatements related to cotton protection as provided for under ARS 3-204 and 3-205.
- Programs of aflatoxin control and cotton pest eradication.
- A program to refund collected fees to cotton producers to provide an incentive to abate cotton fields.
- Any other programs that the council deems to be appropriate for furthering the purposes of this article.

produced in this state on land above twenty-seven hundred feet in elevation and not to exceed five dollars per bale of cotton produced in this necessary on land above twenty-seven hundred feet in elevation, the council may raise the fee not to exceed three dollars per bale of cotton..." ARS 3-1086(A) provides funding for the Arizona Cotton Research and Protection Council of "...not to exceed one dollar per bale of cotton state on land twenty-seven hundred feet in elevation or below. If the council finds that a program to control cotton pests or diseases is The Cotton Research and Protection Council Fund, by statute, may earn interest on deposits.

The ACRPC's revenue explanations are presented below:

## Arizona Cotton Research and Protection Council (CRA) Fiscal Year 2025/2026 Budget Request

Arizona Cotton Research and Protection Council (ACRPC) Revenue - Fund 2013 - Budget Justification

# Charges for Services/Goods (Cotton Bale Assessment)

who meet plowing standards after harvesting crops. For farms above 2700 feet the fee is \$2.50 per bale. These funds support boll weevil For the 2023 crop year, the bale assessment fee for farms at or below 2700 feet is \$5.00 per bale with a \$1.00 per bale rebate for farmers monitoring, pink bollworm post-eradication activities and aflatoxin research/production.

FY 2025 and FY 2026 revenue estimates are based on 100,000 acres at a 2.3 yield:

Elevation at or below 2700 ft	11	-	II	↔
Elevation above 2700 ft	II	39,000 bales @ \$2.50/bale	II	

861,500

764,000 97,500

# Charges for Services/Goods (Aflatoxin-AF36)

Charges for AF36 product are \$8.00 per acre. The product is sold in Arizona, Texas, and Callifornia on cotton, corn, almond and pistachio crops. It also sold in limited quantities in Missouri, Mexico and Australia.

		i	€	
FY 2024 revenues are based on:	300,000 acres (a) \$8.00/acre	II	<del>^</del>	3,200,000
FY 2025 revenues are based on:	350,000 acres @ \$8.00/acre	Ħ	<del>∽</del>	3,816,000

### Investment Interest Income

Interest income estimated at 2.00% of average fund balance.

### Miscellaneous receipts

California pistachio growers contribute \$0.01/pound of AF36 product sales for the purpose of continuing research on efficacy of aflatoxin strain (AF36) and treatment methods.

## Arizona Cotton Research and Protection Council (CRA) Fiscal Year 2025/2026 Budget Request

Arizona Cotton Research and Protection Council (ACRPC) Revenue - Fund 2013 - Budget Justification

# Fund 2000 - Federal grant revenues

- The Pink Bollworm Pheromone Technology grant funds research in eradicating pink bollworm via pheromone technology transfer. The FY24 grant costs were reduced and extended into FY25 to extend the program. There is no guarantee of future funding.
- The Cotton Seed bug grant funds monitoring of cotton fields to detect the present of this new pest.

FY26	0	0
FY25	187,815	40,700
	USDA APHIS (Pheromone Tech)	USDA APHIS (Cotton seed Bug)

# Federal grant performance measures

USDA APHIS - Pink Bollworm Eradication Program Support and Technical Transfer - Funds development of new technology in control and eradication of pink bollworm (PBW).

To support improvements to and the efficacious use of sterile insect technique (SIT).

To provide significant benefits for the development of new technology to support the eradication of PBW and other uses of the PBW Rearing Facility.

USDA APHIS - Cotton Seed bug - Funds monitoring cotton fields for the cotton seed bug.

To provide support in trapping and monitoring cotton fields for the presence of this pest.

Agency: Arizona Department of Agriculture

Fund: AH1239 Agricultural Consulting and Training Fund

Revenues were previously received from proceeds from dog and horse racing and the sale of abandoned property, and used for on-site visits to establishments and for consultation, interpreting, and applying alternative methods of complying with statutes, rules, regulations, and standards relating to compliance.

Cash Flow Summary	FY 2024 Actuals	FY 2025 Estimate	FY 2026 Request
Beginning Balance	11.9	11.9	7.5
Revenue (from Revenue Schedule)	-	-	-
Total Available	11.9	11.9	7.5
Total Appropriated Disbursements	-	-	-
Total Non-Appropriated Disbursements	0.0	4.4	4.4
Balance Forward to Next Year	11.9	7.5	3.1

Explanation for Negative Ending Balance(s):

Arizona Department of Agriculture

### **Appropriated Expenditure**

Expenditure Categories	FY 2024 Actuals	FY 2025 Estimate	FY 2026 Request
Personal Services	-	-	-
Employee Related Expenditures	-	-	-
Professional & Outside Services	-	-	-
Travel In-State	-	-	-
Travel Out-Of-State	-	-	-
Food	-	-	-
Aid To Organizations & Individuals	-	-	-
Other Operating Expenditures	-	-	-
Equipment	-	-	-
Capital Outlay	-	-	-
Capital Equipment	-	-	-
Non-Capital Equipment	-	-	-
Debt Service	-	-	-
Cost Allocation & Indirect Costs	-	-	-
Transfers-Out	<u>-</u>	<u> </u>	<u> </u>
Appropriated Expenditure Sub-Total:			-
Non-Lapsing Authority from Prior Years	-	-	-
Administrative Adjustments	-	-	-
Capital Projects (Land, Bldgs, Improv)	-	-	-
Appropriated 27th Pay Roll	-	-	-
Legislative Fund Transfers	-	-	-
IT Project Transfers	-	-	-

Agency:	Arizona Department of Agriculture	
	•	

Fund:	AH1239	Agricultural Consulting and Training Fund			
Prop	oosed Fund Tr	ransfer	-	-	-
Resi	idual Equity T	ransfer	-	-	-
Tran	sfer Due to F	und Balance Cap	-	-	-
Prio	r Committed o	r Obligated Expenditures (no entry for AY)	-	-	-
Non-	-Appropriated	27th Pay Roll	-	-	-
Appropri	ated Expendi	ture Total:	-	-	-
Appropri	ated FTE		-	_	_

### **Non-Appropriated Expenditure**

Expenditure Categories	FY 2024 Actuals	FY 2025 Estimate	FY 2026 Request
Personal Services	-	-	-
Employee Related Expenditures	-	-	-
Professional & Outside Services	-	-	-
Travel In-State	-	-	-
Travel Out-Of-State	-	1.4	1.4
Food	-	-	-
Aid To Organizations & Individuals	-	-	-
Other Operating Expenditures	0.0	3.0	3.0
Equipment	-	-	-
Capital Outlay	-	-	-
Capital Equipment	-	-	-
Non-Capital Equipment	-	-	-
Debt Service	-	-	-
Cost Allocation & Indirect Costs	-	-	-
Transfers-Out	-		
Non-Appropriated Expenditure Sub-Total:	0.0	4.4	4.4
Non-Lapsing Authority from Prior Years	-	-	-
Administrative Adjustments	-	-	-
Capital Projects (Land, Bldgs, Improv)	-	-	-
Appropriated 27th Pay Roll	-	-	-
Legislative Fund Transfers	-	-	-
IT Project Transfers	-	-	-
Proposed Fund Transfer	-	-	-
Residual Equity Transfer	-	-	-
Transfer Due to Fund Balance Cap	-	-	-
Prior Committed or Obligated Expenditures (no entry for AY)	-	-	-

Agency:		Arizona Department of Agriculture			
Fund:	AH1239	Agricultural Consulting and Training Fund			
Non	-Appropriated	27th Pay Roll	-	-	-
Non-App	ropriated Exp	penditure Total:	0.0	4.4	4.4
Non-App	ropriated FTE		-	-	_

Agency: Arizona Department of Agriculture

Fund: AH2000 Federal Grants Fund

Revenues are received from the Federal Government in exchange for participation in Federal programs and policies. This includes USDA meat inspection regulation enforcement, hazardous plant pests eradication, increasing consumption of specialty crops, and studies of threatened and endangered species.

Cash Flow Summary	FY 2024 Actuals	FY 2025 Estimate	FY 2026 Request
Beginning Balance	88.2	137.4	17.1
Revenue (from Revenue Schedule)	5,520.2	7,691.3	7,795.0
Total Available	5,608.4	7,828.7	7,812.1
Total Appropriated Disbursements	-	-	-
Total Non-Appropriated Disbursements	5,471.0	7,811.6	7,811.6
Balance Forward to Next Year	137.4	17.1	0.5

Explanation for Negative Ending Balance(s):

Arizona Department of Agriculture

### Appropriated Expenditure

Expenditure Categories	FY 2024 Actuals	FY 2025 Estimate	FY 2026 Request
Personal Services	-	-	_
Employee Related Expenditures	-	-	-
Professional & Outside Services	-	-	-
Travel In-State	-	-	-
Travel Out-Of-State	-	-	-
Food	-	-	-
Aid To Organizations & Individuals	-	-	-
Other Operating Expenditures	-	-	-
Equipment	-	-	-
Capital Outlay	-	-	-
Capital Equipment	-	-	-
Non-Capital Equipment	-	-	-
Debt Service	-	-	-
Cost Allocation & Indirect Costs	-	-	-
Transfers-Out			
Appropriated Expenditure Sub-Total:		<u> </u>	-
Non-Lapsing Authority from Prior Years	-	-	-
Administrative Adjustments	-	-	-
Capital Projects (Land, Bldgs, Improv)	-	-	-
Appropriated 27th Pay Roll	-	-	-
Legislative Fund Transfers	-	-	-
IT Project Transfers	-	-	-

Agency: Arizona Department of Agricul	Iture
---------------------------------------	-------

Fund:	AH2000	Federal Grants Fund			
Prop	osed Fund Ti	ransfer	-	-	-
Resi	idual Equity T	ransfer	-	-	-
Transfer Due to Fund Balance Cap				-	
Prior Committed or Obligated Expenditures (no entry for AY)		or Obligated Expenditures (no entry for AY)	-	-	-
Non-	Non-Appropriated 27th Pay Roll				
Appropri	ated Expend	iture Total:	-	-	-
Appropri	ated FTE		-	-	_

### **Non-Appropriated Expenditure**

Expenditure Categories	FY 2024 Actuals	FY 2025 Estimate	FY 2026 Request
Personal Services	1,181.2	1,307.5	1,307.5
Employee Related Expenditures	500.8	664.8	664.8
Professional & Outside Services	520.0	640.7	640.7
Travel In-State	164.9	199.6	199.6
Travel Out-Of-State	16.6	30.9	30.9
Food	-	-	-
Aid To Organizations & Individuals	2,091.7	3,730.6	3,730.6
Other Operating Expenditures	221.4	389.3	389.3
Equipment	-	-	-
Capital Outlay	-	-	-
Capital Equipment	16.9	-	-
Non-Capital Equipment	6.8	-	-
Debt Service	-	-	-
Cost Allocation & Indirect Costs	-	-	-
Transfers-Out	750.8	848.2	848.2
Non-Appropriated Expenditure Sub-Total:	5,471.0	7,811.6	7,811.6
Non-Lapsing Authority from Prior Years	-	-	-
Administrative Adjustments	-	-	-
Capital Projects (Land, Bldgs, Improv)	-	-	-
Appropriated 27th Pay Roll	-	-	-
Legislative Fund Transfers	-	-	-
IT Project Transfers	-	-	-
Proposed Fund Transfer	-	-	-
Residual Equity Transfer	-	-	-
Transfer Due to Fund Balance Cap	-	-	-
Prior Committed or Obligated Expenditures (no entry for AY)	-	-	-

Agency:		Arizona Department of Agriculture			
Fund:	AH2000	Federal Grants Fund			
Non-	Appropriated	27th Pay Roll	-	-	-
Non-Appropriated Expenditure Total:		enditure Total:	5,471.0	7,811.6	7,811.6
Non-Appropriated FTE			19.5	19.5	19.5

Agency: Arizona Department of Agriculture

Fund: AH2012 Commercial Feed Fund

Revenues are received from inspection fees and fees on feed manufacturers and distributors and used for enforcing animal feed content and labeling laws.

Cash Flow Summary	FY 2024 Actuals	FY 2025 Estimate	FY 2026 Request
Beginning Balance	1,206.9	1,392.9	851.7
Revenue (from Revenue Schedule)	480.4	423.3	423.3
Total Available	1,687.3	1,816.2	1,275.0
Total Appropriated Disbursements	-	-	-
Total Non-Appropriated Disbursements	294.4	964.5	964.5
Balance Forward to Next Year	1,392.9	851.7	310.5

Explanation for Negative Ending Balance(s):

### **Appropriated Expenditure**

Expenditure Categories	FY 2024 Actuals	FY 2025 Estimate	FY 2026 Request
Personal Services	-	-	-
Employee Related Expenditures	-	-	-
Professional & Outside Services	-	-	-
Travel In-State	-	-	-
Travel Out-Of-State	-	-	-
Food	-	-	-
Aid To Organizations & Individuals	-	-	-
Other Operating Expenditures	-	-	-
Equipment	-	-	-
Capital Outlay	-	-	-
Capital Equipment	-	-	-
Non-Capital Equipment	-	-	-
Debt Service	-	-	-
Cost Allocation & Indirect Costs	-	-	-
Transfers-Out	<u>-</u>	<u> </u>	-
Appropriated Expenditure Sub-Total:	-		
Non-Lapsing Authority from Prior Years	-	-	-
Administrative Adjustments	-	-	-
Capital Projects (Land, Bldgs, Improv)	-	-	-
Appropriated 27th Pay Roll	-	-	-
Legislative Fund Transfers	-	-	-
IT Project Transfers	-	-	-

Arizona Department of Agriculture

Agency:	Arizona Department of Agriculture
Agency.	Anzona Department of Agriculture

Fund: AH2012 Commercial Feed Fund			
Proposed Fund Transfer	-	-	-
Residual Equity Transfer	-	-	-
Transfer Due to Fund Balance Cap	-	-	-
Prior Committed or Obligated Expenditures (no entry for AY)	-	-	-
Non-Appropriated 27th Pay Roll	-	-	-
Appropriated Expenditure Total:	-	-	-
Appropriated FTE	-	-	-

### **Non-Appropriated Expenditure**

Expenditure Categories	FY 2024 Actuals	FY 2025 Estimate	FY 2026 Request
Personal Services	153.9	260.2	260.2
Employee Related Expenditures	66.4	106.0	106.0
Professional & Outside Services	4.7	8.0	8.0
Travel In-State	6.5	9.5	9.5
Travel Out-Of-State	0.6	4.0	4.0
Food	-	-	-
Aid To Organizations & Individuals	-	25.0	25.0
Other Operating Expenditures	62.4	150.8	150.8
Equipment	-	-	-
Capital Outlay	-	-	-
Capital Equipment	-	400.5	400.5
Non-Capital Equipment	-	0.5	0.5
Debt Service	-	-	-
Cost Allocation & Indirect Costs	-	-	-
Transfers-Out		-	
Non-Appropriated Expenditure Sub-Total:	294.4	964.5	964.5
Non-Lapsing Authority from Prior Years	-	-	-
Administrative Adjustments	-	-	-
Capital Projects (Land, Bldgs, Improv)	-	-	-
Appropriated 27th Pay Roll	-	-	-
Legislative Fund Transfers	-	-	-
IT Project Transfers	-	-	-
Proposed Fund Transfer	-	-	-
Residual Equity Transfer	-	-	-
Transfer Due to Fund Balance Cap	-	-	-
Prior Committed or Obligated Expenditures (no entry for AY)	-	-	-

Agency:		Arizona Department of Agriculture			
Fund:	AH2012	Commercial Feed Fund			
Non-	Appropriated	27th Pay Roll	-	-	-
Non-Appr	opriated Exp	enditure Total:	294.4	964.5	964.5
Non-Appr	opriated FTE	:	5.3	5.3	5.3

Agency: Arizona Department of Agriculture

Fund: AH2022 State Egg Inspection Fund

Revenues are received from inspection fees of not more than three mills per dozen on shell eggs and three mills per pound on eggs sold for human consumption within this state and used for regulating egg production facilities and egg product handling to protect public health and to ensure product quality.

Cash Flow Summary	FY 2024 Actuals	FY 2025 Estimate	FY 2026 Request
Beginning Balance	1,274.5	1,495.5	1,311.2
Revenue (from Revenue Schedule)	2,052.8	1,976.0	1,976.0
Total Available	3,327.3	3,471.5	3,287.2
Total Appropriated Disbursements	-	-	-
Total Non-Appropriated Disbursements	1,831.8	2,160.3	2,160.3
Balance Forward to Next Year	1,495.5	1,311.2	1,126.9

Explanation for Negative Ending Balance(s):

Arizona Department of Agriculture

### Appropriated Expenditure

Expenditure Categories	FY 2024 Actuals	FY 2025 Estimate	FY 2026 Request
Personal Services	-	-	-
Employee Related Expenditures	-	-	-
Professional & Outside Services	-	-	-
Travel In-State	-	-	-
Travel Out-Of-State	-	-	-
Food	-	-	-
Aid To Organizations & Individuals	-	-	-
Other Operating Expenditures	-	-	-
Equipment	-	-	-
Capital Outlay	-	-	-
Capital Equipment	-	-	-
Non-Capital Equipment	-	-	-
Debt Service	-	-	-
Cost Allocation & Indirect Costs	-	-	-
Transfers-Out			
Appropriated Expenditure Sub-Total:		-	
Non-Lapsing Authority from Prior Years	-	-	-
Administrative Adjustments	-	-	-
Capital Projects (Land, Bldgs, Improv)	-	-	-
Appropriated 27th Pay Roll	-	-	-
Legislative Fund Transfers	-	-	-
IT Project Transfers	-	-	-

Agency:	Arizona Department of Agriculture
Agency.	Anzona Department of Agriculture

Fund:	AH2022	State Egg Inspection Fund			
Prop	osed Fund T	ransfer	-	-	-
Resi	idual Equity T	ransfer	-	-	-
Tran	sfer Due to F	und Balance Cap	-	-	-
Prior	r Committed o	or Obligated Expenditures (no entry for AY)	-	-	-
Non-	-Appropriated	27th Pay Roll	-	-	-
Appropri	ated Expend	iture Total:	-	-	-
Appropri	ated FTE		_	_	_

### **Non-Appropriated Expenditure**

Expenditure Categories	FY 2024 Actuals	FY 2025 Estimate	FY 2026 Request
Personal Services	1,161.8	1,280.0	1,280.0
Employee Related Expenditures	443.5	502.0	502.0
Professional & Outside Services	0.1	150.0	150.0
Travel In-State	116.6	120.0	120.0
Travel Out-Of-State	11.0	12.0	12.0
Food	-	-	-
Aid To Organizations & Individuals	-	-	-
Other Operating Expenditures	87.5	76.3	76.3
Equipment	-	-	-
Capital Outlay	-	-	-
Capital Equipment	-	-	-
Non-Capital Equipment	11.4	20.0	20.0
Debt Service	-	-	-
Cost Allocation & Indirect Costs	-	-	-
Transfers-Out	-	-	
Non-Appropriated Expenditure Sub-Total:	1,831.8	2,160.3	2,160.3
Non-Lapsing Authority from Prior Years	-	-	-
Administrative Adjustments	-	-	-
Capital Projects (Land, Bldgs, Improv)	-	-	-
Appropriated 27th Pay Roll	-	-	-
Legislative Fund Transfers	-	-	-
IT Project Transfers	-	-	-
Proposed Fund Transfer	-	-	-
Residual Equity Transfer	-	-	-
Transfer Due to Fund Balance Cap	-	-	-
Prior Committed or Obligated Expenditures (no entry for AY)	-	-	-

Agency:		Arizona Department of Agriculture			
Fund:	AH2022	State Egg Inspection Fund			
Non-	Appropriated	27th Pay Roll	-	-	-
Non-Appr	opriated Exp	enditure Total:	1,831.8	2,160.3	2,160.3
Non-Appr	opriated FTE	<u> </u>	23.0	23.0	23.0

Agency: Arizona Department of Agriculture

Fund: AH2050 Pest Management Trust Fund

Revenues are received from licensing fees and Termite Action Report Form fees and used for licensing and regulating professional pest control companies.

Cash Flow Summary	FY 2024 Actuals	FY 2025 Estimate	FY 2026 Request
Beginning Balance	2,138.5	2,183.8	2,017.8
Revenue (from Revenue Schedule)	1,334.3	1,334.0	1,334.0
Total Available	3,472.9	3,517.8	3,351.8
Total Appropriated Disbursements	-	-	-
Total Non-Appropriated Disbursements	1,289.1	1,500.0	1,500.0
Balance Forward to Next Year	2,183.8	2,017.8	1,851.8

Explanation for Negative Ending Balance(s): Arizona Department of Agriculture

### **Appropriated Expenditure**

Expenditure Categories	FY 2024 Actuals	FY 2025 Estimate	FY 2026 Request
Personal Services	-	-	-
Employee Related Expenditures	-	-	-
Professional & Outside Services	-	<del>-</del>	-
Travel In-State	-	<del>-</del>	-
Travel Out-Of-State	-	-	-
Food	-	-	-
Aid To Organizations & Individuals	-	-	-
Other Operating Expenditures	-	-	-
Equipment	-	-	-
Capital Outlay	-	-	-
Capital Equipment	-	-	-
Non-Capital Equipment	-	-	-
Debt Service	-	-	-
Cost Allocation & Indirect Costs	-	-	-
Transfers-Out	-	-	-
Appropriated Expenditure Sub-Total:	-	-	-
Non-Lapsing Authority from Prior Years	-	-	-
Administrative Adjustments	-	-	-
Capital Projects (Land, Bldgs, Improv)	-	-	-
Appropriated 27th Pay Roll	-	-	-
Legislative Fund Transfers	-	-	-
IT Project Transfers	-	-	-

Agency:	Arizona Department of Agricultur
Agency.	Anzona Department of Agriculta

Fund:	AH2050 Pest Management Trust Fund			
Prop	posed Fund Transfer	-	-	-
Resi	idual Equity Transfer	-	-	-
Tran	nsfer Due to Fund Balance Cap	-	-	-
Prior	r Committed or Obligated Expenditures (no entry for AY)	-	-	-
Non-	-Appropriated 27th Pay Roll	-	-	-
Appropri	ated Expenditure Total:	-	-	-
Appropri	ated FTE	-	_	_

### **Non-Appropriated Expenditure**

Expenditure Categories	FY 2024 Actuals	FY 2025 Estimate	FY 2026 Request
Personal Services	813.1	950.0	950.0
Employee Related Expenditures	334.8	360.0	360.0
Professional & Outside Services	-	40.0	40.0
Travel In-State	33.0	40.0	40.0
Travel Out-Of-State	2.7	3.0	3.0
Food	-	-	-
Aid To Organizations & Individuals	-	-	-
Other Operating Expenditures	95.3	97.0	97.0
Equipment	-	-	-
Capital Outlay	-	-	-
Capital Equipment	-	-	-
Non-Capital Equipment	10.3	10.0	10.0
Debt Service	-	-	-
Cost Allocation & Indirect Costs	-	-	-
Transfers-Out	-	-	_
Non-Appropriated Expenditure Sub-Total:	1,289.1	1,500.0	1,500.0
Non-Lapsing Authority from Prior Years	-	-	-
Administrative Adjustments	-	-	-
Capital Projects (Land, Bldgs, Improv)	-	-	-
Appropriated 27th Pay Roll	-	-	-
Legislative Fund Transfers	-	-	-
IT Project Transfers	-	-	-
Proposed Fund Transfer	-	-	-
Residual Equity Transfer	-	-	-
Transfer Due to Fund Balance Cap	-	-	-
Prior Committed or Obligated Expenditures (no entry for AY)	-	-	-

Agency:		Arizona Department of Agriculture			
Fund:	AH2050	Pest Management Trust Fund			
Non-	Appropriated	27th Pay Roll	-	-	-
Non-Appr	opriated Exp	enditure Total:	1,289.1	1,500.0	1,500.0
Non-Appr	opriated FTE	:	19.5	19.5	19.5

Agency: Arizona Department of Agriculture

Fund: AH2051 Pesticide Fund

Revenues are received from registration fees on pesticides that are distributed in the state and are used to regulate pesticide handlers and to enforce pesticide labeling and use laws.

Cash Flow Summary	FY 2024 Actuals	FY 2025 Estimate	FY 2026 Request
Beginning Balance	1,510.5	1,505.7	843.9
Revenue (from Revenue Schedule)	390.2	372.3	372.3
Total Available	1,900.7	1,878.0	1,216.2
Total Appropriated Disbursements	-	-	-
Total Non-Appropriated Disbursements	395.0	1,034.1	1,034.1
Balance Forward to Next Year	1,505.7	843.9	182.1

Explanation for Negative Ending Balance(s):

Arizona Department of Agriculture

Expenditure Categories	FY 2024 Actuals	FY 2025 Estimate	FY 2026 Request
Personal Services	-	-	-
Employee Related Expenditures	-	-	-
Professional & Outside Services	-	-	-
Travel In-State	-	-	-
Travel Out-Of-State	-	-	-
Food	-	-	-
Aid To Organizations & Individuals	-	-	-
Other Operating Expenditures	-	-	-
Equipment	-	-	-
Capital Outlay	-	-	-
Capital Equipment	-	-	-
Non-Capital Equipment	-	-	-
Debt Service	-	-	-
Cost Allocation & Indirect Costs	-	-	-
Transfers-Out	-	-	-
Appropriated Expenditure Sub-Total:	-	-	-
Non-Lapsing Authority from Prior Years	-	-	-
Administrative Adjustments	-	-	-
Capital Projects (Land, Bldgs, Improv)	-	-	-
Appropriated 27th Pay Roll	-	-	-
Legislative Fund Transfers	-	-	-
IT Project Transfers	-	-	-

Agency:	Arizona Department of Agriculture
, igonoj.	/ li zona Bopartinont oi / ignoaitare

Fund:	AH2051	Pesticide Fund			
Prop	oosed Fund T	ransfer	-	-	-
Res	idual Equity T	ransfer	-	-	-
Trar	nsfer Due to F	und Balance Cap	-	-	-
Prio	r Committed o	or Obligated Expenditures (no entry for AY)	-	-	-
Non	-Appropriated	27th Pay Roll	-	-	-
Appropri	ated Expend	iture Total:	-	-	-
Appropri	ated FTE		-	-	-

Expenditure Categories	FY 2024 Actuals	FY 2025 Estimate	FY 2026 Request
Personal Services	166.5	234.5	234.5
Employee Related Expenditures	65.6	102.0	102.0
Professional & Outside Services	70.8	140.0	140.0
Travel In-State	4.5	10.1	10.1
Travel Out-Of-State	10.6	-	-
Food	-	-	-
Aid To Organizations & Individuals	-	-	-
Other Operating Expenditures	54.5	71.5	71.5
Equipment	-	-	-
Capital Outlay	-	-	-
Capital Equipment	22.4	475.5	475.5
Non-Capital Equipment	-	0.5	0.5
Debt Service	-	-	-
Cost Allocation & Indirect Costs	-	-	-
Transfers-Out			
Non-Appropriated Expenditure Sub-Total:	395.0	1,034.1	1,034.1
Non-Lapsing Authority from Prior Years	-	-	-
Administrative Adjustments	-	-	-
Capital Projects (Land, Bldgs, Improv)	-	-	-
Appropriated 27th Pay Roll	-	-	-
Legislative Fund Transfers	-	-	-
IT Project Transfers	-	-	-
Proposed Fund Transfer	-	-	-
Residual Equity Transfer	-	-	-
Transfer Due to Fund Balance Cap	-	-	-
Prior Committed or Obligated Expenditures (no entry for AY)	-	-	-

Agency:		Arizona Department of Agriculture			
Fund:	AH2051	Pesticide Fund			
Non-	Appropriated	27th Pay Roll	-	-	-
Non-Appro	opriated Exp	enditure Total:	395.0	1,034.1	1,034.1
Non-Appro	opriated FTE		5.2	5.2	5.2

Agency: Arizona Department of Agriculture

Fund: AH2054 Dangerous Plants, Pests and Diseases Fund

Revenues are received from inspection fees and reimbursement grants and used for controlling, suppressing, and/or eradicating noxious weeds and plant pests and diseases.

Cash Flow Summary	FY 2024 Actuals	FY 2025 Estimate	FY 2026 Request
Beginning Balance	256.1	305.2	293.4
Revenue (from Revenue Schedule)	105.7	102.4	102.4
Total Available	361.8	407.6	395.8
Total Appropriated Disbursements	-	-	-
Total Non-Appropriated Disbursements	56.6	114.2	114.2
Balance Forward to Next Year	305.2	293.4	281.6

Explanation for Negative Ending Balance(s):

Arizona Department of Agriculture

Expenditure Categories	FY 2024 Actuals	FY 2025 Estimate	FY 2026 Request
Personal Services	-	-	-
Employee Related Expenditures	-	-	-
Professional & Outside Services	-	-	-
Travel In-State	-	-	-
Travel Out-Of-State	-	-	-
Food	-	-	-
Aid To Organizations & Individuals	-	-	-
Other Operating Expenditures	-	-	-
Equipment	-	-	-
Capital Outlay	-	-	-
Capital Equipment	-	-	-
Non-Capital Equipment	-	-	-
Debt Service	-	-	-
Cost Allocation & Indirect Costs	-	-	-
Transfers-Out	<u>-</u>	-	
Appropriated Expenditure Sub-Total:	<u> </u>		-
Non-Lapsing Authority from Prior Years	-	-	-
Administrative Adjustments	-	-	-
Capital Projects (Land, Bldgs, Improv)	-	-	-
Appropriated 27th Pay Roll	-	-	-
Legislative Fund Transfers	-	-	-
IT Project Transfers	-	-	-

Agency:	Arizona Department of Agriculture
Agency.	Anzona Department of Agriculture

Fund:	AH2054	Dangerous Plants, Pests and Diseases Fund			
Prop	osed Fund Ti	ransfer	-	-	-
Resi	dual Equity T	ransfer	-	-	-
Tran	sfer Due to F	und Balance Cap	-	-	-
Prior	Committed c	or Obligated Expenditures (no entry for AY)	-	-	-
Non-	Appropriated	27th Pay Roll	-	-	-
Appropria	ated Expend	iture Total:	-	-	-
Appropria	ated FTE		-	_	_

Expenditure Categories	FY 2024 Actuals	FY 2025 Estimate	FY 2026 Request
Personal Services	16.3	30.0	30.0
Employee Related Expenditures	6.5	15.0	15.0
Professional & Outside Services	17.7	21.0	21.0
Travel In-State	3.1	25.2	25.2
Travel Out-Of-State	-	2.0	2.0
Food	-	-	-
Aid To Organizations & Individuals	-	-	-
Other Operating Expenditures	10.7	20.0	20.0
Equipment	-	-	-
Capital Outlay	-	-	-
Capital Equipment	-	0.5	0.5
Non-Capital Equipment	2.4	0.5	0.5
Debt Service	-	-	-
Cost Allocation & Indirect Costs	-	-	-
Transfers-Out			
Non-Appropriated Expenditure Sub-Total:	56.6	114.2	114.2
Non-Lapsing Authority from Prior Years	-	-	-
Administrative Adjustments	-	-	-
Capital Projects (Land, Bldgs, Improv)	-	-	-
Appropriated 27th Pay Roll	-	-	-
Legislative Fund Transfers	-	-	-
IT Project Transfers	-	-	-
Proposed Fund Transfer	-	-	-
Residual Equity Transfer	-	-	-
Transfer Due to Fund Balance Cap	-	-	-
Prior Committed or Obligated Expenditures (no entry for AY)	-	-	-

Agency: Arizona Department of Agriculture					
Fund:	AH2054	Dangerous Plants, Pests and Diseases Fund			
Non	-Appropriated	27th Pay Roll	-	-	-
Non-App	ropriated Exp	penditure Total:	56.6	114.2	114.2
Non-App	ropriated FTE	Ē.	-	-	-

Agency: Arizona Department of Agriculture

Fund: AH2064 Seed Law Fund

Revenues are received from license fees on seed dealers and labelers and used for enforcing seed sale and labeling laws.

Cash Flow Summary	FY 2024 Actuals	FY 2025 Estimate	FY 2026 Request
Beginning Balance	344.3	361.6	339.0
Revenue (from Revenue Schedule)	96.7	104.9	104.9
Total Available	441.0	466.5	443.9
Total Appropriated Disbursements	-	-	-
Total Non-Appropriated Disbursements	79.4	127.5	127.5
Balance Forward to Next Year	361.6	339.0	316.4

Explanation for Negative Ending Balance(s):

Arizona Department of Agriculture

Expenditure Categories	FY 2024 Actuals	FY 2025 Estimate	FY 2026 Request
Personal Services	-	-	-
Employee Related Expenditures	-	-	-
Professional & Outside Services	-	-	-
Travel In-State	-	-	-
Travel Out-Of-State	-	-	-
Food	-	-	-
Aid To Organizations & Individuals	-	-	-
Other Operating Expenditures	-	-	-
Equipment	-	-	-
Capital Outlay	-	-	-
Capital Equipment	-	-	-
Non-Capital Equipment	-	-	-
Debt Service	-	-	-
Cost Allocation & Indirect Costs	-	-	-
Transfers-Out	<u>-</u>	<u> </u>	-
Appropriated Expenditure Sub-Total:	<u> </u>		-
Non-Lapsing Authority from Prior Years	-	-	-
Administrative Adjustments	-	-	-
Capital Projects (Land, Bldgs, Improv)	-	-	-
Appropriated 27th Pay Roll	-	-	-
Legislative Fund Transfers	-	-	-
IT Project Transfers	-	-	-
Proposed Fund Transfer	-	-	-

Agency:	Arizona Department of Agriculture
---------	-----------------------------------

Fund:	AH2064	Seed Law Fund			
Resi	idual Equity T	ransfer	-	-	-
Tran	sfer Due to F	und Balance Cap	-	-	-
Prio	r Committed o	or Obligated Expenditures (no entry for AY)	-	-	-
Non	-Appropriated	27th Pay Roll	-	-	-
Appropri	ated Expend	iture Total:	-	-	-
Appropri	ated FTE		-	-	_

Expenditure Categories	FY 2024 Actuals	FY 2025 Estimate	FY 2026 Request
Personal Services	37.5	67.0	67.0
Employee Related Expenditures	17.6	34.0	34.0
Professional & Outside Services	-	-	-
Travel In-State	-	1.0	1.0
Travel Out-Of-State	-	-	-
Food	-	-	-
Aid To Organizations & Individuals	-	-	-
Other Operating Expenditures	24.4	15.3	15.3
Equipment	-	-	-
Capital Outlay	-	-	-
Capital Equipment	-	10.1	10.1
Non-Capital Equipment	-	0.1	0.1
Debt Service	-	-	-
Cost Allocation & Indirect Costs	-	-	-
Transfers-Out		-	-
Non-Appropriated Expenditure Sub-Total:	79.4	127.5	127.5
Non-Lapsing Authority from Prior Years	-	-	-
Administrative Adjustments	-	-	-
Capital Projects (Land, Bldgs, Improv)	-	-	-
Appropriated 27th Pay Roll	-	-	-
Legislative Fund Transfers	-	-	-
IT Project Transfers	-	-	-
Proposed Fund Transfer	-	-	-
Residual Equity Transfer	-	-	-
Transfer Due to Fund Balance Cap	-	-	-
Prior Committed or Obligated Expenditures (no entry for AY)	-	-	-
Non-Appropriated 27th Pay Roll	-	-	-

Agency:		Arizona Department of Agriculture			
Fund:	AH2064	Seed Law Fund			
Non-Appr	ropriated Exp	penditure Total:	79.4	127.5	127.5
Non-Appr	ropriated FTE	<u> </u>	0.9	0.9	0.9

Agency: Arizona Department of Agriculture

Fund: AH2065 Livestock Custody Fund

Revenues are received from reimbursements to the Department of Agriculture for expenses incurred in the handling, feeding, care, and auctioning of livestock that are stray or seized and used for costs associated with the seizure of livestock when ownership is questionable.

Cash Flow Summary	FY 2024 Actuals	FY 2025 Estimate	FY 2026 Request
Beginning Balance	178.8	270.8	328.3
Revenue (from Revenue Schedule)	97.4	97.5	97.5
Total Available	276.2	368.3	425.8
Total Appropriated Disbursements	-	-	-
Total Non-Appropriated Disbursements	5.4	40.0	40.0
Balance Forward to Next Year	270.8	328.3	385.8

Explanation for Negative Ending Balance(s):

Arizona Department of Agriculture

Expenditure Categories	FY 2024 Actuals	FY 2025 Estimate	FY 2026 Request
Personal Services	-	-	-
Employee Related Expenditures	-	-	-
Professional & Outside Services	-	-	-
Travel In-State	-	-	-
Travel Out-Of-State	-	-	-
Food	-	-	-
Aid To Organizations & Individuals	-	-	-
Other Operating Expenditures	-	-	-
Equipment	-	-	-
Capital Outlay	-	-	-
Capital Equipment	-	-	-
Non-Capital Equipment	-	-	-
Debt Service	-	-	-
Cost Allocation & Indirect Costs	-	-	-
Transfers-Out	<u> </u>		
Appropriated Expenditure Sub-Total:			
Non-Lapsing Authority from Prior Years	-	-	-
Administrative Adjustments	-	-	-
Capital Projects (Land, Bldgs, Improv)	-	-	-
Appropriated 27th Pay Roll	-	-	-
Legislative Fund Transfers	-	-	-
IT Project Transfers	-	-	-

Agency:	Arizona Department of Agriculture

Fund:	AH2065	Livestock Custody Fund			
Prop	oosed Fund T	ransfer	-	-	-
Residual Equity Transfer					-
Tran	nsfer Due to F	und Balance Cap	-	-	-
Prio	r Committed o	or Obligated Expenditures (no entry for AY)	-	-	-
Non-Appropriated 27th Pay Roll				-	-
Appropri	ated Expend	iture Total:	-	-	-
Appropri	ated FTE		-	-	-

Expenditure Categories	FY 2024 Actuals	FY 2025 Estimate	FY 2026 Request
Personal Services	-	-	-
Employee Related Expenditures	-	-	-
Professional & Outside Services	4.3	30.0	30.0
Travel In-State	-	-	-
Travel Out-Of-State	-	-	-
Food	-	-	-
Aid To Organizations & Individuals	-	-	-
Other Operating Expenditures	1.1	10.0	10.0
Equipment	-	-	-
Capital Outlay	-	-	-
Capital Equipment	-	-	-
Non-Capital Equipment	-	-	-
Debt Service	-	-	-
Cost Allocation & Indirect Costs	-	-	-
Transfers-Out			
Non-Appropriated Expenditure Sub-Total:	5.4	40.0	40.0
Non-Lapsing Authority from Prior Years	-	-	-
Administrative Adjustments	-	-	-
Capital Projects (Land, Bldgs, Improv)	-	-	-
Appropriated 27th Pay Roll	-	-	-
Legislative Fund Transfers	-	-	-
IT Project Transfers	-	-	-
Proposed Fund Transfer	-	-	-
Residual Equity Transfer	-	-	-
Transfer Due to Fund Balance Cap	-	-	-
Prior Committed or Obligated Expenditures (no entry for AY)	-	-	-

Agency:		Arizona Department of Agriculture			
Fund:	AH2065	Livestock Custody Fund			
Non	-Appropriated	27th Pay Roll	-	-	-
Non-App	ropriated Exp	enditure Total:	5.4	40.0	40.0
Non-Appropriated FTE		-	-	-	

Agency: Arizona Department of Agriculture

Fund: AH2081 Fertilizer Materials Fund

Revenues are received from license fees on commercial fertilizer manufacturers and inspection fees on fertilizers distributed in the state and used for enforcing laws related to fertilizer products.

Cash Flow Summary	FY 2024 Actuals	FY 2025 Estimate	FY 2026 Request
Beginning Balance	868.6	905.1	554.2
Revenue (from Revenue Schedule)	406.9	429.2	429.2
Total Available	1,275.5	1,334.3	983.4
Total Appropriated Disbursements	-	-	-
Total Non-Appropriated Disbursements	370.3	780.1	780.1
Balance Forward to Next Year	905.1	554.2	203.3

Explanation for Negative Ending Balance(s):

Arizona Department of Agriculture

Expenditure Categories	FY 2024 Actuals	FY 2025 Estimate	FY 2026 Request
Personal Services		-	
Employee Related Expenditures	-	-	-
Professional & Outside Services	-	-	-
Travel In-State	-	-	-
Travel Out-Of-State	-	-	-
Food	-	-	-
Aid To Organizations & Individuals	-	-	-
Other Operating Expenditures	-	-	-
Equipment	-	-	-
Capital Outlay	-	-	-
Capital Equipment	-	-	-
Non-Capital Equipment	-	-	-
Debt Service	-	-	-
Cost Allocation & Indirect Costs	-	-	-
Transfers-Out	<u>-</u>	<u>-</u>	<u>-</u>
Appropriated Expenditure Sub-Total:		_	
Non-Lapsing Authority from Prior Years	-	-	-
Administrative Adjustments	-	-	-
Capital Projects (Land, Bldgs, Improv)	-	-	-
Appropriated 27th Pay Roll	-	-	-
Legislative Fund Transfers	-	-	-
IT Project Transfers	-	-	-

Agency: Arizona Department of Agricul	Iture
---------------------------------------	-------

Fund:	AH2081	Fertilizer Materials Fund			
Prop	osed Fund Ti	ransfer	-	-	-
Resi	idual Equity T	ransfer	-	-	-
Tran	sfer Due to F	und Balance Cap	-	-	-
Prio	r Committed o	or Obligated Expenditures (no entry for AY)	-	-	-
Non	-Appropriated	27th Pay Roll	-	-	-
Appropri	ated Expend	iture Total:	-	-	-
Appropri	ated FTE		-	-	_

Expenditure Categories	FY 2024 Actuals	FY 2025 Estimate	FY 2026 Request
Personal Services	220.8	334.0	334.0
Employee Related Expenditures	92.5	139.5	139.5
Professional & Outside Services	-	-	-
Travel In-State	5.5	8.0	8.0
Travel Out-Of-State	-	1.1	1.1
Food	-	-	-
Aid To Organizations & Individuals	-	-	-
Other Operating Expenditures	51.6	96.5	96.5
Equipment	-	-	-
Capital Outlay	-	-	-
Capital Equipment	-	200.5	200.5
Non-Capital Equipment	-	0.5	0.5
Debt Service	-	-	-
Cost Allocation & Indirect Costs	-	-	-
Transfers-Out			
Non-Appropriated Expenditure Sub-Total:	370.3	780.1	780.1
Non-Lapsing Authority from Prior Years	-	-	-
Administrative Adjustments	-	-	-
Capital Projects (Land, Bldgs, Improv)	-	-	-
Appropriated 27th Pay Roll	-	-	-
Legislative Fund Transfers	-	-	-
IT Project Transfers	-	-	-
Proposed Fund Transfer	-	-	-
Residual Equity Transfer	-	-	-
Transfer Due to Fund Balance Cap	-	-	-
Prior Committed or Obligated Expenditures (no entry for AY)	-	-	-

Agency:		Arizona Department of Agriculture			
Fund:	AH2081	Fertilizer Materials Fund			
Non-	Appropriated	27th Pay Roll	-	-	-
Non-Appr	opriated Exp	enditure Total:	370.3	780.1	780.1
Non-Appropriated FTE			5.8	5.8	5.8

Agency: Arizona Department of Agriculture

Fund: AH2083 Beef Council Fund

Revenues are received from an amount not to exceed one dollar per head on cattle that is collected from producers when brand inspections are done and used for promotion of beef and beef products and development of new markets through such promotion.

Cash Flow Summary	FY 2024 Actuals	FY 2025 Estimate	FY 2026 Request
Beginning Balance	132.0	68.4	34.2
Revenue (from Revenue Schedule)	346.7	315.8	315.8
Total Available	478.7	384.2	350.0
Total Appropriated Disbursements	-	-	-
Total Non-Appropriated Disbursements	410.3	350.0	350.0
Balance Forward to Next Year	68.4	34.2	0.0

Explanation for Negative Ending Balance(s): Arizona Department of Agriculture

Expenditure Categories	FY 2024 Actuals	FY 2025 Estimate	FY 2026 Request
Personal Services	-	-	-
Employee Related Expenditures	-	-	-
Professional & Outside Services	-	-	-
Travel In-State	-	-	-
Travel Out-Of-State	-	-	-
Food	-	-	-
Aid To Organizations & Individuals	-	-	-
Other Operating Expenditures	-	-	-
Equipment	-	-	-
Capital Outlay	-	-	-
Capital Equipment	-	-	-
Non-Capital Equipment	-	-	-
Debt Service	-	-	-
Cost Allocation & Indirect Costs	-	-	-
Transfers-Out	-	-	-
Appropriated Expenditure Sub-Total:	-	-	-
Non-Lapsing Authority from Prior Years	-	-	-
Administrative Adjustments	-	-	-
Capital Projects (Land, Bldgs, Improv)	-	-	-
Appropriated 27th Pay Roll	-	-	-
Legislative Fund Transfers	-	-	-
IT Project Transfers	-	-	-

Agency:	Arizona Department of Agriculture
---------	-----------------------------------

Fund:	AH2083	Beef Council Fund			
Prop	oosed Fund T	ransfer	-	-	-
Res	idual Equity T	ransfer	-	-	-
Trar	nsfer Due to F	und Balance Cap	-	-	-
Prio	r Committed o	or Obligated Expenditures (no entry for AY)	-	-	-
Non-Appropriated 27th Pay Roll			-	-	-
Appropri	ated Expend	iture Total:	-	-	-
Appropri	ated FTE		-	_	-

Expenditure Categories	FY 2024 Actuals	FY 2025 Estimate	FY 2026 Request
Personal Services	-	-	-
Employee Related Expenditures	-	-	-
Professional & Outside Services	-	-	-
Travel In-State	-	-	-
Travel Out-Of-State	-	-	-
Food	-	-	-
Aid To Organizations & Individuals	-	-	-
Other Operating Expenditures	410.3	350.0	350.0
Equipment	-	-	-
Capital Outlay	-	-	-
Capital Equipment	-	-	-
Non-Capital Equipment	-	-	-
Debt Service	-	-	-
Cost Allocation & Indirect Costs	-	-	-
Transfers-Out			
Non-Appropriated Expenditure Sub-Total:	410.3	350.0	350.0
Non-Lapsing Authority from Prior Years	-	-	-
Administrative Adjustments	-	-	-
Capital Projects (Land, Bldgs, Improv)	-	-	-
Appropriated 27th Pay Roll	-	-	-
Legislative Fund Transfers	-	-	-
IT Project Transfers	-	-	-
Proposed Fund Transfer	-	-	-
Residual Equity Transfer	-	-	-
Transfer Due to Fund Balance Cap	-	-	-
Prior Committed or Obligated Expenditures (no entry for AY)	-	-	-

Agency:		Arizona Department of Agriculture			
Fund:	AH2083	Beef Council Fund			
Non	-Appropriated	27th Pay Roll	-	-	-
Non-App	ropriated Exp	penditure Total:	410.3	350.0	350.0
Non-App	ropriated FTE	Ē	-	-	-

Agency: Arizona Department of Agriculture

Fund: AH2113 Arizona Federal-State Inspection Fund

Revenues are received from fees for shipping point and terminal market inspections of fresh fruit, vegetables, and other products at the Nogales port of entry pursuant to a cooperative agreement with the United States Department of Agriculture, and used for work conducted under, and related expenses prescribed by, the cooperative agreement.

Cash Flow Summary	FY 2024 Actuals	FY 2025 Estimate	FY 2026 Request
Beginning Balance	16,726.3	20,914.7	18,187.6
Revenue (from Revenue Schedule)	13,429.6	11,850.5	11,850.5
Total Available	30,155.9	32,765.2	30,038.1
Total Appropriated Disbursements	-	-	-
Total Non-Appropriated Disbursements	9,241.2	14,577.6	14,577.6
Balance Forward to Next Year	20,914.7	18,187.6	15,460.5

Explanation for Negative Ending Balance(s):

Arizona Department of Agriculture

Expenditure Categories	FY 2024 Actuals	FY 2025 Estimate	FY 2026 Request
Personal Services	-	-	_
Employee Related Expenditures	-	-	-
Professional & Outside Services	-	-	-
Travel In-State	-	-	-
Travel Out-Of-State	-	-	-
Food	-	-	-
Aid To Organizations & Individuals	-	-	-
Other Operating Expenditures	-	-	-
Equipment	-	-	-
Capital Outlay	-	-	-
Capital Equipment	-	-	-
Non-Capital Equipment	-	-	-
Debt Service	-	-	-
Cost Allocation & Indirect Costs	-	-	-
Transfers-Out			
Appropriated Expenditure Sub-Total:		<u> </u>	-
Non-Lapsing Authority from Prior Years	-	-	-
Administrative Adjustments	-	-	-
Capital Projects (Land, Bldgs, Improv)	-	-	-
Appropriated 27th Pay Roll	-	-	-
Legislative Fund Transfers	-	-	-
IT Project Transfers	-	-	-

Agency:	Arizona Department of Agricultur
Agency.	Anzona Department of Agriculta

Fund: AH2113 Arizona Federal-State Inspection Fund			
Proposed Fund Transfer	-	-	-
Residual Equity Transfer	-	-	-
Transfer Due to Fund Balance Cap	-	-	-
Prior Committed or Obligated Expenditures (no entry for AY)	-	-	-
Non-Appropriated 27th Pay Roll	-	-	-
Appropriated Expenditure Total:	-	-	-
Appropriated FTE	-	-	_

Expenditure Categories	FY 2024 Actuals	FY 2025 Estimate	FY 2026 Request
Personal Services	4,757.2	4,281.7	4,281.7
Employee Related Expenditures	1,521.5	1,814.1	1,814.1
Professional & Outside Services	1,386.9	997.4	997.4
Travel In-State	205.4	221.5	221.5
Travel Out-Of-State	13.5	32.5	32.5
Food	-	-	-
Aid To Organizations & Individuals	-	-	-
Other Operating Expenditures	1,149.8	1,503.6	1,503.6
Equipment	-	-	-
Capital Outlay	10.1	5,300.0	5,300.0
Capital Equipment	8.6	-	-
Non-Capital Equipment	188.1	426.8	426.8
Debt Service	-	-	-
Cost Allocation & Indirect Costs	-	-	-
Transfers-Out	-	<u>-</u>	<u>-</u>
Non-Appropriated Expenditure Sub-Total:	9,241.2	14,577.6	14,577.6
Non-Lapsing Authority from Prior Years	-	-	-
Administrative Adjustments	-	-	-
Capital Projects (Land, Bldgs, Improv)	-	-	-
Appropriated 27th Pay Roll	-	-	-
Legislative Fund Transfers	-	-	-
IT Project Transfers	-	-	-
Proposed Fund Transfer	-	-	-
Residual Equity Transfer	-	-	-
Transfer Due to Fund Balance Cap	-	-	-
Prior Committed or Obligated Expenditures (no entry for AY)	-	-	-

Agency:		Arizona Department of Agriculture			
Fund:	AH2113	Arizona Federal-State Inspection Fund			
Non-Appropriated 27th Pay Roll			-	-	-
Non-Appr	opriated Exp	enditure Total:	9,241.2	14,577.6	14,577.6
Non-Appr	opriated FTE	:	80.3	80.3	80.3

Agency: Arizona Department of Agriculture

Fund: AH2138 Nuclear Emergency Management Fund

Revenues are received from an assessment levied against a consortium of corporations that operate the Palo Verde Nuclear Generating Station and used for the development and maintenance of a state plan for off-site response to an emergency caused by an accident at a nuclear generating station, and to provide for the preparation of radiological emergency response plans.

Cash Flow Summary	FY 2024 Actuals	FY 2025 Estimate	FY 2026 Request
Beginning Balance	64.2	76.5	76.5
Revenue (from Revenue Schedule)	321.3	308.6	308.6
Total Available	385.5	385.1	385.1
Total Appropriated Disbursements	309.0	308.6	308.6
Total Non-Appropriated Disbursements	-	-	-
Balance Forward to Next Year	76.5	76.5	76.5

Explanation for Negative Ending Balance(s): Arizona Department of Agriculture

Personal Services         199.9         197.5         197.5           Employee Related Expenditures         52.8         83.8         83.8           Professional & Outside Services         -         -         -           Travel In-State         3.2         10.0         10.0           Travel Out-Of-State         3.5         3.2         3.2           Food         -         -         -           Aid To Organizations & Individuals         -         -         -           Other Operating Expenditures         6.0         14.1         14.1           Equipment         -         -         -           Capital Outlay         -         -         -           Capital Equipment         41.2         -         -           Non-Capital Equipment         2.4         -         -           Debt Service         -         -         -           Cost Allocation & Indirect Costs         -         -         -           Transfers-Out         -         -         -           Appropriated Expenditure Sub-Total:         309.0         308.6         308.6           Non-Lapsing Authority from Prior Years         -         -         -           <	Expenditure Categories	FY 2024 Actuals	FY 2025 Estimate	FY 2026 Request
Professional & Outside Services         -         -         -           Travel In-State         3.2         10.0         10.0           Travel Out-Of-State         3.5         3.2         3.2           Food         -         -         -           Aid To Organizations & Individuals         -         -         -           Other Operating Expenditures         6.0         14.1         14.1           Equipment         -         -         -           Capital Outlay         -         -         -           Capital Equipment         41.2         -         -           Non-Capital Equipment         2.4         -         -           Debt Service         -         -         -         -           Cost Allocation & Indirect Costs         -         -         -         -           Transfers-Out         -         -         -         -         -           Non-Lapsing Authority from Prior Years         -         -         -         -           Administrative Adjustments         -         -         -         -           Capital Projects (Land, Bldgs, Improv)         -         -         -         -           Appropri	Personal Services	199.9	197.5	197.5
Travel In-State         3.2         10.0         10.0           Travel Out-Of-State         3.5         3.2         3.2           Food         -         -         -           Aid To Organizations & Individuals         -         -         -           Other Operating Expenditures         6.0         14.1         14.1           Equipment         -         -         -           Capital Outlay         -         -         -           Capital Equipment         41.2         -         -           Non-Capital Equipment         2.4         -         -           Debt Service         -         -         -         -           Cost Allocation & Indirect Costs         -         -         -         -           Transfers-Out         -         -         -         -           Non-Lapsing Authority from Prior Years         -         -         -           Administrative Adjustments         -         -         -           Capital Projects (Land, Bldgs, Improv)         -         -         -           Appropriated 27th Pay Roll         -         -         -         -           Legislative Fund Transfers         -         -	Employee Related Expenditures	52.8	83.8	83.8
Travel Out-Of-State         3.5         3.2         3.2           Food         -         -         -           Aid To Organizations & Individuals         -         -         -           Other Operating Expenditures         6.0         14.1         14.1           Equipment         -         -         -           Capital Outlay         -         -         -           Capital Equipment         41.2         -         -           Non-Capital Equipment         2.4         -         -           Debt Service         -         -         -         -           Cost Allocation & Indirect Costs         -         -         -         -           Transfers-Out         -         -         -         -         -           Non-Lapsing Authority from Prior Years         -         -         -         -           Non-Lapsing Authority from Prior Years         -         -         -         -           Administrative Adjustments         -         -         -         -           Capital Projects (Land, Bldgs, Improv)         -         -         -         -           Appropriated 27th Pay Roll         -         -         - <t< td=""><td>Professional &amp; Outside Services</td><td>-</td><td>-</td><td>-</td></t<>	Professional & Outside Services	-	-	-
Food         -         -         -           Aid To Organizations & Individuals         -         -         -           Other Operating Expenditures         6.0         14.1         14.1           Equipment         -         -         -           Capital Outlay         -         -         -           Capital Equipment         41.2         -         -           Non-Capital Equipment         2.4         -         -           Debt Service         -         -         -         -           Cost Allocation & Indirect Costs         -         -         -         -           Transfers-Out         -         -         -         -         -           Appropriated Expenditure Sub-Total:         309.0         308.6         308.6           Non-Lapsing Authority from Prior Years         -         -         -           Administrative Adjustments         -         -         -           Capital Projects (Land, Bldgs, Improv)         -         -         -           Appropriated 27th Pay Roll         -         -         -         -           Legislative Fund Transfers         -         -         -         -	Travel In-State	3.2	10.0	10.0
Aid To Organizations & Individuals       -       -       -         Other Operating Expenditures       6.0       14.1       14.1         Equipment       -       -       -         Capital Outlay       -       -       -         Capital Equipment       41.2       -       -         Non-Capital Equipment       2.4       -       -         Debt Service       -       -       -         Cost Allocation & Indirect Costs       -       -       -         Transfers-Out       -       -       -         Appropriated Expenditure Sub-Total:       309.0       308.6       308.6         Non-Lapsing Authority from Prior Years       -       -       -         Administrative Adjustments       -       -       -         Capital Projects (Land, Bldgs, Improv)       -       -       -         Appropriated 27th Pay Roll       -       -       -         Legislative Fund Transfers       -       -       -       -	Travel Out-Of-State	3.5	3.2	3.2
Other Operating Expenditures         6.0         14.1         14.1           Equipment         -         -         -           Capital Outlay         -         -         -           Capital Equipment         41.2         -         -           Non-Capital Equipment         2.4         -         -           Debt Service         -         -         -         -           Cost Allocation & Indirect Costs         -         -         -         -           Transfers-Out         -         -         -         -           Appropriated Expenditure Sub-Total:         309.0         308.6         308.6           Non-Lapsing Authority from Prior Years         -         -         -           Administrative Adjustments         -         -         -           Capital Projects (Land, Bldgs, Improv)         -         -         -           Appropriated 27th Pay Roll         -         -         -           Legislative Fund Transfers         -         -         -         -	Food	-	-	-
Equipment         -         -         -           Capital Outlay         -         -         -           Capital Equipment         41.2         -         -           Non-Capital Equipment         2.4         -         -           Debt Service         -         -         -         -           Cost Allocation & Indirect Costs         -         -         -         -           Transfers-Out         -         -         -         -           Appropriated Expenditure Sub-Total:         309.0         308.6         308.6           Non-Lapsing Authority from Prior Years         -         -         -           Administrative Adjustments         -         -         -           Capital Projects (Land, Bldgs, Improv)         -         -         -           Appropriated 27th Pay Roll         -         -         -           Legislative Fund Transfers         -         -         -         -	Aid To Organizations & Individuals	-	-	-
Capital Outlay         -         -         -           Capital Equipment         41.2         -         -           Non-Capital Equipment         2.4         -         -           Debt Service         -         -         -         -           Cost Allocation & Indirect Costs         -         -         -         -           Transfers-Out         -         -         -         -         -           Appropriated Expenditure Sub-Total:         309.0         308.6         308.6           Non-Lapsing Authority from Prior Years         -         -         -           Administrative Adjustments         -         -         -           Capital Projects (Land, Bldgs, Improv)         -         -         -           Appropriated 27th Pay Roll         -         -         -           Legislative Fund Transfers         -         -         -         -	Other Operating Expenditures	6.0	14.1	14.1
Capital Equipment       41.2       -       -         Non-Capital Equipment       2.4       -       -         Debt Service       -       -       -         Cost Allocation & Indirect Costs       -       -       -         Transfers-Out       -       -       -         Appropriated Expenditure Sub-Total:       309.0       308.6       308.6         Non-Lapsing Authority from Prior Years       -       -       -         Administrative Adjustments       -       -       -         Capital Projects (Land, Bldgs, Improv)       -       -       -         Appropriated 27th Pay Roll       -       -       -         Legislative Fund Transfers       -       -       -       -	Equipment	-	-	-
Non-Capital Equipment         2.4         -         -           Debt Service         -         -         -           Cost Allocation & Indirect Costs         -         -         -           Transfers-Out         -         -         -           Appropriated Expenditure Sub-Total:         309.0         308.6         308.6           Non-Lapsing Authority from Prior Years         -         -         -           Administrative Adjustments         -         -         -           Capital Projects (Land, Bldgs, Improv)         -         -         -           Appropriated 27th Pay Roll         -         -         -           Legislative Fund Transfers         -         -         -         -	Capital Outlay	-	-	-
Debt Service         - <t< td=""><td>Capital Equipment</td><td>41.2</td><td>-</td><td>-</td></t<>	Capital Equipment	41.2	-	-
Cost Allocation & Indirect Costs Transfers-Out Appropriated Expenditure Sub-Total: One-Lapsing Authority from Prior Years Administrative Adjustments Capital Projects (Land, Bldgs, Improv) Appropriated 27th Pay Roll Legislative Fund Transfers	Non-Capital Equipment	2.4	-	-
Transfers-Out Appropriated Expenditure Sub-Total:  Non-Lapsing Authority from Prior Years - Administrative Adjustments - Capital Projects (Land, Bldgs, Improv) Appropriated 27th Pay Roll Legislative Fund Transfers	Debt Service	-	-	-
Appropriated Expenditure Sub-Total:309.0308.6308.6Non-Lapsing Authority from Prior YearsAdministrative AdjustmentsCapital Projects (Land, Bldgs, Improv)Appropriated 27th Pay RollLegislative Fund Transfers	Cost Allocation & Indirect Costs	-	-	-
Non-Lapsing Authority from Prior Years  Administrative Adjustments  Capital Projects (Land, Bldgs, Improv)  Appropriated 27th Pay Roll  Legislative Fund Transfers	Transfers-Out	<u>-</u>		-
Administrative Adjustments	Appropriated Expenditure Sub-Total:	309.0	308.6	308.6
Capital Projects (Land, Bldgs, Improv)	Non-Lapsing Authority from Prior Years	-	-	-
Appropriated 27th Pay Roll Legislative Fund Transfers	Administrative Adjustments	-	-	-
Legislative Fund Transfers	Capital Projects (Land, Bldgs, Improv)	-	-	-
	Appropriated 27th Pay Roll	-	-	-
IT Project Transfers	Legislative Fund Transfers	-	-	-
	IT Project Transfers	-	-	-

Agency:		Arizona Department of Agriculture			
Fund:	AH2138	Nuclear Emergency Management Fund			
Prop	oosed Fund T	ransfer	-	-	-
Resi	idual Equity T	ransfer	-	-	-
Tran	sfer Due to F	und Balance Cap	-	-	-
Prio	r Committed o	or Obligated Expenditures (no entry for AY)	-	-	-
Non	-Appropriated	27th Pay Roll	-	-	-
Appropri	ated Expend	iture Total:	309.0	308.6	308.6
Appropri	ated FTE		2.9	2.9	2.9

Expenditure Categories	FY 2024 Actuals	FY 2025 Estimate	FY 2026 Request
Personal Services	-	-	-
Employee Related Expenditures	-	-	-
Professional & Outside Services	-	-	-
Travel In-State	-	-	-
Travel Out-Of-State	-	-	-
Food	-	-	-
Aid To Organizations & Individuals	-	-	-
Other Operating Expenditures	-	-	-
Equipment	-	-	-
Capital Outlay	-	-	-
Capital Equipment	-	-	-
Non-Capital Equipment	-	-	-
Debt Service	-	-	-
Cost Allocation & Indirect Costs	-	-	-
Transfers-Out	-		
Non-Appropriated Expenditure Sub-Total:	-		
Non-Lapsing Authority from Prior Years	-	-	-
Administrative Adjustments	-	-	-
Capital Projects (Land, Bldgs, Improv)	-	-	-
Appropriated 27th Pay Roll	-	-	-
Legislative Fund Transfers	-	-	-
IT Project Transfers	-	-	-
Proposed Fund Transfer	-	-	-
Residual Equity Transfer	-	-	-
Transfer Due to Fund Balance Cap	-	-	-
Prior Committed or Obligated Expenditures (no entry for AY)	-	-	-

Agency:		Arizona Department of Agriculture			
Fund:	AH2138	Nuclear Emergency Management Fund			
Non-Appropriated 27th Pay Roll					-
Non-App	ropriated Exp	enditure Total:	-	-	-
Non-Appropriated FTE			-	-	-

Agency: Arizona Department of Agriculture

Fund: AH2201 Arizona Grain Research Fund

Revenues are received from assessments on commercial grain sales and used for supporting promotional and research activities between the Grain Council and public or private organizations.

Cash Flow Summary	FY 2024 Actuals	FY 2025 Estimate	FY 2026 Request
Beginning Balance	141.2	129.1	123.4
Revenue (from Revenue Schedule)	100.0	90.3	90.3
Total Available	241.2	219.4	213.7
Total Appropriated Disbursements	-	-	-
Total Non-Appropriated Disbursements	112.1	96.0	96.0
Balance Forward to Next Year	129.1	123.4	117.7

Explanation for Negative Ending Balance(s): Arizona Department of Agriculture

Expenditure Categories	FY 2024 Actuals	FY 2025 Estimate	FY 2026 Request
Personal Services	-	-	-
Employee Related Expenditures	-	-	-
Professional & Outside Services	-	<del>-</del>	-
Travel In-State	-	<del>-</del>	-
Travel Out-Of-State	-	-	-
Food	-	-	-
Aid To Organizations & Individuals	-	-	-
Other Operating Expenditures	-	-	-
Equipment	-	-	-
Capital Outlay	-	-	-
Capital Equipment	-	-	-
Non-Capital Equipment	-	-	-
Debt Service	-	-	-
Cost Allocation & Indirect Costs	-	-	-
Transfers-Out	-	-	-
Appropriated Expenditure Sub-Total:	-	-	-
Non-Lapsing Authority from Prior Years	-	-	-
Administrative Adjustments	-	-	-
Capital Projects (Land, Bldgs, Improv)	-	-	-
Appropriated 27th Pay Roll	-	-	-
Legislative Fund Transfers	-	-	-
IT Project Transfers	-	-	-

Agency:	Arizona Department of Agriculture
---------	-----------------------------------

Fund: AH2201 Arizona Grain Research Fund			
Proposed Fund Transfer	-	-	-
Residual Equity Transfer	-	-	-
Transfer Due to Fund Balance Cap	-	-	_
Prior Committed or Obligated Expenditures (no entry for	AY) -	-	-
Non-Appropriated 27th Pay Roll	-	-	_
Appropriated Expenditure Total:	-	-	_
Appropriated FTE	-	-	_

Expenditure Categories	FY 2024 Actuals	FY 2025 Estimate	FY 2026 Request
Personal Services	-	-	-
Employee Related Expenditures	-	-	-
Professional & Outside Services	55.8	48.5	48.5
Travel In-State	-	-	-
Travel Out-Of-State	-	-	-
Food	-	-	-
Aid To Organizations & Individuals	48.8	40.0	40.0
Other Operating Expenditures	7.5	7.5	7.5
Equipment	-	-	-
Capital Outlay	-	-	-
Capital Equipment	-	-	-
Non-Capital Equipment	-	-	-
Debt Service	-	-	-
Cost Allocation & Indirect Costs	-	-	-
Transfers-Out			
Non-Appropriated Expenditure Sub-Total:	112.1	96.0	96.0
Non-Lapsing Authority from Prior Years	-	-	-
Administrative Adjustments	-	-	-
Capital Projects (Land, Bldgs, Improv)	-	-	-
Appropriated 27th Pay Roll	-	-	-
Legislative Fund Transfers	-	-	-
IT Project Transfers	-	-	-
Proposed Fund Transfer	-	-	-
Residual Equity Transfer	-	-	-
Transfer Due to Fund Balance Cap	-	-	-
Prior Committed or Obligated Expenditures (no entry for AY)	-	-	-

Agency:		Arizona Department of Agriculture			
Fund:	AH2201	Arizona Grain Research Fund			
Non	-Appropriated	27th Pay Roll	-	-	-
Non-App	ropriated Exp	penditure Total:	112.1	96.0	96.0
Non-App	ropriated FTE	<b>.</b>	-	-	-

Agency: Arizona Department of Agriculture

Fund: AH2226 Air Quality Fund

Revenues are received from fees collected from vehicle owners when registering a vehicle in the state and used for air quality research experiments and supports other air quality initiatives aimed at bringing areas of the state into accord with federal clean air standards.

Cash Flow Summary	FY 2024 Actuals	FY 2025 Estimate	FY 2026 Request
Beginning Balance	15.1	0.0	0.0
Revenue (from Revenue Schedule)	1,583.3	1,615.7	1,615.7
Total Available	1,598.4	1,615.7	1,615.7
Total Appropriated Disbursements	1,598.4	1,615.7	1,615.7
Total Non-Appropriated Disbursements	-	-	-
Balance Forward to Next Year	0.0	0.0	0.0

Explanation for Negative Ending Balance(s):

Arizona Department of Agriculture

Expenditure Categories	FY 2024 Actuals	FY 2025 Estimate	FY 2026 Request
Personal Services	745.9	785.2	785.2
Employee Related Expenditures	339.6	358.5	358.5
Professional & Outside Services	160.2	275.3	275.3
Travel In-State	125.5	-	-
Travel Out-Of-State	14.2	22.8	22.8
Food	-	-	-
Aid To Organizations & Individuals	-	-	-
Other Operating Expenditures	189.4	170.4	170.4
Equipment	-	-	-
Capital Outlay	-	-	-
Capital Equipment	-	-	-
Non-Capital Equipment	8.5	3.5	3.5
Debt Service	-	-	-
Cost Allocation & Indirect Costs	-	-	-
Transfers-Out			
Appropriated Expenditure Sub-Total:	1,583.3	1,615.7	1,615.7
Non-Lapsing Authority from Prior Years	-	-	-
Administrative Adjustments	15.1	-	-
Capital Projects (Land, Bldgs, Improv)	-	-	-
Appropriated 27th Pay Roll	-	-	-
Legislative Fund Transfers	-	-	-
IT Project Transfers	-	-	-

Agency:		Arizona Department of Agriculture			
Fund:	AH2226	Air Quality Fund			
Prop	osed Fund Ti	ransfer	-	-	-
Resi	dual Equity T	ransfer	-	-	-
Tran	sfer Due to F	und Balance Cap	-	-	-
Prior	Committed c	or Obligated Expenditures (no entry for AY)	-	-	-
Non-	-Appropriated	27th Pay Roll	-	-	-
Appropria	ated Expend	iture Total:	1,598.4	1,615.7	1,615.7
Appropri	ated FTE		17.2	17.2	17.2

Expenditure Categories	FY 2024 Actuals	FY 2025 Estimate	FY 2026 Request
Personal Services	-	-	-
Employee Related Expenditures	-	-	-
Professional & Outside Services	-	-	-
Travel In-State	-	-	-
Travel Out-Of-State	-	-	-
Food	-	-	-
Aid To Organizations & Individuals	-	-	-
Other Operating Expenditures	-	-	-
Equipment	-	-	-
Capital Outlay	-	-	-
Capital Equipment	-	-	-
Non-Capital Equipment	-	-	-
Debt Service	-	-	-
Cost Allocation & Indirect Costs	-	-	-
Transfers-Out			
Non-Appropriated Expenditure Sub-Total:			
Non-Lapsing Authority from Prior Years	-	-	-
Administrative Adjustments	-	-	-
Capital Projects (Land, Bldgs, Improv)	-	-	-
Appropriated 27th Pay Roll	-	-	-
Legislative Fund Transfers	-	-	-
IT Project Transfers	-	-	-
Proposed Fund Transfer	-	-	-
Residual Equity Transfer	-	-	-
Transfer Due to Fund Balance Cap	-	-	-
Prior Committed or Obligated Expenditures (no entry for AY)	-	-	-

Agency:		Arizona Department of Agriculture			
Fund:	AH2226	Air Quality Fund			
Non	-Appropriated	27th Pay Roll	-	-	-
Non-App	ropriated Exp	enditure Total:	-	-	-
Non-App	ropriated FTE		-	-	_

Agency: Arizona Department of Agriculture

Fund: AH2259 Iceberg Lettuce Fund

Revenues are received from assessments on iceberg lettuce that is prepared for market and used for supporting research, development, and survey programs concerning varietal development on iceberg lettuce.

Cash Flow Summary	FY 2024 Actuals	FY 2025 Estimate	FY 2026 Request
Beginning Balance	40.6	85.2	85.4
Revenue (from Revenue Schedule)	113.6	75.2	75.2
Total Available	154.2	160.4	160.6
Total Appropriated Disbursements	-	-	-
Total Non-Appropriated Disbursements	69.0	75.0	75.0
Balance Forward to Next Year	85.2	85.4	85.6

Explanation for Negative Ending Balance(s): Arizona Department of Agriculture

Expenditure Categories	FY 2024 Actuals	FY 2025 Estimate	FY 2026 Request
Personal Services	-	-	-
Employee Related Expenditures	-	-	-
Professional & Outside Services	-	-	-
Travel In-State	-	-	-
Travel Out-Of-State	-	-	-
Food	-	-	-
Aid To Organizations & Individuals	-	-	-
Other Operating Expenditures	-	-	-
Equipment	-	-	-
Capital Outlay	-	-	-
Capital Equipment	-	-	-
Non-Capital Equipment	-	-	-
Debt Service	-	-	-
Cost Allocation & Indirect Costs	-	-	-
Transfers-Out	-	-	-
Appropriated Expenditure Sub-Total:		-	-
Non-Lapsing Authority from Prior Years	-	-	-
Administrative Adjustments	-	-	-
Capital Projects (Land, Bldgs, Improv)	-	-	-
Appropriated 27th Pay Roll	-	-	-
Legislative Fund Transfers	-	-	-
IT Project Transfers	-	-	-

Agency:	Arizona Department of Agriculture	

Fund: AH2259 Iceberg Lettuce Fund			
Proposed Fund Transfer	-	-	-
Residual Equity Transfer	-	-	_
Transfer Due to Fund Balance Cap	-	-	-
Prior Committed or Obligated Expenditures (no entry for AY)	-	-	_
Non-Appropriated 27th Pay Roll	-	-	_
Appropriated Expenditure Total:	-	-	-
Appropriated FTE	<u>-</u>	-	_

Expenditure Categories	FY 2024 Actuals	FY 2025 Estimate	FY 2026 Request
Personal Services	-	-	-
Employee Related Expenditures	-	-	-
Professional & Outside Services	-	-	-
Travel In-State	-	-	-
Travel Out-Of-State	-	-	-
Food	-	-	-
Aid To Organizations & Individuals	59.8	65.8	65.8
Other Operating Expenditures	9.2	9.2	9.2
Equipment	-	-	-
Capital Outlay	-	-	-
Capital Equipment	-	-	-
Non-Capital Equipment	-	-	-
Debt Service	-	-	-
Cost Allocation & Indirect Costs	-	-	-
Transfers-Out			
Non-Appropriated Expenditure Sub-Total:	69.0	75.0	75.0
Non-Lapsing Authority from Prior Years	-	-	-
Administrative Adjustments	-	-	-
Capital Projects (Land, Bldgs, Improv)	-	-	-
Appropriated 27th Pay Roll	-	-	-
Legislative Fund Transfers	-	-	-
IT Project Transfers	-	-	-
Proposed Fund Transfer	-	-	-
Residual Equity Transfer	-	-	-
Transfer Due to Fund Balance Cap	-	-	-
Prior Committed or Obligated Expenditures (no entry for AY)	-	-	-

Agency:		Arizona Department of Agriculture			
Fund:	AH2259	Iceberg Lettuce Fund			
Non	-Appropriated	27th Pay Roll	-	-	-
Non-App	ropriated Exp	penditure Total:	69.0	75.0	75.0
Non-App	ropriated FTE	Ē.	-	-	-

Agency: Arizona Department of Agriculture

Fund: AH2260 Citrus, Fruit and Vegetable Revolving Fund

Revenues are received from dealer and shipper licenses and assessments against each shipper in an amount of not more than one and one-fourth cents per standard carton, or the equivalent weight, of each kind of fruit and vegetable including citrus shipped, regulated, and used for inspecting produce before and after harvesting to ensure that marketed products meet both standards of quality and packaging requirements.

Cash Flow Summary	FY 2024 Actuals	FY 2025 Estimate	FY 2026 Request
Beginning Balance	68.5	147.8	127.2
Revenue (from Revenue Schedule)	333.5	322.5	322.5
Total Available	401.9	470.3	449.7
Total Appropriated Disbursements	-	-	-
Total Non-Appropriated Disbursements	254.2	343.1	343.1
Balance Forward to Next Year	147.8	127.2	106.6

Explanation for Negative Ending Balance(s): Arizona Department of Agriculture

Expenditure Categories	FY 2024 Actuals	FY 2025 Estimate	FY 2026 Request
Personal Services	-	-	-
Employee Related Expenditures	-	-	-
Professional & Outside Services	-	-	-
Travel In-State	-	-	-
Travel Out-Of-State	-	-	-
Food	-	-	-
Aid To Organizations & Individuals	-	-	-
Other Operating Expenditures	-	-	-
Equipment	-	-	-
Capital Outlay	-	-	-
Capital Equipment	-	-	-
Non-Capital Equipment	-	-	-
Debt Service	-	-	-
Cost Allocation & Indirect Costs	-	-	-
Transfers-Out	<u> </u>	<u>-</u> _	
Appropriated Expenditure Sub-Total:	-	-	
Non-Lapsing Authority from Prior Years	-	-	-
Administrative Adjustments	-	-	-
Capital Projects (Land, Bldgs, Improv)	-	-	-
Appropriated 27th Pay Roll	-	-	-
Legislative Fund Transfers	-	-	-

Agency: Arizona Department of Agriculture

Fund:	AH2260 Citrus, Fruit and Vegetable Revolving Fund			
IT Pi	roject Transfers	-	-	-
Prop	posed Fund Transfer	-	-	-
Resi	idual Equity Transfer	-	-	-
Tran	nsfer Due to Fund Balance Cap	-	-	-
Prior	r Committed or Obligated Expenditures (no entry for AY)	-	-	-
Non-	-Appropriated 27th Pay Roll	-	-	-
Appropri	ated Expenditure Total:	-	-	-
Appropri	ated FTE	-	-	-

Expenditure Categories	FY 2024 Actuals	FY 2025 Estimate	FY 2026 Request
Personal Services	154.2	182.0	182.0
Employee Related Expenditures	66.0	93.6	93.6
Professional & Outside Services	-	-	-
Travel In-State	-	13.3	13.3
Travel Out-Of-State	(1.0)	5.0	5.0
Food	-	-	-
Aid To Organizations & Individuals	-	-	-
Other Operating Expenditures	33.8	38.7	38.7
Equipment	-	-	-
Capital Outlay	-	-	-
Capital Equipment	-	-	-
Non-Capital Equipment	1.1	10.5	10.5
Debt Service	-	-	-
Cost Allocation & Indirect Costs	-	-	-
Transfers-Out			
Non-Appropriated Expenditure Sub-Total:	254.2	343.1	343.1
Non-Lapsing Authority from Prior Years	-	-	-
Administrative Adjustments	-	-	-
Capital Projects (Land, Bldgs, Improv)	-	-	-
Appropriated 27th Pay Roll	-	-	-
Legislative Fund Transfers	-	-	-
IT Project Transfers	-	-	-
Proposed Fund Transfer	-	-	-
Residual Equity Transfer	-	-	-
Transfer Due to Fund Balance Cap	-	-	-

Agency:		Arizona Department of Agriculture			
Fund:	AH2260	Citrus, Fruit and Vegetable Revolving Fund			
Prior	Committed o	r Obligated Expenditures (no entry for AY)	-	-	-
Non-Appropriated 27th Pay Roll		-	-	-	
Non-Appropriated Expenditure Total:		254.2	343.1	343.1	
Non-Appr	ropriated FTE	Ē	2.0	2.0	2.0

Agency: Arizona Department of Agriculture

Fund: AH2297 Aquaculture Fund

Revenues are received from licensing fees for facilities where aquatic organisms are raised, such as fish hatcheries, and used for regulating the aquaculture industry.

Cash Flow Summary	FY 2024 Actuals	FY 2025 Estimate	FY 2026 Request
Beginning Balance	46.9	48.8	39.6
Revenue (from Revenue Schedule)	5.8	5.8	5.8
Total Available	52.7	54.6	45.4
Total Appropriated Disbursements	-	-	-
Total Non-Appropriated Disbursements	4.0	15.0	15.0
Balance Forward to Next Year	48.8	39.6	30.4

Explanation for Negative Ending Balance(s): Arizona Department of Agriculture

Expenditure Categories	FY 2024 Actuals	FY 2025 Estimate	FY 2026 Request
Personal Services	-	-	-
Employee Related Expenditures	-	-	-
Professional & Outside Services	-	-	-
Travel In-State	-	-	-
Travel Out-Of-State	-	-	-
Food	-	-	-
Aid To Organizations & Individuals	-	-	-
Other Operating Expenditures	-	-	-
Equipment	-	-	-
Capital Outlay	-	-	-
Capital Equipment	-	-	-
Non-Capital Equipment	-	-	-
Debt Service	-	-	-
Cost Allocation & Indirect Costs	-	-	-
Transfers-Out	<u>-</u>	<u> </u>	-
Appropriated Expenditure Sub-Total:	-		
Non-Lapsing Authority from Prior Years	-	-	-
Administrative Adjustments	-	-	-
Capital Projects (Land, Bldgs, Improv)	-	-	-
Appropriated 27th Pay Roll	-	-	-
Legislative Fund Transfers	-	-	-
IT Project Transfers	-	-	-

Fund:	AH2297	Aquaculture Fund			
Prop	osed Fund T	ransfer	-	-	-
Resi	dual Equity T	ransfer	-	-	-
Tran	sfer Due to F	und Balance Cap	-	-	-
Prior	Committed of	or Obligated Expenditures (no entry for AY)	-	-	-
Non-	-Appropriated	27th Pay Roll	-	-	-
Appropria	ated Expend	iture Total:	-	-	-
Appropriated FTE			-	-	-

Expenditure Categories	FY 2024 Actuals	FY 2025 Estimate	FY 2026 Request
Personal Services	-	-	-
Employee Related Expenditures	-	-	-
Professional & Outside Services	-	-	-
Travel In-State	-	-	-
Travel Out-Of-State	-	-	-
Food	-	-	-
Aid To Organizations & Individuals	-	-	-
Other Operating Expenditures	3.3	8.0	8.0
Equipment	-	-	-
Capital Outlay	-	-	-
Capital Equipment	-	-	-
Non-Capital Equipment	0.6	7.0	7.0
Debt Service	-	-	-
Cost Allocation & Indirect Costs	-	-	-
Transfers-Out	<u> </u>		-
Non-Appropriated Expenditure Sub-Total:	4.0	15.0	15.0
Non-Lapsing Authority from Prior Years	-	-	-
Administrative Adjustments	-	-	-
Capital Projects (Land, Bldgs, Improv)	-	-	-
Appropriated 27th Pay Roll	-	-	-
Legislative Fund Transfers	-	-	-
IT Project Transfers	-	-	-
Proposed Fund Transfer	-	-	-
Residual Equity Transfer	-	-	-
Transfer Due to Fund Balance Cap	-	-	-
Prior Committed or Obligated Expenditures (no entry for AY)	-	-	-

Agency:		Arizona Department of Agriculture			
Fund:	AH2297	Aquaculture Fund			
Non-	-Appropriated	27th Pay Roll	-	-	-
Non-App	ropriated Exp	enditure Total:	4.0	15.0	15.0
Non-Appropriated FTE		-	-	-	

Agency: Arizona Department of Agriculture

Fund: AH2298 Arizona Protected Native Plant Fund

Revenues are received from fees for issuing permits, tags, and seals from landowners moving protected plants and used for administering the native plants program, which regulates the traffic in Arizona plants and prosecutes violators.

Cash Flow Summary	FY 2024 Actuals	FY 2025 Estimate	FY 2026 Request
Beginning Balance	23.1	34.2	34.8
Revenue (from Revenue Schedule)	28.6	28.6	28.6
Total Available	51.8	62.8	63.4
Total Appropriated Disbursements	-	-	-
Total Non-Appropriated Disbursements	17.6	28.0	28.0
Balance Forward to Next Year	34.2	34.8	35.4

Explanation for Negative Ending Balance(s):

Arizona Department of Agriculture

Expenditure Categories	FY 2024 Actuals	FY 2025 Estimate	FY 2026 Request
Personal Services	-	-	-
Employee Related Expenditures	-	-	-
Professional & Outside Services	-	<del>-</del>	-
Travel In-State	-	<del>-</del>	-
Travel Out-Of-State	-	-	-
Food	-	-	-
Aid To Organizations & Individuals	-	-	-
Other Operating Expenditures	-	-	-
Equipment	-	-	-
Capital Outlay	-	-	-
Capital Equipment	-	-	-
Non-Capital Equipment	-	-	-
Debt Service	-	-	-
Cost Allocation & Indirect Costs	-	-	-
Transfers-Out	-	-	-
Appropriated Expenditure Sub-Total:	-	-	-
Non-Lapsing Authority from Prior Years	-	-	-
Administrative Adjustments	-	-	-
Capital Projects (Land, Bldgs, Improv)	-	-	-
Appropriated 27th Pay Roll	-	-	-
Legislative Fund Transfers	-	-	-
IT Project Transfers	-	-	-

Agency:	Arizona Department of Agriculture

Fund:	AH2298 Arizona Protected Native Plant Fund			
Prop	posed Fund Transfer	-	-	-
Resi	idual Equity Transfer	-	-	-
Tran	sfer Due to Fund Balance Cap	-	-	-
Prior	r Committed or Obligated Expenditures (no entry for AY)	-	-	-
Non-	-Appropriated 27th Pay Roll	-	-	-
Appropria	ated Expenditure Total:	-	-	-
Appropria	ated FTE	_	-	-

Expenditure Categories	FY 2024 Actuals	FY 2025 Estimate	FY 2026 Request
Personal Services	_	_	-
Employee Related Expenditures	-	-	-
Professional & Outside Services	-	-	-
Travel In-State	15.3	18.0	18.0
Travel Out-Of-State	-	-	-
Food	-	-	-
Aid To Organizations & Individuals	-	-	-
Other Operating Expenditures	2.2	10.0	10.0
Equipment	-	-	-
Capital Outlay	-	-	-
Capital Equipment	-	-	-
Non-Capital Equipment	-	-	-
Debt Service	-	-	-
Cost Allocation & Indirect Costs	-	-	-
Transfers-Out			
Non-Appropriated Expenditure Sub-Total:	17.6	28.0	28.0
Non-Lapsing Authority from Prior Years	-	-	-
Administrative Adjustments	-	-	-
Capital Projects (Land, Bldgs, Improv)	-	-	-
Appropriated 27th Pay Roll	-	-	-
Legislative Fund Transfers	-	-	-
IT Project Transfers	-	-	-
Proposed Fund Transfer	-	-	-
Residual Equity Transfer	-	-	-
Transfer Due to Fund Balance Cap	-	-	-
Prior Committed or Obligated Expenditures (no entry for AY)	-	-	-

Agency:		Arizona Department of Agriculture			
Fund:	AH2298	Arizona Protected Native Plant Fund			
Non	-Appropriated	27th Pay Roll	-	-	-
Non-App	ropriated Exp	penditure Total:	17.6	28.0	28.0
Non-App	ropriated FTE	Ē.	-	-	-

Agency: Arizona Department of Agriculture

Fund: AH2299 Arizona Citrus Research Council Fund

Revenues are received from assessments of not more than \$0.05 per standard carton or forty pounds of equivalent weight in bulk bins of citrus produced and used for supporting research, development, and programs concerning varietal development, eradication of citrus pests, and other programs necessary for production, harvesting, and hauling from field to market.

Cash Flow Summary	FY 2024 Actuals	FY 2025 Estimate	FY 2026 Request
Beginning Balance	151.0	172.9	116.9
Revenue (from Revenue Schedule)	58.6	24.0	24.0
Total Available	209.5	196.9	140.9
Total Appropriated Disbursements	-	-	-
Total Non-Appropriated Disbursements	36.7	80.0	80.0
Balance Forward to Next Year	172.9	116.9	60.9

Explanation for Negative Ending Balance(s):

Arizona Department of Agriculture

Expenditure Categories	FY 2024 Actuals	FY 2025 Estimate	FY 2026 Request
Personal Services	-	-	_
Employee Related Expenditures	-	-	-
Professional & Outside Services	-	-	-
Travel In-State	-	-	-
Travel Out-Of-State	-	-	-
Food	-	-	-
Aid To Organizations & Individuals	-	-	-
Other Operating Expenditures	-	-	-
Equipment	-	-	-
Capital Outlay	-	-	-
Capital Equipment	-	-	-
Non-Capital Equipment	-	-	-
Debt Service	-	-	-
Cost Allocation & Indirect Costs	-	-	-
Transfers-Out		<u> </u>	-
Appropriated Expenditure Sub-Total:		<u> </u>	-
Non-Lapsing Authority from Prior Years	-	-	-
Administrative Adjustments	-	-	-
Capital Projects (Land, Bldgs, Improv)	-	-	-
Appropriated 27th Pay Roll	-	-	-
Legislative Fund Transfers	-	-	-
IT Project Transfers	-	-	-

Agency:	Arizona Department of Agriculture
---------	-----------------------------------

Fund:	AH2299	Arizona Citrus Research Council Fund			
Prop	osed Fund T	ransfer	-	-	-
Resi	dual Equity T	ransfer	-	-	-
Tran	sfer Due to F	und Balance Cap	-	-	-
Prior	Committed o	or Obligated Expenditures (no entry for AY)	-	-	-
Non-	-Appropriated	27th Pay Roll	-	-	-
Appropri	ated Expend	iture Total:	-	-	-
Appropria	ated FTE		-	-	_

Expenditure Categories	FY 2024 Actuals	FY 2025 Estimate	FY 2026 Request
Personal Services	-	-	-
Employee Related Expenditures	-	-	-
Professional & Outside Services	-	-	-
Travel In-State	-	-	-
Travel Out-Of-State	-	-	-
Food	-	-	-
Aid To Organizations & Individuals	29.9	73.2	73.2
Other Operating Expenditures	6.8	6.8	6.8
Equipment	-	-	-
Capital Outlay	-	-	-
Capital Equipment	-	-	-
Non-Capital Equipment	-	-	-
Debt Service	-	-	-
Cost Allocation & Indirect Costs	-	-	-
Transfers-Out			
Non-Appropriated Expenditure Sub-Total:	36.7	80.0	80.0
Non-Lapsing Authority from Prior Years	-	-	-
Administrative Adjustments	-	-	-
Capital Projects (Land, Bldgs, Improv)	-	-	-
Appropriated 27th Pay Roll	-	-	-
Legislative Fund Transfers	-	-	-
IT Project Transfers	-	-	-
Proposed Fund Transfer	-	-	-
Residual Equity Transfer	-	-	-
Transfer Due to Fund Balance Cap	-	-	-
Prior Committed or Obligated Expenditures (no entry for AY)	-	-	-

Agency:		Arizona Department of Agriculture			
Fund:	AH2299	Arizona Citrus Research Council Fund			
Non	-Appropriated	27th Pay Roll	-	-	-
Non-App	ropriated Exp	penditure Total:	36.7	80.0	80.0
Non-Appropriated FTE		-	-	-	

Agency: Arizona Department of Agriculture

Fund: AH2368 Leafy Green Marketing Committee Fund

Revenues are received from assessments on commodities in the Arizona Leafy Green Product Shipper Marketing Agreement and used for ensuring compliance with accepted food safety practices.

Cash Flow Summary	FY 2024 Actuals	FY 2025 Estimate	FY 2026 Request
Beginning Balance	178.3	177.5	176.9
Revenue (from Revenue Schedule)	543.5	522.5	522.5
Total Available	721.8	700.0	699.4
Total Appropriated Disbursements	-	-	-
Total Non-Appropriated Disbursements	544.4	523.1	523.1
Balance Forward to Next Year	177.5	176.9	176.3

Explanation for Negative Ending Balance(s): Arizona Department of Agriculture

Expenditure Categories	FY 2024 Actuals	FY 2025 Estimate	FY 2026 Request
Personal Services	-	-	-
Employee Related Expenditures	-	-	-
Professional & Outside Services	-	-	-
Travel In-State	-	-	-
Travel Out-Of-State	-	-	-
Food	-	-	-
Aid To Organizations & Individuals	-	-	-
Other Operating Expenditures	-	-	-
Equipment	-	-	-
Capital Outlay	-	-	-
Capital Equipment	-	-	-
Non-Capital Equipment	-	-	-
Debt Service	-	-	-
Cost Allocation & Indirect Costs	-	-	-
Transfers-Out	<u>-</u>	-	
Appropriated Expenditure Sub-Total:	<u> </u>		-
Non-Lapsing Authority from Prior Years	-	-	-
Administrative Adjustments	-	-	-
Capital Projects (Land, Bldgs, Improv)	-	-	-
Appropriated 27th Pay Roll	-	-	-
Legislative Fund Transfers	-	-	-
IT Project Transfers	-	-	-

Agency:	Arizona Department of Agriculture
, igonoj.	7 ti izona Bopartinont or 7 tgi ioantaro

Fund:	AH2368	Leafy Green Marketing Committee Fund			
Prop	oosed Fund Tr	ransfer	-	-	-
Res	idual Equity T	ransfer	-	-	-
Trar	sfer Due to F	und Balance Cap	-	-	-
Prio	r Committed o	r Obligated Expenditures (no entry for AY)	-	-	-
Non	-Appropriated	27th Pay Roll	-	-	-
Appropri	ated Expendi	ture Total:	-	-	-
Appropri	ated FTE		-	_	_

Expenditure Categories	FY 2024 Actuals	FY 2025 Estimate	FY 2026 Request
Personal Services	-	-	-
Employee Related Expenditures	-	-	-
Professional & Outside Services	301.3	403.0	403.0
Travel In-State	1.8	3.5	3.5
Travel Out-Of-State	9.6	10.5	10.5
Food	-	-	-
Aid To Organizations & Individuals	-	-	-
Other Operating Expenditures	231.7	106.1	106.1
Equipment	-	-	-
Capital Outlay	-	-	-
Capital Equipment	-	-	-
Non-Capital Equipment	-	-	-
Debt Service	-	-	-
Cost Allocation & Indirect Costs	-	-	-
Transfers-Out	-	-	
Non-Appropriated Expenditure Sub-Total:	544.4	523.1	523.1
Non-Lapsing Authority from Prior Years	-	-	-
Administrative Adjustments	-	-	-
Capital Projects (Land, Bldgs, Improv)	-	-	-
Appropriated 27th Pay Roll	-	-	-
Legislative Fund Transfers	-	-	-
IT Project Transfers	-	-	-
Proposed Fund Transfer	-	-	-
Residual Equity Transfer	-	-	-
Transfer Due to Fund Balance Cap	-	-	-
Prior Committed or Obligated Expenditures (no entry for AY)	-	-	-

Agency:		Arizona Department of Agriculture				
Fund:	AH2368	Leafy Green Marketing Committee Fund				
Non	-Appropriated	27th Pay Roll	-	-	-	
Non-App	ropriated Exp	penditure Total:	544.4	523.1	523.1	
Non-Appropriated FTE		-	-	-		

Agency: Arizona Department of Agriculture

Fund: AH2371 Produce Safety Trust Fund

Revenues are received from civil penalties of not more than \$1,000 for violations of the Food Safety Modernization Act Produce Safety Rules.

Cash Flow Summary	FY 2024 Actuals	FY 2025 Estimate	FY 2026 Request
Beginning Balance	1.0	1.0	1.0
Revenue (from Revenue Schedule)	-	-	-
Total Available	1.0	1.0	1.0
Total Appropriated Disbursements	-	-	-
Total Non-Appropriated Disbursements	-	-	-
Balance Forward to Next Year	1.0	1.0	1.0

Explanation for Negative Ending Balance(s):

Arizona Department of Agriculture

Expenditure Categories	FY 2024 Actuals	FY 2025 Estimate	FY 2026 Request
Personal Services	-	-	-
Employee Related Expenditures	-	-	-
Professional & Outside Services	-	-	-
Travel In-State	-	-	-
Travel Out-Of-State	-	-	-
Food	-	-	-
Aid To Organizations & Individuals	-	-	-
Other Operating Expenditures	-	-	-
Equipment	-	-	-
Capital Outlay	-	-	-
Capital Equipment	-	-	-
Non-Capital Equipment	-	-	-
Debt Service	-	-	-
Cost Allocation & Indirect Costs	-	-	-
Transfers-Out	<u>-</u>	-	
Appropriated Expenditure Sub-Total:	<u> </u>		-
Non-Lapsing Authority from Prior Years	-	-	-
Administrative Adjustments	-	-	-
Capital Projects (Land, Bldgs, Improv)	-	-	-
Appropriated 27th Pay Roll	-	-	-
Legislative Fund Transfers	-	-	-
IT Project Transfers	-	-	-

Agency:	Arizona Department of Agriculture

Fund:	AH2371	Produce Safety Trust Fund			
Prop	oosed Fund T	ransfer	-	-	-
Res	idual Equity T	ransfer	-	-	-
Trar	nsfer Due to F	und Balance Cap	-	-	-
Prio	r Committed o	or Obligated Expenditures (no entry for AY)	-	-	-
Non	-Appropriated	27th Pay Roll	-	-	-
Appropri	ated Expend	iture Total:	-	-	-

## **Non-Appropriated Expenditure**

**Appropriated FTE** 

Expenditure Categories	FY 2024 Actuals	FY 2025 Estimate	FY 2026 Request
Personal Services	-	-	-
Employee Related Expenditures	-	-	-
Professional & Outside Services	-	-	-
Travel In-State	-	-	-
Travel Out-Of-State	-	-	-
Food	-	-	-
Aid To Organizations & Individuals	-	-	-
Other Operating Expenditures	-	-	-
Equipment	-	-	-
Capital Outlay	-	-	-
Capital Equipment	-	-	-
Non-Capital Equipment	-	-	-
Debt Service	-	-	-
Cost Allocation & Indirect Costs	-	-	-
Transfers-Out	-		
Non-Appropriated Expenditure Sub-Total:	-	-	-
Non-Lapsing Authority from Prior Years	-	-	-
Administrative Adjustments	-	-	-
Capital Projects (Land, Bldgs, Improv)	-	-	-
Appropriated 27th Pay Roll	-	-	-
Legislative Fund Transfers	-	-	-
IT Project Transfers	-	-	-
Proposed Fund Transfer	-	-	-
Residual Equity Transfer	-	-	-
Transfer Due to Fund Balance Cap	-	-	-
Prior Committed or Obligated Expenditures (no entry for AY)	-	-	-

Agency	:	Arizona Department of Agriculture			
Fund:	AH2371	Produce Safety Trust Fund			
Non	-Appropriated	27th Pay Roll	-	-	-
Non-App	ropriated Exp	penditure Total:	-	-	-
Non-Appropriated FTE			-	-	-

Agency: Arizona Department of Agriculture

Fund: AH2372 Industrial Hemp Trust Fund

Revenues are received from licensing fees and fees for inspecting industrial hemp and used for supporting the Industrial Hemp Program.

Cash Flow Summary	FY 2024 Actuals	FY 2025 Estimate	FY 2026 Request
Beginning Balance	509.8	314.6	157.3
Revenue (from Revenue Schedule)	77.2	74.4	74.4
Total Available	587.0	389.0	231.7
Total Appropriated Disbursements	-	-	-
Total Non-Appropriated Disbursements	272.4	231.7	231.7
Balance Forward to Next Year	314.6	157.3	0.0

Explanation for Negative Ending Balance(s): Arizona Department of Agriculture

Expenditure Categories	FY 2024 Actuals	FY 2025 Estimate	FY 2026 Request
Personal Services	-	-	-
Employee Related Expenditures	-	-	-
Professional & Outside Services	-	-	-
Travel In-State	-	-	-
Travel Out-Of-State	-	-	-
Food	-	-	-
Aid To Organizations & Individuals	-	-	-
Other Operating Expenditures	-	-	-
Equipment	-	-	-
Capital Outlay	-	-	-
Capital Equipment	-	-	-
Non-Capital Equipment	-	-	-
Debt Service	-	-	-
Cost Allocation & Indirect Costs	-	-	-
Transfers-Out	<u>-</u>	<u> </u>	-
Appropriated Expenditure Sub-Total:	-		
Non-Lapsing Authority from Prior Years	-	-	-
Administrative Adjustments	-	-	-
Capital Projects (Land, Bldgs, Improv)	-	-	-
Appropriated 27th Pay Roll	-	-	-
Legislative Fund Transfers	-	-	-
IT Project Transfers	-	-	-

Agency:	Arizona Department of Agriculture
, igonoj.	/ li zona Bopartinont oi / ignoaitare

Fund: AH23/2 Industrial Hemp Trust Fund			
Proposed Fund Transfer	-	-	-
Residual Equity Transfer	-	-	-
Transfer Due to Fund Balance Cap	-	-	-
Prior Committed or Obligated Expenditures (no entry for AY)	-	-	-
Non-Appropriated 27th Pay Roll	-	-	-
Appropriated Expenditure Total:	-	-	-
Appropriated FTE	-	-	-

Expenditure Categories	FY 2024 Actuals	FY 2025 Estimate	FY 2026 Request	
Personal Services	97.6	122.6	122.6	
Employee Related Expenditures	33.9	50.0	50.0	
Professional & Outside Services	5.2	10.0	10.0	
Travel In-State	28.1	27.1	27.1	
Travel Out-Of-State	-	5.0	5.0	
Food	-	-	-	
Aid To Organizations & Individuals	-	-	-	
Other Operating Expenditures	107.7	16.0	16.0	
Equipment	-	-	-	
Capital Outlay	-	-	-	
Capital Equipment	-	0.5	0.5	
Non-Capital Equipment	-	0.5	0.5	
Debt Service	-	-	-	
Cost Allocation & Indirect Costs	-	-	-	
Transfers-Out	-	<u>-</u>		
Non-Appropriated Expenditure Sub-Total:	272.4	231.7	231.7	
Non-Lapsing Authority from Prior Years	-	-	-	
Administrative Adjustments	-	-	-	
Capital Projects (Land, Bldgs, Improv)	-	-	-	
Appropriated 27th Pay Roll	-	-	-	
Legislative Fund Transfers	-	-	-	
IT Project Transfers	-	-	-	
Proposed Fund Transfer	-	-	-	
Residual Equity Transfer	-	-	-	
Transfer Due to Fund Balance Cap	-	-	-	
Prior Committed or Obligated Expenditures (no entry for AY)	-	-	-	

Agency:		Arizona Department of Agriculture			
Fund:	AH2372	Industrial Hemp Trust Fund			
Non-	Appropriated	27th Pay Roll	-	-	-
Non-Appr	opriated Exp	enditure Total:	272.4	231.7	231.7
Non-Appr	opriated FTE		2.5	2.5	2.5

Agency: Arizona Department of Agriculture

Fund: AH2374 Livestock Operator Fire and Flood Assistance Fund

Revenues are received from federal monies, legislative appropriations, public and private grants, and private donations and used for providing grant monies to landowners and lessees of a livestock operation for infrastructure projects.

Cash Flow Summary	FY 2024 Actuals	FY 2025 Estimate	FY 2026 Request
Beginning Balance	10,159.8	10,477.6	7,703.6
Revenue (from Revenue Schedule)	452.1	400.0	280.0
Total Available	10,611.8	10,877.6	7,983.6
Total Appropriated Disbursements	-	-	-
Total Non-Appropriated Disbursements	134.3	3,174.0	3,174.0
Balance Forward to Next Year	10,477.6	7,703.6	4,809.6

Explanation for Negative Ending Balance(s): Arizona Department of Agriculture

Expenditure Categories	FY 2024 Actuals	FY 2025 Estimate	FY 2026 Request
Personal Services	-	-	-
Employee Related Expenditures	-	-	-
Professional & Outside Services	-	<del>-</del>	-
Travel In-State	-	<del>-</del>	-
Travel Out-Of-State	-	-	-
Food	-	-	-
Aid To Organizations & Individuals	-	-	-
Other Operating Expenditures	-	-	-
Equipment	-	-	-
Capital Outlay	-	-	-
Capital Equipment	-	-	-
Non-Capital Equipment	-	-	-
Debt Service	-	-	-
Cost Allocation & Indirect Costs	-	-	-
Transfers-Out	-	-	-
Appropriated Expenditure Sub-Total:	-	-	-
Non-Lapsing Authority from Prior Years	-	-	-
Administrative Adjustments	-	-	-
Capital Projects (Land, Bldgs, Improv)	-	-	-
Appropriated 27th Pay Roll	-	-	-
Legislative Fund Transfers	-	-	-
IT Project Transfers	-	-	-

Agency:	Arizona Department of Agricultur
Agency.	Anzona Department of Agriculta

Fund: AH23	74 Livestock Operator Fire and Flood Assistance	Fund		
Proposed Fu	nd Transfer	-	-	-
Residual Equ	ity Transfer	-	-	-
Transfer Due	to Fund Balance Cap	-	-	-
Prior Commit	red or Obligated Expenditures (no entry for AY)	-	-	-
Non-Appropr	ated 27th Pay Roll	-	-	-
Appropriated Exp	enditure Total:	-	-	-
Appropriated FTE		-	-	-

Expenditure Categories	FY 2024 Actuals	FY 2025 Estimate	FY 2026 Request
Personal Services	86.3	102.1	102.1
Employee Related Expenditures	38.6	47.8	47.8
Professional & Outside Services	-	-	-
Travel In-State	1.7	9.9	9.9
Travel Out-Of-State	-	-	-
Food	-	-	-
Aid To Organizations & Individuals	-	3,000.0	3,000.0
Other Operating Expenditures	3.5	14.2	14.2
Equipment	-	-	-
Capital Outlay	-	-	-
Capital Equipment	-	-	-
Non-Capital Equipment	4.3	-	-
Debt Service	-	-	-
Cost Allocation & Indirect Costs	-	-	-
Transfers-Out		-	-
Non-Appropriated Expenditure Sub-Total:	134.3	3,174.0	3,174.0
Non-Lapsing Authority from Prior Years	-	-	-
Administrative Adjustments	-	-	-
Capital Projects (Land, Bldgs, Improv)	-	-	-
Appropriated 27th Pay Roll	-	-	-
Legislative Fund Transfers	-	-	-
IT Project Transfers	-	-	-
Proposed Fund Transfer	-	-	-
Residual Equity Transfer	-	-	-
Transfer Due to Fund Balance Cap	-	-	-
Prior Committed or Obligated Expenditures (no entry for AY)	-	-	-

Agency:	y: Arizona Department of Agriculture				
Fund:	AH2374	Livestock Operator Fire and Flood Assistance Fur	ıd		
Non-	Appropriated	27th Pay Roll	-	-	-
Non-Appr	opriated Exp	enditure Total:	134.3	3,174.0	3,174.0
Non-Appr	opriated FTE	:	1.4	1.4	1.4

Agency: Arizona Department of Agriculture

Fund: AH2378 Livestock and Crop Conservation Fund

Revenues are received from prior deposits from the General Fund and used for providing grants for agricultural and grazing conservation management.

Cash Flow Summary	FY 2024 Actuals	FY 2025 Estimate	FY 2026 Request
Beginning Balance	208.9	215.3	109.2
Revenue (from Revenue Schedule)	8.9	6.0	3.0
Total Available	217.7	221.3	112.2
Total Appropriated Disbursements	-	-	-
Total Non-Appropriated Disbursements	2.5	112.1	112.1
Balance Forward to Next Year	215.3	109.2	0.1

Explanation for Negative Ending Balance(s): Arizona Department of Agriculture

Expenditure Categories	FY 2024 Actuals	FY 2025 Estimate	FY 2026 Request
Personal Services		-	-
Employee Related Expenditures	-	-	-
Professional & Outside Services	-	-	-
Travel In-State	-	-	-
Travel Out-Of-State	-	-	-
Food	-	-	-
Aid To Organizations & Individuals	-	-	-
Other Operating Expenditures	-	-	-
Equipment	-	-	-
Capital Outlay	-	-	-
Capital Equipment	-	-	-
Non-Capital Equipment	-	-	-
Debt Service	-	-	-
Cost Allocation & Indirect Costs	-	-	-
Transfers-Out	<u>-</u>	<u>-</u>	<u>-</u>
Appropriated Expenditure Sub-Total:		_	
Non-Lapsing Authority from Prior Years	-	-	-
Administrative Adjustments	-	-	-
Capital Projects (Land, Bldgs, Improv)	-	-	-
Appropriated 27th Pay Roll	-	-	-
Legislative Fund Transfers	-	-	-
IT Project Transfers	-	-	-

Agency	<i>r</i> :	Arizona [	Department	of A	ariculture
, 1901101	•	,zoa .	50 pai (111011)	O. 7 1	grioartaro

Fund:	AH2378 Livestock and Crop Conservation Fund			
Prop	posed Fund Transfer	-	-	-
Res	sidual Equity Transfer	-	-	-
Trar	nsfer Due to Fund Balance Cap	-	-	-
Prio	or Committed or Obligated Expenditures (no entry for AY)	-	-	-
Non	n-Appropriated 27th Pay Roll	-	-	-
Appropri	iated Expenditure Total:	-	-	-
Appropri	iated FTE	_	_	_

Expenditure Categories	FY 2024 Actuals	FY 2025 Estimate	FY 2026 Request
Personal Services	0.7	0.8	0.8
Employee Related Expenditures	0.2	0.3	0.3
Professional & Outside Services	-	0.1	0.1
Travel In-State	-	2.0	2.0
Travel Out-Of-State	-	-	-
Food	-	-	-
Aid To Organizations & Individuals	-	105.0	105.0
Other Operating Expenditures	1.5	3.9	3.9
Equipment	-	-	-
Capital Outlay	-	-	-
Capital Equipment	-	-	-
Non-Capital Equipment	-	-	-
Debt Service	-	-	-
Cost Allocation & Indirect Costs	-	-	-
Transfers-Out			
Non-Appropriated Expenditure Sub-Total:	2.5	112.1	112.1
Non-Lapsing Authority from Prior Years	-	-	-
Administrative Adjustments	-	-	-
Capital Projects (Land, Bldgs, Improv)	-	-	-
Appropriated 27th Pay Roll	-	-	-
Legislative Fund Transfers	-	-	-
IT Project Transfers	-	-	-
Proposed Fund Transfer	-	-	-
Residual Equity Transfer	-	-	-
Transfer Due to Fund Balance Cap	-	-	-
Prior Committed or Obligated Expenditures (no entry for AY)	-	-	-

Agency:	!	Arizona Department of Agriculture			
Fund:	AH2378	Livestock and Crop Conservation Fund			
Non	-Appropriated	27th Pay Roll	-	-	-
Non-App	ropriated Exp	penditure Total:	2.5	112.1	112.1
Non-App	ropriated FTE	<u> </u>	-	-	-

Agency: Arizona Department of Agriculture

Fund: AH2436 Agriculture Administrative Support Fund

Revenues are received from the Agricultural Employment Relations Board (AERB), Arizona Citrus Research Council, Arizona Grain Research and Promotion Council, and Arizona Iceberg Lettuce Research Council based on negotiated interagency agreements and used for costs incurred by the Department in providing administrative support to the AERB and commodity councils.

Cash Flow Summary	FY 2024 Actuals	FY 2025 Estimate	FY 2026 Request
Beginning Balance	64.4	63.0	54.3
Revenue (from Revenue Schedule)	40.3	40.3	40.3
Total Available	104.7	103.3	94.6
Total Appropriated Disbursements	-	-	-
Total Non-Appropriated Disbursements	41.7	49.0	49.0
Balance Forward to Next Year	63.0	54.3	45.6

Explanation for Negative Ending Balance(s): Arizona Department of Agriculture

Expenditure Categories	FY 2024 Actuals	FY 2025 Estimate	FY 2026 Request
Personal Services	-	-	-
Employee Related Expenditures	-	-	-
Professional & Outside Services	-	-	-
Travel In-State	-	-	-
Travel Out-Of-State	-	-	-
Food	-	-	-
Aid To Organizations & Individuals	-	-	-
Other Operating Expenditures	-	-	-
Equipment	-	-	-
Capital Outlay	-	-	-
Capital Equipment	-	-	-
Non-Capital Equipment	-	-	-
Debt Service	-	-	-
Cost Allocation & Indirect Costs	-	-	-
Transfers-Out	<u>-</u> _	<u>-</u> _	
Appropriated Expenditure Sub-Total:	-	-	-
Non-Lapsing Authority from Prior Years	-	-	-
Administrative Adjustments	-	-	-
Capital Projects (Land, Bldgs, Improv)	-	-	-
Appropriated 27th Pay Roll	-	-	-
Legislative Fund Transfers	-	-	-

Agency: Arizona Department of Agriculture

Fund:	AH2436 Agriculture Administrative Support Fund			
IT P	roject Transfers	-	-	-
Prop	posed Fund Transfer	-	-	-
Resi	idual Equity Transfer	-	-	-
Tran	nsfer Due to Fund Balance Cap	-	-	-
Prio	r Committed or Obligated Expenditures (no entry for AY)	-	-	-
Non	-Appropriated 27th Pay Roll	-	-	-
Appropri	ated Expenditure Total:	-	-	-
Appropri	ated FTE	-	-	_

Expenditure Categories	FY 2024 Actuals	FY 2025 Estimate	FY 2026 Request
Personal Services	27.9	30.6	30.6
Employee Related Expenditures	8.7	10.1	10.1
Professional & Outside Services	-	-	-
Travel In-State	1.7	3.5	3.5
Travel Out-Of-State	-	-	-
Food	-	-	-
Aid To Organizations & Individuals	-	-	-
Other Operating Expenditures	3.3	4.8	4.8
Equipment	-	-	-
Capital Outlay	-	-	-
Capital Equipment	-	-	-
Non-Capital Equipment	-	-	-
Debt Service	-	-	-
Cost Allocation & Indirect Costs	-	-	-
Transfers-Out			
Non-Appropriated Expenditure Sub-Total:	41.7	49.0	49.0
Non-Lapsing Authority from Prior Years	-	-	-
Administrative Adjustments	-	-	-
Capital Projects (Land, Bldgs, Improv)	-	-	-
Appropriated 27th Pay Roll	-	-	-
Legislative Fund Transfers	-	-	-
IT Project Transfers	-	-	-
Proposed Fund Transfer	-	-	-
Residual Equity Transfer	-	-	-
Transfer Due to Fund Balance Cap	-	-	-

Agency:		Arizona Department of Agriculture			
Fund:	AH2436	Agriculture Administrative Support Fund			
Prior	Committed o	Obligated Expenditures (no entry for AY)	-	-	-
Non-	Appropriated	27th Pay Roll	-	-	-
Non-Appr	opriated Exp	enditure Total:	41.7	49.0	49.0
Non-Appr	opriated FTE		0.4	0.4	0.4

Agency: Arizona Department of Agriculture

Fund: AH2458 Commodity Promotion Fund

Revenues are received from fees for the issuance of certificates of free sale, which are documents that authenticate that a commodity is generally and freely sold in domestic channels of trade, and used for supporting the Arizona Grown program, which fosters the production and consumption of Arizona agricultural products domestically and abroad.

Cash Flow Summary	FY 2024 Actuals	FY 2025 Estimate	FY 2026 Request
Beginning Balance	27.9	28.0	28.1
Revenue (from Revenue Schedule)	5.1	5.1	5.1
Total Available	33.0	33.1	33.2
Total Appropriated Disbursements	-	-	-
Total Non-Appropriated Disbursements	5.0	5.0	5.0
Balance Forward to Next Year	28.0	28.1	28.2

Explanation for Negative Ending Balance(s): Arizona Department of Agriculture

Expenditure Categories	FY 2024 Actuals	FY 2025 Estimate	FY 2026 Request
Personal Services	-	-	_
Employee Related Expenditures	-	-	-
Professional & Outside Services	-	-	-
Travel In-State	-	-	-
Travel Out-Of-State	-	-	-
Food	-	-	-
Aid To Organizations & Individuals	-	-	-
Other Operating Expenditures	-	-	-
Equipment	-	-	-
Capital Outlay	-	-	-
Capital Equipment	-	-	-
Non-Capital Equipment	-	-	-
Debt Service	-	-	-
Cost Allocation & Indirect Costs	-	-	-
Transfers-Out			
Appropriated Expenditure Sub-Total:		<u> </u>	-
Non-Lapsing Authority from Prior Years	-	-	-
Administrative Adjustments	-	-	-
Capital Projects (Land, Bldgs, Improv)	-	-	-
Appropriated 27th Pay Roll	-	-	-
Legislative Fund Transfers	-	-	-
IT Project Transfers	-	-	-

Agency:	Arizona Department of Agriculture	
Agency.	Alizolia Departillelit di Agriculture	

Fund: AH2458 Commodity Promotion Fund			
Proposed Fund Transfer	-	-	-
Residual Equity Transfer	-	-	-
Transfer Due to Fund Balance Cap	-	-	-
Prior Committed or Obligated Expenditures (no entry for AY)	-	-	-
Non-Appropriated 27th Pay Roll	-	-	-
Appropriated Expenditure Total:	-	-	-
Appropriated FTE	<u>-</u>	-	_

Expenditure Categories	FY 2024 Actuals	FY 2025 Estimate	FY 2026 Request
Personal Services	-	-	-
Employee Related Expenditures	-	-	-
Professional & Outside Services	-	-	-
Travel In-State	-	-	-
Travel Out-Of-State	-	-	-
Food	-	-	-
Aid To Organizations & Individuals	-	-	-
Other Operating Expenditures	5.0	5.0	5.0
Equipment	-	-	-
Capital Outlay	-	-	-
Capital Equipment	-	-	-
Non-Capital Equipment	-	-	-
Debt Service	-	-	-
Cost Allocation & Indirect Costs	-	-	-
Transfers-Out	-	-	
Non-Appropriated Expenditure Sub-Total:	5.0	5.0	5.0
Non-Lapsing Authority from Prior Years	-	-	-
Administrative Adjustments	-	-	-
Capital Projects (Land, Bldgs, Improv)	-	-	-
Appropriated 27th Pay Roll	-	-	-
Legislative Fund Transfers	-	-	-
IT Project Transfers	-	-	-
Proposed Fund Transfer	-	-	-
Residual Equity Transfer	-	-	-
Transfer Due to Fund Balance Cap	-	-	-
Prior Committed or Obligated Expenditures (no entry for AY)	-	-	-

Agency:		Arizona Department of Agriculture			
Fund:	AH2458	Commodity Promotion Fund			
Non	-Appropriated	27th Pay Roll	-	-	-
Non-App	ropriated Exp	penditure Total:	5.0	5.0	5.0
Non-App	ropriated FTE	<u> </u>	-	-	-

Agency: Arizona Department of Agriculture

Fund: AH2489 Equine Inspection Fund

Revenues are received from inspection fees for processing ownership and transportation of horses and used for issuance of horse ownership and transportation certificates.

Cash Flow Summary	FY 2024 Actuals	FY 2025 Estimate	FY 2026 Request
Beginning Balance	1.2	1.4	1.6
Revenue (from Revenue Schedule)	0.2	0.2	0.2
Total Available	1.4	1.6	1.8
Total Appropriated Disbursements	-	-	-
Total Non-Appropriated Disbursements	-	-	-
Balance Forward to Next Year	1.4	1.6	1.8

Explanation for Negative Ending Balance(s):

Arizona Department of Agriculture

Expenditure Categories	FY 2024 Actuals	FY 2025 Estimate	FY 2026 Request
Personal Services	-	-	-
Employee Related Expenditures	-	-	-
Professional & Outside Services	-	-	-
Travel In-State	-	-	-
Travel Out-Of-State	-	-	-
Food	-	-	-
Aid To Organizations & Individuals	-	-	-
Other Operating Expenditures	-	-	-
Equipment	-	-	-
Capital Outlay	-	-	-
Capital Equipment	-	-	-
Non-Capital Equipment	-	-	-
Debt Service	-	-	-
Cost Allocation & Indirect Costs	-	-	-
Transfers-Out	<u>-</u>	-	
Appropriated Expenditure Sub-Total:	<u> </u>		-
Non-Lapsing Authority from Prior Years	-	-	-
Administrative Adjustments	-	-	-
Capital Projects (Land, Bldgs, Improv)	-	-	-
Appropriated 27th Pay Roll	-	-	-
Legislative Fund Transfers	-	-	-
IT Project Transfers	-	-	-

Agency:	Arizona Department of Agriculture	

Fund:	AH2489	Equine Inspection Fund			
Prop	oosed Fund T	ransfer	-	-	-
Res	idual Equity T	ransfer	-	-	-
Trar	nsfer Due to F	und Balance Cap	-	-	-
Prio	r Committed o	or Obligated Expenditures (no entry for AY)	-	-	-
Non	-Appropriated	27th Pay Roll	-	-	-
Appropri	ated Expend	iture Total:	-	-	-
Appropri	ated FTE		_	_	_

Expenditure Categories	FY 2024 Actuals	FY 2025 Estimate	FY 2026 Request
Personal Services	-	-	
Employee Related Expenditures	-	-	-
Professional & Outside Services	-	-	-
Travel In-State	-	-	-
Travel Out-Of-State	-	-	-
Food	-	-	-
Aid To Organizations & Individuals	-	-	-
Other Operating Expenditures	-	-	-
Equipment	-	-	-
Capital Outlay	-	-	-
Capital Equipment	-	-	-
Non-Capital Equipment	-	-	-
Debt Service	-	-	-
Cost Allocation & Indirect Costs	-	-	-
Transfers-Out	-	<u>-</u>	
Non-Appropriated Expenditure Sub-Total:	-	-	-
Non-Lapsing Authority from Prior Years	-	-	-
Administrative Adjustments	-	-	-
Capital Projects (Land, Bldgs, Improv)	-	-	-
Appropriated 27th Pay Roll	-	-	-
Legislative Fund Transfers	-	-	-
IT Project Transfers	-	-	-
Proposed Fund Transfer	-	-	-
Residual Equity Transfer	-	-	-
Transfer Due to Fund Balance Cap	-	-	-
Prior Committed or Obligated Expenditures (no entry for AY)	-	-	-

Agency:		Arizona Department of Agriculture			
Fund:	AH2489	Equine Inspection Fund			
Non-	-Appropriated	27th Pay Roll	-	-	-
Non-App	ropriated Exp	enditure Total:	-	-	-
Non-App	ropriated FTE	:	-	-	-

Agency: Arizona Department of Agriculture

Fund: AH2975 Title VI - Coronavirus Relief Fund

Revenue is received from the Federal Coronavirus Aid, Relief, and Economic Security Act (CARES Act) and is used for expenses incurred between March 1, 2020 and December 30, 2020 related to the Coronavirus Disease 2019 (COVID–19) public health emergency.

Cash Flow Summary	FY 2024 Actuals	FY 2025 Estimate	FY 2026 Request
Beginning Balance	-	-	-
Revenue (from Revenue Schedule)	-	-	-
Total Available	-	-	-
Total Appropriated Disbursements	-	-	-
Total Non-Appropriated Disbursements	-	-	-
Balance Forward to Next Year	-	-	-

Explanation for Negative Ending Balance(s):

Arizona Department of Agriculture

Expenditure Categories	FY 2024 Actuals	FY 2025 Estimate	FY 2026 Request
Personal Services	-	-	-
Employee Related Expenditures	-	-	-
Professional & Outside Services	-	-	-
Travel In-State	-	-	-
Travel Out-Of-State	-	-	-
Food	-	-	-
Aid To Organizations & Individuals	-	-	-
Other Operating Expenditures	-	-	-
Equipment	-	-	-
Capital Outlay	-	-	-
Capital Equipment	-	-	-
Non-Capital Equipment	-	-	-
Debt Service	-	-	-
Cost Allocation & Indirect Costs	-	-	-
Transfers-Out	<u> </u>		
Appropriated Expenditure Sub-Total:			
Non-Lapsing Authority from Prior Years	-	-	-
Administrative Adjustments	-	-	-
Capital Projects (Land, Bldgs, Improv)	-	-	-
Appropriated 27th Pay Roll	-	-	-
Legislative Fund Transfers	-	-	-
IT Project Transfers	-	-	-

Agency:		Arizona Department of Agriculture			
Fund:	AH2975	Title VI - Coronavirus Relief Fund			
Prop	osed Fund Tr	ransfer	-	-	-
Resi	dual Equity T	ransfer	-	-	-
Transfer Due to Fund Balance Cap		und Balance Cap	-	-	-
Prior	Committed o	or Obligated Expenditures (no entry for AY)	-	-	-
Non-Appropriated 27th Pay Roll			-	-	-

## **Non-Appropriated Expenditure**

**Appropriated Expenditure Total:** 

**Appropriated FTE** 

Expenditure Categories	FY 2024 Actuals	FY 2025 Estimate	FY 2026 Request
Personal Services	-	-	
Employee Related Expenditures	-	-	-
Professional & Outside Services	-	-	-
Travel In-State	-	-	-
Travel Out-Of-State	-	-	-
Food	-	-	-
Aid To Organizations & Individuals	-	-	-
Other Operating Expenditures	-	-	-
Equipment	-	-	-
Capital Outlay	-	-	-
Capital Equipment	-	-	-
Non-Capital Equipment	-	-	-
Debt Service	-	-	-
Cost Allocation & Indirect Costs	-	-	-
Transfers-Out	-	<u>-</u>	
Non-Appropriated Expenditure Sub-Total:	-	-	-
Non-Lapsing Authority from Prior Years	-	-	-
Administrative Adjustments	-	-	-
Capital Projects (Land, Bldgs, Improv)	-	-	-
Appropriated 27th Pay Roll	-	-	-
Legislative Fund Transfers	-	-	-
IT Project Transfers	-	-	-
Proposed Fund Transfer	-	-	-
Residual Equity Transfer	-	-	-
Transfer Due to Fund Balance Cap	-	-	-
Prior Committed or Obligated Expenditures (no entry for AY)	-	-	-

Agency		Arizona Department of Agriculture			
Fund:	AH2975	Title VI - Coronavirus Relief Fund			
Non	ı-Appropriated	27th Pay Roll	-	-	-
Non-App	ropriated Exp	penditure Total:	-	-	-
Non-Appropriated FTE			-	-	-

Agency: Arizona Department of Agriculture

Fund: AH2985 Coronavirus State and Local Fiscal Recovery Fund

Revenue is received from the American Rescue Plan Act (ARPA) of 2021 and is used for expenses related to addressing, mitigating, and recovering from the ongoing COVID-19 public health crisis.

Cash Flow Summary	FY 2024 Actuals	FY 2025 Estimate	FY 2026 Request
Beginning Balance	-	-	-
Revenue (from Revenue Schedule)	-	-	-
Total Available	-	-	-
Total Appropriated Disbursements	-	-	-
Total Non-Appropriated Disbursements	-	-	-
Balance Forward to Next Year	-	-	-
Evaluation for Negative Ending Polance(s):	Arizona Dopartment	of Agricultura	

Explanation for Negative Ending Balance(s): Arizona Department of Agriculture

## **Appropriated Expenditure**

Expenditure Categories	FY 2024 Actuals	FY 2025 Estimate	FY 2026 Request
Personal Services	-	-	-
Employee Related Expenditures	-	-	-
Professional & Outside Services	-	-	-
Travel In-State	-	-	-
Travel Out-Of-State	-	-	-
Food	-	-	-
Aid To Organizations & Individuals	-	-	-
Other Operating Expenditures	-	-	-
Equipment	-	-	-
Capital Outlay	-	-	-
Capital Equipment	-	-	-
Non-Capital Equipment	-	-	-
Debt Service	-	-	-
Cost Allocation & Indirect Costs	-	-	-
Transfers-Out	<u>-</u>	-	
Appropriated Expenditure Sub-Total:	<u> </u>		-
Non-Lapsing Authority from Prior Years	-	-	-
Administrative Adjustments	-	-	-
Capital Projects (Land, Bldgs, Improv)	-	-	-
Appropriated 27th Pay Roll	-	-	-
Legislative Fund Transfers	-	-	-
IT Project Transfers	-	-	-

Fund:	AH2985	Coronavirus State and Local Fiscal Recovery	Fund		
Pro	oposed Fund Tr	ansfer	-	-	-
Re	sidual Equity Tr	ransfer	-	-	-
Tra	ansfer Due to Fu	und Balance Cap	-	-	-
Pri	or Committed o	r Obligated Expenditures (no entry for AY)	-	-	-
No	n-Appropriated	27th Pay Roll	-	-	-
Approp	riated Expendi	ture Total:	-	-	-
Approp	riated FTE		_	-	_

## **Non-Appropriated Expenditure**

Expenditure Categories	FY 2024 Actuals	FY 2025 Estimate	FY 2026 Request
Personal Services	-	-	-
Employee Related Expenditures	-	-	-
Professional & Outside Services	-	-	-
Travel In-State	-	-	-
Travel Out-Of-State	-	-	-
Food	-	-	-
Aid To Organizations & Individuals	-	-	-
Other Operating Expenditures	-	-	-
Equipment	-	-	-
Capital Outlay	-	-	-
Capital Equipment	-	-	-
Non-Capital Equipment	-	-	-
Debt Service	-	-	-
Cost Allocation & Indirect Costs	-	-	-
Transfers-Out	-		
Non-Appropriated Expenditure Sub-Total:	-		
Non-Lapsing Authority from Prior Years	-	-	-
Administrative Adjustments	-	-	-
Capital Projects (Land, Bldgs, Improv)	-	-	-
Appropriated 27th Pay Roll	-	-	-
Legislative Fund Transfers	-	-	-
IT Project Transfers	-	-	-
Proposed Fund Transfer	-	-	-
Residual Equity Transfer	-	-	-
Transfer Due to Fund Balance Cap	-	-	-
Prior Committed or Obligated Expenditures (no entry for AY)	-	-	-

Agency:		Arizona Department of Agriculture			
Fund:	AH2985	Coronavirus State and Local Fiscal Recovery Fund			
Non-	-Appropriated	27th Pay Roll	-	-	-
Non-Appropriated Expenditure Total:					-
Non-Appropriated FTE			-	-	-

Agency: Arizona Department of Agriculture

Fund: AH3011 Agriculture Designated/Donations Fund

The fund was established to provide a separate accounting, by cost center, for various non-federal fee, grant, or contribution supported programs. These include fees for services of the State Agricultural Laboratory, fees for phytosanitary certifications, interagency agreements, and 5% of Beef Council surcharges.

Cash Flow Summary	FY 2024 Actuals	FY 2025 Estimate	FY 2026 Request
Beginning Balance	1,451.7	1,720.0	998.0
Revenue (from Revenue Schedule)	1,288.1	1,031.3	1,031.3
Total Available	2,739.8	2,751.3	2,029.3
Total Appropriated Disbursements	-	-	-
Total Non-Appropriated Disbursements	1,019.9	1,753.3	1,753.3
Balance Forward to Next Year	1,720.0	998.0	276.0

Explanation for Negative Ending Balance(s):

Arizona Department of Agriculture

### **Appropriated Expenditure**

Expenditure Categories	FY 2024 Actuals	FY 2025 Estimate	FY 2026 Request
Personal Services	-	-	-
Employee Related Expenditures	-	-	-
Professional & Outside Services	-	-	-
Travel In-State	-	-	-
Travel Out-Of-State	-	-	-
Food	-	-	-
Aid To Organizations & Individuals	-	-	-
Other Operating Expenditures	-	-	-
Equipment	-	-	-
Capital Outlay	-	-	-
Capital Equipment	-	-	-
Non-Capital Equipment	-	-	-
Debt Service	-	-	-
Cost Allocation & Indirect Costs	-	-	-
Transfers-Out	-	-	-
Appropriated Expenditure Sub-Total:	-	-	-
Non-Lapsing Authority from Prior Years	-	-	-
Administrative Adjustments	-	-	-
Capital Projects (Land, Bldgs, Improv)	-	-	-
Appropriated 27th Pay Roll	-	-	-
Legislative Fund Transfers	-	-	-
IT Project Transfers	-	-	-

Agency:	Arizona Department of Agriculture
, igonoj.	/ li zona Bopartinont oi / ignoaitare

Fund:	AH3011	Agriculture Designated/Donations Fund			
Prop	oosed Fund T	ransfer	-	-	-
Res	idual Equity T	ransfer	-	-	-
Trar	Transfer Due to Fund Balance Cap			-	-
Prio	r Committed o	or Obligated Expenditures (no entry for AY)	-	-	-
Non	-Appropriated	27th Pay Roll	-	-	-
Appropri	ated Expend	iture Total:	-	-	-
Appropri	ated FTE		_	_	-

## **Non-Appropriated Expenditure**

Expenditure Categories	FY 2024 Actuals	FY 2025 Estimate	FY 2026 Request
Personal Services	455.9	798.0	798.0
Employee Related Expenditures	190.0	314.9	314.9
Professional & Outside Services	-	117.1	117.1
Travel In-State	256.4	15.3	15.3
Travel Out-Of-State	14.7	7.7	7.7
Food	-	-	-
Aid To Organizations & Individuals	-	-	-
Other Operating Expenditures	42.2	375.4	375.4
Equipment	-	-	-
Capital Outlay	-	-	-
Capital Equipment	-	-	-
Non-Capital Equipment	5.2	75.0	75.0
Debt Service	-	-	-
Cost Allocation & Indirect Costs	-	-	-
Transfers-Out	55.6	49.9	49.9
Non-Appropriated Expenditure Sub-Total:	1,019.9	1,753.3	1,753.3
Non-Lapsing Authority from Prior Years	-	-	-
Administrative Adjustments	-	-	-
Capital Projects (Land, Bldgs, Improv)	-	-	-
Appropriated 27th Pay Roll	-	-	-
Legislative Fund Transfers	-	-	-
IT Project Transfers	-	-	-
Proposed Fund Transfer	-	-	-
Residual Equity Transfer	-	-	-
Transfer Due to Fund Balance Cap	-	-	-
Prior Committed or Obligated Expenditures (no entry for AY)	-	-	-

Agency:		Arizona Department of Agriculture			
Fund:	AH3011	Agriculture Designated/Donations Fund			
Non-	Appropriated	27th Pay Roll	-	-	-
Non-Appr	opriated Exp	enditure Total:	1,019.9	1,753.3	1,753.3
Non-Appr	opriated FTE	:	4.2	4.7	4.7

Agency: Arizona Department of Agriculture

Fund: AH9000 Indirect Cost Recovery Fund

Revenues are received from a portion of federal grants and used for administrative expenses associated with the grants.

Cash Flow Summary	FY 2024 Actuals	FY 2025 Estimate	FY 2026 Request
Beginning Balance	558.3	399.9	399.6
Revenue (from Revenue Schedule)	105.7	105.7	105.7
Total Available	664.0	505.6	505.3
Total Appropriated Disbursements	-	-	-
Total Non-Appropriated Disbursements	264.2	106.0	106.0
Balance Forward to Next Year	399.9	399.6	399.3

Explanation for Negative Ending Balance(s):

Arizona Department of Agriculture

## **Appropriated Expenditure**

Expenditure Categories	FY 2024 Actuals	FY 2025 Estimate	FY 2026 Request
Personal Services	-	-	_
Employee Related Expenditures	-	-	-
Professional & Outside Services	-	-	-
Travel In-State	-	-	-
Travel Out-Of-State	-	-	-
Food	-	-	-
Aid To Organizations & Individuals	-	-	-
Other Operating Expenditures	-	-	-
Equipment	-	-	-
Capital Outlay	-	-	-
Capital Equipment	-	-	-
Non-Capital Equipment	-	-	-
Debt Service	-	-	-
Cost Allocation & Indirect Costs	-	-	-
Transfers-Out	<u>-</u>	<u> </u>	-
Appropriated Expenditure Sub-Total:	-		-
Non-Lapsing Authority from Prior Years	-	-	-
Administrative Adjustments	-	-	-
Capital Projects (Land, Bldgs, Improv)	-	-	-
Appropriated 27th Pay Roll	-	-	-
Legislative Fund Transfers	-	-	-
IT Project Transfers	-	-	-
Proposed Fund Transfer	-	-	-

Agency:	Arizona Department of Agriculture
---------	-----------------------------------

Fund:	AH9000	Indirect Cost Recovery Fund			
Resi	idual Equity T	ransfer	-	-	-
Tran	sfer Due to F	und Balance Cap	-	-	-
Prior	r Committed o	or Obligated Expenditures (no entry for AY)	-	-	-
Non-	-Appropriated	27th Pay Roll	-	-	-
Appropri	ated Expend	iture Total:	-	-	-
Appropri	ated FTE		-	-	-

## **Non-Appropriated Expenditure**

Expenditure Categories	FY 2024 Actuals	FY 2025 Estimate	FY 2026 Request	
Personal Services	61.9	62.0	62.0	
Employee Related Expenditures	24.2	24.0	24.0	
Professional & Outside Services	-	-	-	
Travel In-State	157.6	-	-	
Travel Out-Of-State	1.8	-	-	
Food	-	-	-	
Aid To Organizations & Individuals	-	-	-	
Other Operating Expenditures	18.7	20.0	20.0	
Equipment	-	-	-	
Capital Outlay	-	-	-	
Capital Equipment	-	-	-	
Non-Capital Equipment	-	-	-	
Debt Service	-	-	-	
Cost Allocation & Indirect Costs	-	-	-	
Transfers-Out		<u>-</u>		
Non-Appropriated Expenditure Sub-Total:	264.2	106.0	106.0	
Non-Lapsing Authority from Prior Years	-	-	-	
Administrative Adjustments	-	-	-	
Capital Projects (Land, Bldgs, Improv)	-	-	-	
Appropriated 27th Pay Roll	-	-	-	
Legislative Fund Transfers	-	-	-	
IT Project Transfers	-	-	-	
Proposed Fund Transfer	-	-	-	
Residual Equity Transfer	-	-	-	
Transfer Due to Fund Balance Cap	-	-	-	
Prior Committed or Obligated Expenditures (no entry for AY)	-	-	-	
Non-Appropriated 27th Pay Roll	-	-	-	

Agency:		Arizona Department of Agriculture			
Fund:	AH9000	Indirect Cost Recovery Fund			
Non-Appr	opriated Exp	penditure Total:	264.2	106.0	106.0
Non-Appr	opriated FTE		-	-	-

Agency: Arizona Department of Agriculture

Fund: CR2000 Federal Grants Fund

Revenue from federal grants to be used as specified in the grant.

Cash Flow Summary	FY 2024 Actuals	FY 2025 Estimate	FY 2026 Request
Beginning Balance	-	0.0	0.0
Revenue (from Revenue Schedule)	497.1	212.5	212.5
Total Available	497.1	212.5	212.5
Total Appropriated Disbursements	-	-	-
Total Non-Appropriated Disbursements	497.1	212.5	212.5
Balance Forward to Next Year	0.0	0.0	0.0

Explanation for Negative Ending Balance(s):

Arizona Department of Agriculture

## **Appropriated Expenditure**

Expenditure Categories	FY 2024 Actuals	FY 2025 Estimate	FY 2026 Request
Personal Services	-	-	-
Employee Related Expenditures	-	-	-
Professional & Outside Services	-	-	-
Travel In-State	-	-	-
Travel Out-Of-State	-	-	-
Food	-	-	-
Aid To Organizations & Individuals	-	-	-
Other Operating Expenditures	-	-	-
Equipment	-	-	-
Capital Outlay	-	-	-
Capital Equipment	-	-	-
Non-Capital Equipment	-	-	-
Debt Service	-	-	-
Cost Allocation & Indirect Costs	-	-	-
Transfers-Out	<u>-</u> _	<u> </u>	
Appropriated Expenditure Sub-Total:	-	<u> </u>	
Non-Lapsing Authority from Prior Years	-	-	-
Administrative Adjustments	-	-	-
Capital Projects (Land, Bldgs, Improv)	-	-	-
Appropriated 27th Pay Roll	-	-	-
Legislative Fund Transfers	-	-	-
IT Project Transfers	-	-	-
Proposed Fund Transfer	-	-	-

Agency: Arizona Department of Agricultu	ure
---	-----

Fund:	CR2000	Federal Grants Fund			
Res	idual Equity T	ransfer	-	-	-
Trar	nsfer Due to F	und Balance Cap	-	-	-
Prio	r Committed o	or Obligated Expenditures (no entry for AY)	-	-	-
Non	-Appropriated	27th Pay Roll	-	-	-
Appropri	ated Expend	iture Total:	-	-	-
Appropri	ated FTE		-	_	-

## **Non-Appropriated Expenditure**

Expenditure Categories	FY 2024 Actuals	FY 2025 Estimate	FY 2026 Request
Personal Services	362.6	125.0	125.0
Employee Related Expenditures	134.4	62.3	62.3
Professional & Outside Services	-	-	-
Travel In-State	-	9.7	9.7
Travel Out-Of-State	-	-	-
Food	-	-	-
Aid To Organizations & Individuals	-	-	-
Other Operating Expenditures	-	15.5	15.5
Equipment	-	-	-
Capital Outlay	-	-	-
Capital Equipment	-	-	-
Non-Capital Equipment	-	-	-
Debt Service	-	-	-
Cost Allocation & Indirect Costs	-	-	-
Transfers-Out		<u>-</u>	<u>-</u>
Non-Appropriated Expenditure Sub-Total:	497.1	212.5	212.5
Non-Lapsing Authority from Prior Years	-	-	-
Administrative Adjustments	-	-	-
Capital Projects (Land, Bldgs, Improv)	-	-	-
Appropriated 27th Pay Roll	-	-	-
Legislative Fund Transfers	-	-	-
IT Project Transfers	-	-	-
Proposed Fund Transfer	-	-	-
Residual Equity Transfer	-	-	-
Transfer Due to Fund Balance Cap	-	-	-
Prior Committed or Obligated Expenditures (no entry for AY)	-	-	-
Non-Appropriated 27th Pay Roll	-	-	-

Agency: Arizona Department of Agricult		Arizona Department of Agriculture			
Fund:	CR2000	Federal Grants Fund			
Non-Appropriated Expenditure Total:			497.1	212.5	212.5
Non-Appropriated FTE		6.0	5.0	5.0	

Agency: Arizona Department of Agriculture

Fund: CR2013 Cotton Research and Protection Council Fund

Revenues are received from assessments on each bale of cotton, reimbursements for the abatement of nuisance cotton, and penalties, and used for supporting research programs related to cotton production or protection and to provide a program to refund collected fees as an incentive for boll weevil control.

Cash Flow Summary	FY 2024 Actuals	FY 2025 Estimate	FY 2026 Request
Beginning Balance	8,707.4	9,027.2	8,206.6
Revenue (from Revenue Schedule)	3,511.6	4,238.5	4,856.5
Total Available	12,219.0	13,265.7	13,063.1
Total Appropriated Disbursements	-	-	-
Total Non-Appropriated Disbursements	3,191.8	5,059.1	5,059.1
Balance Forward to Next Year	9,027.2	8,206.6	8,004.0

Explanation for Negative Ending Balance(s): Arizona Department of Agriculture

## Appropriated Expenditure

Expenditure Categories	FY 2024 Actuals	FY 2025 Estimate	FY 2026 Request
Personal Services	-	-	-
Employee Related Expenditures	-	-	-
Professional & Outside Services	-	-	-
Travel In-State	-	-	-
Travel Out-Of-State	-	-	-
Food	-	-	-
Aid To Organizations & Individuals	-	-	-
Other Operating Expenditures	-	-	-
Equipment	-	-	-
Capital Outlay	-	-	-
Capital Equipment	-	-	-
Non-Capital Equipment	-	-	-
Debt Service	-	-	-
Cost Allocation & Indirect Costs	-	-	-
Transfers-Out	<u> </u>		
Appropriated Expenditure Sub-Total:			
Non-Lapsing Authority from Prior Years	-	-	-
Administrative Adjustments	-	-	-
Capital Projects (Land, Bldgs, Improv)	-	-	-
Appropriated 27th Pay Roll	-	-	-
Legislative Fund Transfers	-	-	-
IT Project Transfers	-	-	-

Agency:	Arizona Department of Agriculture

Fund:	CR2013	Cotton Research and Protection Council Fun	d		
Prop	oosed Fund Ti	ransfer	-	-	-
Resi	idual Equity T	ransfer	-	-	-
Tran	nsfer Due to F	und Balance Cap	-	-	-
Prio	r Committed c	r Obligated Expenditures (no entry for AY)	-	-	-
Non	-Appropriated	27th Pay Roll	-	-	-
Appropri	ated Expend	ture Total:	-	-	-
Appropri	ated FTE		-	-	_

## **Non-Appropriated Expenditure**

Expenditure Categories	FY 2024 Actuals	FY 2025 Estimate	FY 2026 Request
Personal Services	1,323.9	1,695.0	1,695.0
Employee Related Expenditures	483.9	640.0	640.0
Professional & Outside Services	5.0	168.8	168.8
Travel In-State	3.2	9.0	9.0
Travel Out-Of-State	15.9	30.0	30.0
Food	-	-	-
Aid To Organizations & Individuals	-	-	-
Other Operating Expenditures	1,253.3	1,740.3	1,740.3
Equipment	-	-	-
Capital Outlay	53.3	500.0	500.0
Capital Equipment	24.2	227.5	227.5
Non-Capital Equipment	29.2	48.5	48.5
Debt Service	-	-	-
Cost Allocation & Indirect Costs	-	-	-
Transfers-Out			<u>-</u>
Non-Appropriated Expenditure Sub-Total:	3,191.8	5,059.1	5,059.1
Non-Lapsing Authority from Prior Years	-	-	-
Administrative Adjustments	-	-	-
Capital Projects (Land, Bldgs, Improv)	-	-	-
Appropriated 27th Pay Roll	-	-	-
Legislative Fund Transfers	-	-	-
IT Project Transfers	-	-	-
Proposed Fund Transfer	-	-	-
Residual Equity Transfer	-	-	-
Transfer Due to Fund Balance Cap	-	-	-
Prior Committed or Obligated Expenditures (no entry for AY)	-	-	-

Agency:		Arizona Department of Agriculture			
Fund:	CR2013	Cotton Research and Protection Council Fund			
Non-Appropriated 27th Pay Roll					-
Non-Appropriated Expenditure Total:		3,191.8	5,059.1	5,059.1	
Non-Appr	opriated FTE	:	24.0	26.5	26.5

## **Funding Issue List**

Agency: Arizona Department of Agriculture

FY 2026

Priority	Funding Issue Title	Total FTE	Total Amount	General Fund	Other Appropriated Funds	Non- Appropriated Funds
1	IT Modernization/Cloud Migration	2.0	5,026.2	5,026.2		
2	Animal Services - Livestock Services	4.0	702.9	702.9	-	-
3	Meat and Poultry Inspection Supervisor/Inspector	1.0	164.3	164.3	-	-
4	Procurement Officer	1.0	95.0	95.0	-	-
5	Public Information Officer	1.0	87.0	87.0	-	-
6	Arizona Fresh Produce Industry Food Safety Training	1.0	220.0	220.0	-	-
7	Food Safety Scientist	1.0	127.0	127.0	-	-
	Total:	11.0	6,422.5	6,422.5	-	-

29.41

## **Funding Issue Detail**

Agency:	Arizona Departm	ent of Agriculture			
Issue:	1 IT Modernization	Cloud Migration		Calculated ERE: Uniform Allowance:	67.7
Prog	gram: Administrati	ve Services		1	
Func		d (Appropriated)			
	Expenditure Categories		FY 2026		
FTE	FTE		2.0		
6000	Personal Services		173.5		
6100	Employee Related Expenditures		67.7		
	Subtotal Personal Services and	d ERE	241.2		
6200	Professional & Outside Services		242.7		
7000	Other Operating Expenditures		4,542.3		
		Program/Fund Total:	5,026.2		
Issue:	2 Animal Services	- Livestock Services		Calculated ERE: Uniform Allowance:	97.2
Prog	gram: Animal Dise	ase, Ownership and Welfare P	rotection		
Func		•			
	u. AA1000 General Full	d (Appropriated)			
	Expenditure Categories	d (Appropriated)	FY 2026		
FTE		d (Appropriated)	<b>FY 2026</b> 4.0		
	Expenditure Categories	d (Appropriated)			
6000	Expenditure Categories FTE	d (Appropriated)	4.0		
6000	Expenditure Categories  FTE  Personal Services		4.0		
6000 6100	Expenditure Categories  FTE  Personal Services  Employee Related Expenditures		4.0 182.8 97.3		
6000 6100 6500	Expenditure Categories  FTE  Personal Services  Employee Related Expenditures  Subtotal Personal Services and		4.0 182.8 97.3 280.1		
6000 6100 6500 7000	Expenditure Categories  FTE  Personal Services  Employee Related Expenditures  Subtotal Personal Services and  Travel In-State		4.0 182.8 97.3 280.1 260.0		
FTE 6000 6100 6500 7000 8400 8500	Expenditure Categories  FTE  Personal Services  Employee Related Expenditures  Subtotal Personal Services and  Travel In-State  Other Operating Expenditures		4.0 182.8 97.3 280.1 260.0 77.2		

Date Printed: 9/3/2024 9:52:44 AM

3

**Meat and Poultry Inspection Supervisor/Inspector** 

Issue:

Calculated ERE:

**Uniform Allowance:** 

27.53

## **Funding Issue Detail**

		r unumg issue			
Agency:	Arizo	ona Department of Agriculture			
ssue:	ue: 3 Meat and Poultry Inspection Supervisor/Inspector				
Prog Fund		Animal Products Food Safety and Quality General Fund (Appropriated)	Inspection		
	Expenditure Cate	gories	FY 2026		
FTE	FTE	_	1.0		
6000	Personal Services		67.6		
3100	Employee Related	Expenditures	29.4		
	Subtotal Personal	Services and ERE	97.0		
3500	Travel In-State		60.0		
7000	Other Operating Ex	penditures	7.3		
		Program/Fund Total:	164.3		
ssue:	4 Proc	eurement Officer		Calculated ERE: Uniform Allowance:	29
Prog	gram: A	Administrative Services		omiom Anovance.	
Fund		General Fund (Appropriated)			
	Expenditure Categ	gories	FY 2026		
TE	FTE		1.0		
000	Personal Services		66.0		
3100	Employee Related	Expenditures	29.0		
	Subtotal Personal	Services and ERE	95.0		
		Program/Fund Total:	95.0		

Issue:

5

**Public Information Officer** 

Calculated ERE:

**Uniform Allowance:** 

## **Funding Issue Detail**

Agency	Arizona Department of Agriculture			
Issue:	5 Public Information Officer			
Prog Fun	gram: Administrative Services d: AA1000 General Fund (Appropriated)			
	Expenditure Categories	FY 2026		
FTE	FTE	1.0		
6000	Personal Services	59.5		
6100	Employee Related Expenditures	27.5		
	Subtotal Personal Services and ERE	87.0		
	Program/Fund Total:	87.0		
Issue:	6 Arizona Fresh Produce Industry Food Safety Train	ning	Calculated ERE: Uniform Allowance:	26.8

Program: Fresh Produce Standardization and Inspection

Fund: AA1000 General Fund (Appropriated)

	Expenditure Categories		FY 2026
FTE	FTE		1.0
6000	Personal Services		56.5
6100	Employee Related Expenditures		26.8
	Subtotal Personal Services and ERE		83.3
6200	Professional & Outside Services		107.7
6500	Travel In-State		14.4
7000	Other Operating Expenditures		13.1
8500	Non-Capital Equipment		1.5
	Pr	rogram/Fund Total:	220.0

Issue: 7 Food Safety Scientist Calculated ERE: 30.9

**Uniform Allowance:** 

## **Funding Issue Detail**

Agency:	Arizona Department of Agriculture

Issue: 7 Food Safety Scientist

Program:		State Agricultural Laboratory
Fund:	AA1000	General Fund (Appropriated)

	Expenditure Categories		FY 2026
FTE	FTE		1.0
6000	Personal Services		74.0
6100	Employee Related Expenditures		30.9
	Subtotal Personal Services and ERE		104.9
7000	Other Operating Expenditures		22.1
	_		
	Pr	ogram/Fund Total:	127.0

#### Agency: Arizona Department of Agriculture

#### Issue: 1 IT Modernization/Cloud Migration

#### **Description of Issue:**

AZDA initiated an IT Modernization/Cloud Migration Project in FY 2022 because the Department's current licensing systems, which provide over 200,000 licenses per year, are outdated, present dangerous security risks, are difficult to use, do not adequately support required functions throughout the agency, and are labor-intensive. In FY 2024, the Department selected a preferred vendor service solution from among four responses to our task order. However, the Department was unable to proceed to JLBC in FY 2024 due to an insufficient Automation Projects Fund Appropriation to fund initial implementation and a lack of any secured ongoing funding to support maintenance and operations in FY 2025 and subsequent fiscal years. As such, the licensing system modernization endeavor that was underway is presently on-hold until such time that the Department can procure sufficient one-time implementation costs and proper and sustained ongoing maintenance and operational funding.

Proposal:

AZDA is requesting an additional one-time \$3,000,000 Automation Projects Fund (APF) appropriation for the system implementation plus ongoing maintenance, operations and support costs of \$2,026,200 from the General Fund in order to complete and support this critical IT project that is underway.

Alternatives Considered:

One alternative solution is to outsource both application development and support, and extend the life of the current non-commercial legacy AZDA licensing systems. These options would lock AZDA into developing and maintaining high-cost, custom-built, aging applications; reduce customer satisfaction; and increase AZDA's security vulnerability and risk to unacceptable levels, as many of the current systems are no longer supported by their vendors.

The Department's internal selection committee reviewed a commercial product of lower cost, approximating \$1,027,494 for development, implementation, and the first year of subscription/licensing. This would fit within the \$1,820,540 remaining APF appropriation. It is estimated that ongoing licensing and maintenance costs would be \$1,786,652. It must be considered that this pricing is not best and final, and should include a 3% annual increase to support services. The contractor proposed that their product solution could meet approximately 96% of the Department's requirements. However, the committee and other experts felt this product was not as robust as the preferred vendor's, and would require multiple custom modules to be procured, integrated and maintained.

Impact of Not Funding This Year:

If the Agency does not modernize the licensing system, the Agency will be compromising security and data integrity due in-part to their current systems being custom developed by programmers who are no longer employed by the Agency as well as the programs themselves being developed in software environments that are no longer supported, making them susceptible to known vulnerabilities and exploitations as a matter of "if" not "when".

One impact of not funding this year would be that AZDA would continue to use a centralized licensing system that does not provide the Department the ability to sufficiently provide for the needs of our stakeholders, provide the needed license services which allow our multiple divisions to inspect and regulate licensee activities, consistently capture data in a soft space, and support the creation of measurable outcomes and reports. In short, we will be hindering commerce in ways that impact businesses and communities throughout Arizona

**Statutory Reference:** 

Equipment to be Purchased (if applicable):

Classification of New

Positions:

Senior IT Security Analyst Help Desk Agent

Annualization(s):

Alignment with Agency's Strategic Plan or Statutory Responsibilities: One of the Arizona Department of Agriculture's four multi-year strategic outcomes to reach our vision is: Modernize AZDA's operations (e.g. technology and processes) to improve workflow across all divisions by June 30, 2028. To better fulfill our agency mission, serve our customers, and remain good stewards of our resources, AZDA is committed to implementing modernized systems and procedures for the way we conduct and monitor our work. Outdated IT systems, most crucially, the licensing system, is holding us back from being as effective as we can, in addition to presenting serious security risks.

#### Agency:

#### **Arizona Department of Agriculture**

#### Issue:

#### 1 IT Modernization/Cloud Migration

Impact on Historically Underserved, Marginalized, or Adversely Affected Groups: If not funded, the Agency will continue to utilize legacy licensing applications that do not meet modern IT Security standards and are tethered to antiquated databases, causing integrity issues of the system information. These performance and security issues impact the stakeholders who use AZDA's licensing system, particularly those in remote, rural locations throughout the state, hindering the Governor's vision of "An Arizona for All."

How has feedback been incorporated from groups directly impacted by proposal?: Internal engagement has taken place to determine the right-sizing of our request of ongoing appropriations. Application needs and concerns have been gathered from users, front-line staff and advocacy organizations during and following the project scoping exercise. The agency met with the AZDA Advisory Council on August 23, 2023 to solicit industry feedback regarding their needs and user experience when accessing digital services for their licensing needs. Advisory Council members represent diverse segments of our stakeholders, and most are from remote rural areas of Arizona. Their recommendations are being incorporated into design and implementation decisions.

Description of how this furthers the Governor's priorities:

AZDA's IT improvements support the Governor's blueprint for an Affordable and Thriving Economy and Improved Infrastructure. The following are just a few examples of the 150 types of licenses that the Department issues: commercial devices and statewide service providers in areas as diverse as retailer pricing, fuel content, seed and fertilizer dealers, growers, feed, pesticides, structural and agricultural pesticide applicators, and new livestock brands facilitates efficient, equitable commerce and ensures the health and safety of the public – helping to create "An Arizona for All." We are enacting all Information Technology orders and policies as decreed by the Governor and the Legislature. We are also advocating for improvements as they relate to technology standards and implementation. AZDA IT works to ensure that IT industry best practices are followed and we research tools and support services that will generate cost savings to the state without compromising our quality of service and security. We also collaborate on efforts to increase internet/broadband access in rural areas as this helps the agricultural industry in those underserved areas.

#### Issue:

#### 2 Animal Services - Livestock Services

#### Description of Issue:

The Animal Services Division's Livestock Services program is seeking funding to add four badly needed Animal Health and Welfare Inspector positions to service Arizona's livestock auctions and ranches across the state in response to new disease threats, animal welfare concerns, and increasing industry activity. The new Inspectors will allow us to meet statutory inspection requirements, enhance commerce by providing better service coverage across the state, and provide greater public health and safety through improved animal disease detection and traceability in response to diseases of pressing concern such as Highly Pathogenic Avian Influenza in dairy cattle and some employees, and trichomoniasis, which is having a devastating impact on cattle businesses. With better coverage in rural Arizona counties where assigned inspection areas are expansive, these positions will enhance service and better position AZDA to meet statutorily mandated response times (48 Hours) in support of commerce needs in rural Arizona.

#### Proposal:

We are requesting \$417,300 of ongoing General Funds for personnel and related operational expenses and \$285,600 of one-time General Funds for vehicles and equipment required to perform livestock inspections. The four new Animal Health and Welfare Inspectors will allow us to better facilitate commerce, public health and safety, and provide statutorily-required inspections.

## Alternatives Considered:

With current staffing, we have no viable options to consider for fully implementing essential livestock inspections for ownership, disease, public health and safety, and animal welfare, many mandated by state statute. Periodic inspections may be one viable option where permitted if there are not enough available inspectors, but this will inhibit commerce and degrade the quality of service we provide to the ranching community.

#### Agency:

#### **Arizona Department of Agriculture**

#### Issue:

#### 2 Animal Services - Livestock Services

## Impact of Not Funding This Year:

Increased disease threats, commercial activity, and animal identification requirements from neighboring states require increased capacity of AZDA's livestock inspectors at Arizona's 7 sales yards and other livestock sales events. Without the requested four new Animal Health and Welfare Inspectors that will allow us to better staff Arizona's livestock auctions, we will struggle to provide statutorily-required inspection of outgoing as well as incoming animals to enhance commerce and provide greater animal disease surveillance, detection and traceability. And we would not be able to meet the animal identification and traceability requirements of other states like Texas and New Mexico, and do the mandated branding for slaughter of Trich-infected bulls, thus enforcing the Trich statute and mitigating this threat to Arizona's ranching industry.

Without the additional inspectors being able to help cover rural county needs during the 20-30% of the time they are not needed at the sales yards, we will also continue to struggle providing for pressing needs around the state, allowing us to provide greater livestock inspection coverage in Arizona's rural areas where assigned inspection areas are expansive. This will give us the flexibility to support commerce for underserved rural Arizona counties.

#### **Statutory Reference:**

Several statutes (ARS 3-1331 through ARS 3-1403) mandate state inspection of livestock for ownership and health.

# Equipment to be Purchased (if applicable):

For each new livestock inspector:

\$50,000 - Vehicle (Ford F150 4x4 or equivalent)

\$ 1,400 - Vehicle Radio \$ 5,000 - Laptop/Printer \$15,000 - Horse Trailer

This adds up to a total of \$71,400 per new Animal Health and Welfare Inspector. Multiplied by 4 new inspectors gives a total of \$285,600.

## Classification of New Positions:

Animal Health and Welfare Inspector (four)

#### Annualization(s):

Alignment with Agency's Strategic Plan or Statutory Responsibilities: Several statutes (ARS 3-1331 through ARS 3-1403) mandate state inspection of livestock for ownership and health

The enhanced services these new inspectors can provide for rural economies and public health and safety align with our strategic plan goal of improving AZDA's consumer protection score by 20% by June 30, 2029.

Impact on Historically Underserved, Marginalized, or Adversely Affected Groups: Providing enhanced livestock inspection services at Arizona's livestock auctions and ranches throughout rural Arizona will improve commerce, public health and safety, and animal health in the farthest rural reaches of our state, thus enhancing commerce and resiliency in underserved rural communities, including Tribal producers who sell their animals at the Arizona livestock auctions.

How has feedback been incorporated from groups directly impacted by proposal?: The Department regularly engages with both small and large producers in rural, urban and Tribal communities to understand their needs, solicit feedback and identify opportunities for improvement to ensure all are being provided equitable service and support. The regulated community, including the AZDA Advisory Council, has made very clear that additional livestock inspectors are required to assure reasonable response times across the state in a way that facilitates commerce, public health and safety, and animal welfare.

Description of how this furthers the Governor's priorities:

06 Affordable and Thriving Economy

Inspecting livestock for ownership, health, and disease surveillance at all sale locations throughout the state is paramount for business transactions and the safety of our food source by managing the spread of disease in livestock, which would bring livestock commerce to a standstill and do significant harm to the underserved rural Arizona economy. Not providing proper disease surveillance and detection through inspections can have devastating impacts on commerce in the case of a shutdown or outbreak. The current outbreak of Highly Pathogenic Avian Influenza (HPAI) in dairy cattle and some employees is a vivid example of the need for these services. Adding inspectors would allow us to meet the statutorily-required 48-hour inspection response time and provide necessary support to commerce for rural Arizona communities located in the larger, more expansive counties whose economies rely heavily on the sale of cattle.

### Issue: 3 Meat and Poultry Inspection Supervisor/Inspector

#### Agency: Arizona Department of Agriculture

#### Issue: 3 Meat and Poultry Inspection Supervisor/Inspector

#### Description of Issue:

The Arizona Department of Agriculture's Animal Services Division, Meat and Poultry Program is responsible for performing onsite food safety inspections at meat and poultry establishments located throughout Arizona in order to facilitate commerce and protect the public from food borne illness outbreaks. More than 6,100 onsite inspections were performed in FY 2023. We currently have slaughter facilities wanting to operate more days per week than we are able to accommodate due to a lack of trained inspectors. We also have potential new facilities in southern Arizona seeking official inspection with AZDA that we are not able to provide at this time.

In order to provide and expand this needed service, Arizona's MPI Program must maintain our "At Least Equal To" status with the federal government, as required by our cooperative agreement with USDA. This requires intensive training and supervision of inspectors. AZDA currently has only one supervisor to provide this training and supervision for 13 inspector positions statewide, and new inspectors require 1-2 years of training before they can inspect a processing plant by themselves. A southern Arizona supervisor/inspector position would reduce travel time for USDA-required supervisory oversight and training, resulting in more one-on-one time with staff, and will also provide supplemental inspection coverage in the field, reducing overtime accrual and providing improved customer service.

#### Proposal:

The Arizona Department of Agriculture's Animal Services Division, Meat and Poultry Program is requesting funding to add one new Public Health Sanitarian Supervisor/Inspector position for supervising the southern half of the state and providing additional inspection capacity. This new public health sanitarian supervisor/inspector will allow us to maintain a safe food supply for the people of Arizona by increasing inspection capacity which in turn would benefit commerce by allowing more inspected meat products to be sold by farmers and ranchers in rural areas who are historically denied requests for inspection due to lack of funds and trained inspector staff to provide the required daily coverage. The first year cost would be \$164,300 which includes a one-time charge of \$45,000 for an expansion vehicle. The ongoing cost would be \$119,300 annually.

## Alternatives Considered:

- 1. Continuing with the status quo, whereby new or expanded meat processing facilities could not operate due to lack of inspectors. This would harm the consumers of Arizona, the meat production and packing industries and the meat inspection program.
- 2. Rely on USDA meat inspectors to provide inspections within Arizona. Stakeholders tell us that USDA is more burdensome and less responsive than state inspectors. Unless they plan to ship meat out of state, they much prefer state inspectors.

## Impact of Not Funding This Year:

- 1. Continuing with the status quo, whereby new or expanded meat processing facilities could not operate due to lack of inspectors would harm the consumers of Arizona, the meat production and packing industries, and the meat inspection program.
- 2. Lack of inspection leads to greater risk of food borne illness outbreaks.
- 3. Lack of training and supervision would jeopardize the state inspection program's "At Least Equal To" status with the federal government as required by our cooperative agreement with USDA in order to provide a state meat inspection program.

#### Statutory Reference:

A.R.S. 3-2002, 3-2043, 3-2056 (a), and 3-2081.

Equipment to be Purchased (if applicable):

\$45,000 would be allocated for an additional pickup truck for inspector travel to meat and poultry plants around the state.

Classification of New Positions:

Public Health Sanitarian Supervisor/Inspector

Annualization(s):

Alignment with Agency's Strategic Plan or Statutory Responsibilities: A.R.S. 3-2002, 3-2043, 3-2056 (a), and 3-2081 pertain to the requirement to be inspected/licensed by the state and requiring inspection personnel on site. By adding a second Public Health Sanitarian Supervisor/Inspector, AZDA would be better able to comply with these statutes.

One of our strategic plan's goals is to Improve AZDA's consumer protection score by 20% by June 30, 2029. Sufficient inspection of and outreach to meat and poultry plants would be impactful to the consumer protection that we provide.

Impact on Historically Underserved, Marginalized, or Adversely Affected Groups: This request will make inspections that allow for commerce and food safety in rural areas just as accessible as facilities in urban areas. Rural Arizona counties historically do not receive the same opportunities for official inspection, which is required for meat processing, as the larger populated areas due to their rural locations which limits our ability to provide our services to them. The new supervisor/inspector will give us the funding resources and trained staff to better accommodate these requests.

#### Agency:

#### **Arizona Department of Agriculture**

#### Issue:

#### 3 Meat and Poultry Inspection Supervisor/Inspector

How has feedback been incorporated from groups directly impacted by proposal?: The Department included voices/feedback in the decision-making process from the current supervisor, inspection staff, industry and others. This is one of the highest priorities brought to us from industry contacts, including the AZDA Advisory Council. They are very supportive of adding the additional supervisor/inspector position in southern Arizona.

Description of how this furthers the Governor's priorities:

06 Affordable and Thriving Economy

The COVID pandemic created strong demand for locally produced meat, and rural entrepreneurs stepped up to provide that service, increasing the options available to consumers and the revenue available to Arizona's farmers and ranchers. However, processors in rural areas were hamstrung by a lack of inspection available to allow them to process their animals for sale. More options for slaughter and processing of these products increases the opportunities for them to do so.

MPI provides required inspection of these products and protects public health through regulatory oversight of the meat industry to ensure safe, wholesome and unadulterated meat products for the constituents of Arizona. No establishment with the state meat inspection program has ever had a food borne illness outbreak, so we know that it is effective. But plants are only able to operate to the extent that we can provide inspection services. Fulfilling this budget request will help assure that state government does not hinder private enterprise from providing needed services.

#### Issue:

#### 4 Procurement Officer

#### Description of Issue:

Due to budget cuts in years past, AZDA has not had any dedicated procurement staff for many years, even though the agency has acquired new divisions and grown to around 350 FTE's. Structural Pest Control and Weights and Measures were both folded into AZDA, but the agency did not add positions to handle the increased scale of administrative support needed. We are administering more grant programs than ever before, in support of local food systems.

Our State Agricultural Laboratory (SAL) Director currently serves in the capacity of Chief Procurement Officer for the entire agency. Because the SAL Director has limited capacity to conduct work outside of managing the SAL, procurement activities are delayed and procurement processes throughout the agency are inconsistent and inefficient. Further, the SAL Director is eligible to retire within the next year and this would leave the agency without the proper expertise to continue our procurement efforts effectively, which will delay the acquisition of services and equipment needed to fulfill our responsibilities to our customers and hinder our ability to execute agreements for new grant programs.

#### Proposal:

AZDA requests \$95,000 of ongoing funding to hire a Procurement Officer position because the Department does not currently have dedicated staff for agency procurement. The Procurement Officer would manage agency-wide procurement activities, including developing guidelines, policies, procedures, and training materials for agency procurement processes, as well as developing, negotiating, and administering complex or high-risk contracts, agreements and leases, including intergovernmental and interagency agreements such as new food systems resiliency grant programs, which we are adding as part of Governor Hobbs' focus on equity, resiliency, and Arizona getting its fair share of federal grants.

Alternatives Considered:

The Department could attempt to identify existing staff who can conduct centralized agency procurement activities in addition to their regular duties so that the SAL Director can focus on his significant duties there, but they too would not have the full-time dedication required for this function.

Impact of Not Funding This Year:

If the Department continues to operate without dedicated procurement staff, we will experience the continued delay of procurement activities, inconsistent and inefficient procurement processes, and difficulty implementing new grant programs. AZDA's mission is diverse and complex, with many contracts and cooperative agreements. The future holds potential for even more complex arrangements to bring grants and other funding to Arizona in support of resilient food systems and an affordable, thriving economy. Having a dedicated procurement specialist for the agency will help ensure that agency resources are spent appropriately, all divisions follow proper procedures, and procurement activities are conducted efficiently. Due to the complex and varied nature of the work conducted by the agency, having a dedicated procurement specialist who both understands the needs of agency programs and state procurement best practices will help the agency eliminate waste and move forward value-added mission work. Other agencies of similar size tend to have several procurement staff.

#### Statutory Reference:

#### Agency: Arizona Department of Agriculture

#### Issue: 4 Procurement Officer

Equipment to be Purchased (if applicable):

Classification of New Positions:

Senior Procurement Specialist

Annualization(s):

Alignment with Agency's Strategic Plan or Statutory Responsibilities: AZDA's mission is diverse and complex, with many contracts and cooperative agreements. The future holds potential for even more complex arrangements to bring grants and other funding to Arizona. Having a dedicated procurement professional for the agency will help ensure that agency resources are spent appropriately, all divisions are following proper procedures, and procurement activities are conducted legally and efficiently. Due to the complex and varied nature of the agency, having a procurement specialist who both understands the needs of agency programs and state procurement best practices will help AZDA eliminate waste and accomplish its mission while following state procurement statutes.

Two pillars of AZDA's strategic plan would be positively impacted by a dedicated procurement officer:

- 1. Increase participation in grant programs supporting food system resiliency by 50% by June 30, 2029.
- 2. Modernize AZDA's operations (e.g. technology and processes) to improve workflow across all divisions by June 30, 2029.

Impact on Historically Underserved, Marginalized, or Adversely Affected Groups: Creating a dedicated procurement position would give the agency the capability to develop and monitor practices that promote equity in procurement decisions, and better implement new programs aimed at local resilient food systems in underserved rural and Tribal communities.

How has feedback been incorporated from groups directly impacted by proposal?: As this request impacts the agency's internal operations, feedback was elicited from division directors and staff who manage program procurement activities. The feedback from a staff survey indicated that the top items requested by respondents was a desire for more in-depth and timely guidance on how to conduct procurement activities and more capacity to manage and drive forward larger procurement projects and requests, so that AZDA is not dependent on employees to voluntarily conduct such activities in addition to their regular duties.

Description of how this furthers the Governor's priorities:

Having a strong procurement program is foundational to acquiring and efficiently utilizing resources needed to conduct our mission work that contributes to the health and resiliency of the people of Arizona in a timely manner. By having proper procurement practices in place, we can be better stewards of our resources. We can also better focus our spending on those things that will have the greatest impact on our customers who depend on us for environmental and consumer protection, an affordable and thriving economy, and ensuring a healthy and abundant food supply. Lastly, new federal grant funding can better be obtained and managed by AZDA with appropriate procurement support - making sure that Arizona receives its fair share (or more) of federal funding opportunities.

#### Issue: 5 Public Information Officer

#### **Description of Issue:**

The Arizona Department of Agriculture is requesting funding to hire a Public Information Officer (PIO). Due to past budget cuts, AZDA no longer has a dedicated PIO position. At the same time, our Department has grown with the addition of Structural Pest Control and Weights and Measures, without the addition of key administrative support positions that are normal in an agency our size (~350 FTE's). There are many public health and animal welfare issues that precipitate constant media and FOIA requests. Additionally, there are statutes directing the Department to work on commodity promotion (A.R.S. 3-109.02), and we are adding several new grant programs that require outreach to stakeholder groups across the state, which we do not have the capacity to do.

Currently, our Legislative Liaison/Ombudsman also serves as the Department's PIO. Due to the responsibilities associated with his regular duties, the Legislative Liaison has limited capacity to conduct public information activities. Currently, his PIO focus is on responding to stakeholder contacts, ensuring media requests are addressed, public records requests are distributed to the appropriate division, and posting updates on social media as time allows. Much more is needed.

#### Agency: Arizona Department of Agriculture

#### Issue: 5 Public Information Officer

#### Proposal:

AZDA is requesting ongoing General Fund appropriations of \$87,000 to hire a Public Information Officer (PIO) because the Department does not currently have dedicated staff for public relations and communication. The PIO would manage stakeholder inquiries, public communications, media relations, commodity promotion, and outreach to the public and agricultural community on programs, services, and grant opportunities that the Department provides. Additionally, this position could perform duties of Agency Ombudsman & Custodian of Records, which are now performed on a limited basis by our loaded Legislative Liaison/Public Information Officer.

## Alternatives Considered:

The Department could continue to limit our public information activities to fulfilling media and records requests due to our acting PIO's heavy workload as legislative liaison, PIO, ombudsman, custodian of records and Tribal Liaison. Our Legislative Liaison/Ombudsman/PIO is a key member of the Department's leadership team, and the PIO role hinders his ability to assist the agency's leadership team due to his filling multiple positions.

## Impact of Not Funding This Year:

The Department would continue to limit our public information activities to fulfilling media and records requests only as we are able due to our acting PIO's heavy workload as legislative liaison, ombudsman, custodian of records, Tribal liaison, and several other roles. Without a dedicated PIO we are not able to provide regular, up-to-date information on AZDA services and opportunities such as grants and training to both external customers and internal staff. We also struggle ensuring that the content on the AZDA website is up-to-date and user friendly, providing regular updates of interest to customers on social media and the website, developing and distributing quarterly external and internal newsletters, connecting rural and underserved stakeholders to resources, developing internal policies and training staff on media and public relations procedures and best practices, coordinating with local organizations on food and water resiliency resources, assisting agency divisions with communication and presentation materials, and soliciting regular feedback from the public on how AZDA can support them.

#### **Statutory Reference:**

Equipment to be Purchased (if applicable):

Classification of New Positions:

Public Information Officer III

#### Annualization(s):

Alignment with Agency's Strategic Plan or Statutory Responsibilities: One tenet of our strategic plan states, "Increase participation in grant programs supporting food system resiliency by 50% by June 30, 2029." This relies on good PIO efforts to accomplish.

Having a dedicated Public Information Officer would allow the Department to provide regular, up-to-date information on AZDA services and opportunities to both external customers and internal staff. In addition to fulfilling media and stakeholder requests, this position would be responsible for conducting outreach to the public on program and grant opportunities, ensuring that the content on the AZDA website is up-to-date and user friendly, providing regular updates of interest to customers on social media and the website, developing and distributing quarterly external and internal newsletters, developing internal policies and training staff on media and public relations procedures and best practices, coordinating with local organizations on food and water resiliency resources, assisting agency divisions with communication and presentation materials, and soliciting regular feedback from the public on how AZDA can support them

Impact on Historically Underserved, Marginalized, or Adversely Affected Groups: The Public Information Officer is key to informing stakeholders about the grant and training opportunities that we provide to rural communities and will also serve as the agency's Tribal affairs liaison, ensuring that these communities have information and access to programs that support them.

How has feedback been incorporated from groups directly impacted by proposal?: As part of the strategic planning process, AZDA solicited feedback from both external customers and internal employees, and both groups voiced the need for greater education, information, and communication about the role of AZDA services and programs available to the public. These include grant programs and training opportunities.

#### Agency: **Arizona Department of Agriculture**

#### Issue: 5 **Public Information Officer**

**Description of how** this furthers the Governor's priorities:

The dedicated PIO will play a key role in distributing information and conducting outreach on current multimillion dollar grant programs impacting local food systems, including the Resilient Food Systems Infrastructure (RFSI) grant that the Department is administering for the next four years and the Regional Food Business Centers grant that the Department is involved in as a key partner for the next five years. Further, the Public Information Officer will provide information to the public on training and other resources available to producers, including food safety, pesticide safety, air quality, and enhanced agricultural water efficiency. These contribute to the Governor's priorities of both an Affordable, Thriving Economy and Improving Resilience, Water and the Environment.

#### Issue: Arizona Fresh Produce Industry Food Safety Training

#### Description of Issue:

The AZDA Citrus, Fruit and Vegetable (CFV) Division requests funding to conduct fresh produce food safety training and outreach to smaller farms (less than \$25,000 annual produce sales) that are not covered by food safety training CFV performs with funding from the federal Produce Safety Rule (PSR). In 2011, the federal Food Safety Modernization Act (FSMA) was signed into law and in 2015 the FSMA PSR was finalized. In 2016, AZDA received federal funding for implementation of the PSR. At that time, the AZDA had no on-farm regulatory authority. While the Arizona Department of Health Services has general authority over food products, they also have no on-farm authority for the crops being produced in the state. In August 2019, AZDA gained authority and primacy over the PSR for the State of Arizona, allowing us to respond quickly and appropriately to incidents of foodborne pathogen outbreaks. Under the current PSR funding scope, we are limited to who and what we can train. As a result, these smaller farms are excluded from the PSR training.

AZDA Citrus, Fruit and Vegetable Division requests funding for fresh produce food safety training and outreach to smaller farms (less than \$25,000 annual produce sales) that are not covered by food safety training we perform with funding from the Produce Safety Rule. We estimate that over 2,500 Arizona farms fall into this uncovered category. This request would allow AZDA to utilize \$112,300 of ongoing General Funds for one (1) FTE to coordinate with the University of Arizona and other subject matter experts on training development to provide our industry with current and regionally relevant training and outreach on food safety practices, and then provide the training on an ongoing basis. \$107,700 of one-time General Funds would be used to contract with University of Arizona food safety specialists to develop training modules.

AZDA's CFV considered having Arizona farms and stakeholders fund these training opportunities; but we are aware that Arizona farms are currently facing new economic challenges relating to changing consumer demands since the COVID-19 pandemic, water shortages, rising costs for farm resources, and labor shortages. By providing this opportunity, AZDA hopes to alleviate some of their challenge in developing an educated workforce, with regard to an ever-changing world of food safety science and state/federal food regulations.

Arizona Farmers work to provide the nation with wholesome products and are well trained in agronomy, but the landscape of food safety science and state/federal food regulations is ever changing and developing. Non-compliance with food safety regulations can be criminally punishable and can put producers out of business, resulting in harm to rural economies and large job losses in our rural communities. Not to mention the negative impact to public health. Without this funding, we will not be able to provide critical food safety education to smaller Arizona farms that are currently not served by AZDA food safety training in order to further economic and public health protections for residents of the State of Arizona and the world.

#### **Statutory Reference:**

Equipment to be Purchased (if applicable):

Proposal:

**Alternatives** 

Considered:

Impact of Not

**Funding This Year:** 

Computer and projector for conducting the training sessions.

**Classification of New** Training Officer II Positions:

9/3/2024 9:52:44 AM

Annualization(s):

Alignment with Agency's Strategic **Plan or Statutory** Responsibilities:

Date Printed:

Two pillars of our strategic plan are:

- 1. Improve AZDA's consumer protection score by 20% by June 30, 2029.
- 2. Increase participation in AZDA-sponsored technical training by 20% by June 2025.

By conducting targeted outreach to small & mid-size producers to participate in this new training, we will help reach the two goals above.

#### Agency:

#### **Arizona Department of Agriculture**

#### Issue:

#### 6 Arizona Fresh Produce Industry Food Safety Training

Impact on Historically Underserved, Marginalized, or Adversely Affected Groups: Smaller produce farms, which are often young beginning farmers, veterans or Tribal members, are not treated equitably under the federal Produce Safety Rule. Based on the FDA's PSR farm definition, Arizona has 177 covered farms that can utilize our federally-funded training. But based on 2015 Census Data the USDA National Agricultural Statistics Service reported that Arizona actually has 2,687 total produce farms with food sales, indicating over 2,500 farms that AZDA currently does not have the ability to train on food safety practices. AZDA also licenses 127 produce shippers that are not considered to covered farms by the PSR. Food safety risks do not depend on farm size so neither should the food safety training we provide.

An approved funding request would allow AZDA to fill these gaps and allow us to keep Arizona farms and shippers of all sizes aware of the most current science and best practices for food safety, Lifting some of the burden off Arizona's smaller underserved farms and helping them gain further market access because they have a workforce trained in food safety will enhance the equity of the services we provide.

How has feedback been incorporated from groups directly impacted by proposal?: AZDA works closely with the produce industry and farms of all sizes. Small farms in both urban and rural settings tend to be historically underserved, and we get feedback from them during various training and inspection programs that allow us to interact in their industry setting. The Legislature established the Citrus, Fruit and Vegetable Advisory Council to support and oversee the current industry-funded Citrus, Fruit and Vegetable Division (CFV). The Citrus, Fruit and Vegetable Advisory Council is comprised of seven specialty crop producers, one at-large small farm, and one fresh produce holder from Santa Cruz County. AZDA also administers the Arizona Leafy Greens Food Safety Committee, representing 99.4% of all Arizona grown leafy greens shipped, which also support efforts by AZDA to provide additional fresh produce food safety training and outreach. The AZDA Citrus, Fruit and Vegetable Division has a long-standing history of public and private partnership with the goal always focused on helping the Arizona produce industry comply with industry practices, and state and federal regulations.

Description of how this furthers the Governor's priorities:

This request addresses the Governor's goals under Education and Affordable and Thriving Economy areas. The training and outreach that would be provided under this funding would further the effort of providing the opportunity to provide the training needed for good paying jobs. The funding would allow us to provide training and training demonstrations that serve as post-secondary education for Arizona's farming workforce. Additionally, the request also falls under public safety by helping to protect public health by way of training the Arizona farming community in food safety principles. This request also serves to meet the mission of the Department "To protect the health and safety of Arizona consumers, advance and support Arizona agriculture, and safequard commerce."

#### Issue:

#### 7 Food Safety Scientist

#### Description of Issue:

The Arizona Department of Agriculture is requesting ongoing funding for an additional food safety scientist. According to data from the Centers for Disease Control National Outbreak Reporting System, there have been 243 foodborne illness outbreaks in Arizona between 2011 and 2021 (latest data available). This includes the largest multistate outbreak in decades linked to E.Coli contamination of romaine lettuce grown in the Yuma agricultural area, which sickened 210 people and resulted in 5 deaths. With our new jurisdiction over responding to foodborne illness outbreaks in Arizona, the Department needs to add an additional food safety scientist to provide needed testing capacity and to achieve the ability to respond to outbreaks as well as aid the industry with outbreak prevention and respond to recent threats like HPAI infection of dairy cattle.

#### Proposal:

AZDA is requesting \$127,000 of ongoing General Fund support for 1 FTE food safety scientist in the State Agricultural Laboratory to provide needed testing capacity and to achieve the ability to respond to outbreaks as well as aid the industry with outbreak prevention and other threats to animal and public health.

## Alternatives Considered:

Continue to allow the federal government to perform testing in response to outbreaks. They have not been quick to respond nor worked very collaboratively to resolve problems and prevent future occurrences, negatively impacting Arizona's fresh produce industry.

Discontinue issuing federal certifications, forcing FDA instead of AZDA to certify the laboratories at Arizona dairy production facilities. That would be likely to hamper commerce and damage Arizona's economy.

#### Agency:

#### **Arizona Department of Agriculture**

#### Issue:

#### 7 Food Safety Scientist

## Impact of Not Funding This Year:

AZDA has come a long way in being ready to respond to future foodborne illness outbreaks resulting from food production. Not having trained laboratory staff located in Arizona and familiar with production practices would greatly damage consumer protection by significantly decreasing the speed of response and testing. AZDA is best suited to provide testing of Arizona's fresh produce, meat and dairy industries. Our inspectors and scientists are familiar with the food production industry in our state and work diligently to not only protect consumers of their products, but also support this component of Arizona's vibrant agricultural industry. Federal response to foodborne illness outbreaks is typically delayed and non-collaborative, negatively impacting public health and the industry's economic impact to Arizona.

#### **Statutory Reference:**

Equipment to be Purchased (if applicable):

Classification of New

Positions:

Alignment with Agency's Strategic Plan or Statutory Responsibilities:

Annualization(s):

Food Safety Scientist

This position is important to achieving AZDA's mission and vision:

Agency Mission: To protect the health and safety of Arizona consumers, advance and support Arizona agriculture, and safeguard commerce.

Agency Vision: Arizona is a leader in providing a safe and abundant food supply in a fair and equitable marketplace that supports a thriving economy and resilient environment.

Impact on Historically Underserved, Marginalized, or Adversely Affected Groups: Arizona agriculture is a major employer of underserved members of our workforce, especially in rural and Tribal parts of the state. For example, in the Yuma area, agriculture provides over 25% of private industry jobs while providing 15% of the county's GDP. Food safety outbreaks damage the industry that provides these jobs. Avoidance and faster recovery from foodborne disease outbreaks keeps the agriculture industry stable for its workforce.

How has feedback been incorporated from groups directly impacted by proposal?: The agriculture industry approached the Department and asked the State Agricultural Laboratory to become a resource for its growers. The Department met with members of the Yuma Fresh Vegetable Association as well as members of the Arizona Leafy Greens Marketing Agreement before pursuing this project. During FY 2022, the laboratory added equipment necessary to perform the needed testing as well as a staff person to lead in attaining and maintaining the necessary third-party accreditation necessary to provide results which can be accepted by federal authorities. These resources would be available to the new food safety scientist as they work to support the agricultural industry across the state.

Description of how this furthers the Governor's priorities:

Of the 7 Hobbs administration blueprint goals, the production of safe food contributes to Resilience, Public Safety, and Human Health as well as an Affordable and Thriving Economy, particularly in the rural and Tribal areas of our state.

## Issue Title: Information Technology (IT) Modernization/Cloud Migration

Issue Number: #1

#### Cost

Automation Projects Fund (One-time additional appropriation) \$ 3,000,000 \$ 2,026,200

Total \$ 5,026,200

#### Summary

AZDA initiated an IT Modernization/Cloud Migration Project in FY 2022 because the Department's current licensing systems, which provide over 200,000 licenses per year, are outdated, present dangerous security risks to the state, are difficult for staff and customers to use, do not adequately support required functions throughout the agency, and are labor-intensive. In FY 2024, the Department selected a preferred vendor service solution from among four responses to our task order. However, the Department was unable to proceed to JLBC in FY 2024 due to an insufficient Automation Fund Appropriation to fund the implementation and a lack of any secured ongoing funding to support maintenance and operations in FY 2025 and subsequent fiscal years. As such, the licensing system modernization endeavor that was underway is presently on-hold until such time that the Department can procure sufficient one-time implementation costs and proper ongoing maintenance and operational funding. AZDA is requesting an additional \$3,000,000 one-time Automation Projects Fund appropriation and ongoing maintenance, operations and support costs of \$2,026,000 from the General Fund in order to complete this critical IT project that was underway.

#### **Background**

In FY 2023, AZDA received a two-year \$2M Automation Projects Fund (APF) appropriation for its IT Modernization/Cloud Migration Project, which has been extended through June 30, 2026. APF funds of \$179,460 were spent in FY 2023 for a consultant to help us develop a scope of work/task order for the licensing system modernization phase of the Project. The task order was issued in October 2023 and four responses were received, from which an internal selection committee selected a preferred vendor solution.

The FY 2026 anticipated combined cost of development, implementation, and one year of licensing/subscription from the contracted vendor is approximately \$4,760,955. This excludes any unknown maintenance and operational expenses which may be in addition to the above price, which is not the best and final offer. However, the vendor estimated that they can meet 99% of the Department's documented requirements. The currently-provisioned one-time Automation Project Fund (APF) allocation of \$1,820,540 is not sufficient to proceed with hiring the preferred contract vendor to develop and implement the project, and will not cover the costs of first-year licensing and subscription. Therefore, an additional \$3,000,000 one-time Automation Projects Fund Appropriation is requested.

An ongoing General Fund appropriation of \$2,026,200 is requested for ongoing maintenance and operations for the licensing system, ongoing contractor support of the system, as well as ongoing funding for two IT support staff added in FY 2024 from the one-time General Fund appropriation for IT. It is fundamental to the success of the agency's centralized licensing model that ongoing maintenance and operations costs and resources be included as part of this request to ensure internal support of the final chosen solution. The \$2,026,200 consists of:

- The Department estimates that the annual ongoing maintenance and operational expenses coupled with the licensing/subscriptions will be approximately \$1,542,300. It should also be considered that the cost of licensing/subscription and any other subsequent ongoing maintenance and operational expenditures will experience an estimated 3% annual increase throughout the life of the software.
- It is general practice in larger IT projects to have a resource dedicated to the post-implementation of a service project to ensure continuity of operations. This estimated cost is \$242,700 annually.
- The continuation of the Senior IT Security Analyst and Help Desk positions, which were added in FY 2024 with funding from the one-time General Fund appropriation, are and will continue to be fundamental to the success of this project and IT's evolving customer service and support model, and contribute to continuous improvement of AZDA functions and customer satisfaction by reducing custom-built and aged applications. In addition, these positions add dedicated support that meets the security policies as governed by the Department of Homeland Security (DOHS) and satisfy the agency's Sunset Audit recommendations. The \$241,200 requested to continue these two positions was recommended in the FY 2025 Executive Budget; however, it was not included in the final FY 2025 budget due to the budget shortfall.

#### **Options Considered**

One alternative solution is to outsource both application development and support, and extend the life of the current non-commercial legacy AZDA licensing systems. These options would lock AZDA into developing and maintaining high-cost, custom-built, aging applications; reduce customer satisfaction; and increase AZDA's security software vulnerability and risk to unacceptable levels, as many of the current systems are no longer supported by their vendors.

The Department's internal committee reviewed a commercial product of lower cost, approximating \$1,027,494 for development, implementation, and the first year of subscription/licensing, which could be covered by the \$1,820,540 remaining APF appropriation. It is estimated that ongoing licensing and maintenance costs would be approximately \$1,783,652. It must be considered that this pricing is not best and final, and should include a 3% annual increase to support services. The vendor proposed that their product could meet approximately 96% of the Department's requirements, requiring some custom solutions. However, the committee and other experts we consulted felt this product was not as robust as the preferred vendor's, and would require multiple custom modules to be procured, integrated and maintained.

### Why is the recommended option the best option?

Moving forward with this recommendation will enable AZDA to continue the Department's IT Modernization/Cloud Migration Project which is already underway - specifically the efforts in process to replace AZDA's outdated, insecure, difficult to use, and labor-intensive licensing software. These systems provide over 200,000 licenses/year and provide key support functions to all divisions of the Department. The outcome of this endeavor will allow AZDA's Centralized Licensing department to enhance their internal processes and output to the industry seeking their services, and aid in phasing out redundant cross-divisional fulfillment.

Based on current systems, specific gaps that AZDA has identified and plans to correct include:

- No or limited fillable web forms
- No or limited integrated payment functionality
- No or limited integration with Google Workspace AZDA's primary office application suite
- No or limited integrated reporting functionality
- No customer portal or self-service functionality
- No or limited automated workflow functionality

AZDA's goals for acquiring and implementing a new system are to:

- Utilize a more secure commercial applications platform
- Centralize its licensing services and cross-train employees
- Enhance service delivery efficiency and effectiveness to the customer community
- Improve internal service management and reporting practices

Successfully delivering a centralized licensing solution will provide the Department the ability to properly provide for the needs of our stakeholders by providing the needed license services which allow our multiple divisions to inspect and regulate licensee activities, consistently capture data in a singular soft space, and support the creation of measurable outcomes and reports.

If the Agency does not modernize the licensing system, the Agency will be compromising security and data integrity due in-part to their current systems being custom developed by programmers who are no longer employed by the Agency as well as the programs themselves being developed in software environments that are no longer supported, making them susceptible to known vulnerabilities and exploitations as a matter of "if" not "when".

There are many custom-built applications and programs used within the Agency to produce licenses and permits. Below is a list of several homegrown, custom-built tools used by the agency today that are running on frameworks/programs that date back to the year 2000 and are no longer supported:

- 1. Office (OFC) Manager: .NET Framework 4.5.2
- 2. Credentials: .NET Framework 4.6.1
- 3. Compliance Tracking Unit (CTU) Tools: Classic ASP 3.0

- 4. Native Plant Permit (NPP): Classic ASP 3.0
- 5. Citrus Fruit and Vegetable (CFV) Licenses: Microsoft (MS) Access 2003
- 6. Animal Services Division (ASD) AZ Entry Permits: MS Access 2003
- 7. Horse Titles: MS Access 2003

Many of our systems rely on Microsoft platforms that no longer receive any fixes or security updates. Credentials and OFC Manager are running on .NET frameworks that reached end of life for support on April 26, 2022. CTU Tools and NPP are using Classic ASP 3.0 which reached end of life for support on December 31, 2021. The MS Access 2003 database used to support the ASD AZ Entry Permits, Horse Titles, and CFV Licensing tool reached end of life for support on April 14, 2009 – over 15 years ago!

There are systems within the Agency that capture Personally Identifiable Information (PII) such as date of birth, social security number, Tax ID, address, telephone number, email address, etc. By not addressing the use of the following outdated and insecure frameworks/programs, the Agency becomes exposed to potentially serious security breaches.

- ASP 3.0: Released in November of 2000
- MS Access 2003: Released in November 2003
- .NET 4.5.2: Released in May of 2014
- .NET 4.6.1: Released in November 2015

#### **Promoting Equitable Outcomes**

- 1. The FY 2024 budget's significant investment in IT was approved in response to the Department having undergone two (2) assessments which expressed the need for technological enhancements to begin Agriculture's journey into the 'IT 21st Century'. One of the assessments pointed to the need for additional overhead resources in order to update the IT support model. Yet the recommendations defined in the assessment regarding overhead had projected support needs beyond the actual maturity and needs of the Agency at the time, and were not accomplished. If not funded in FY 2026, the Agency will be forced to continue utilizing legacy licensing applications that do not meet modern IT Security standards and are tethered to antiquated databases, causing integrity issues of the system information. These security and performance issues impact the stakeholders who use AZDA's licensing system, particularly those in remote, rural locations throughout the state.
- 2. Internal engagement has taken place to determine the right-sizing for our request of ongoing appropriations. Application needs and concerns have been gathered from users, front-line staff and advocacy organizations during and following the project scoping exercise. The agency met with the AZDA Advisory Council on August 23, 2023 to solicit industry feedback regarding their needs and user experience when accessing digital services for their licensing needs. Advisory Council members represent diverse segments of our stakeholders, and most are from remote rural areas of Arizona. Their recommendations are being incorporated into design and implementation decisions as the project proceeds.

#### **Outcomes Supported**

AZDA's IT improvements support the Governor's blueprint for an Affordable and Thriving Economy and Improved Infrastructure. The following are just a few examples of the 150 types of licenses the Department issues: commercial devices and statewide service providers in areas as diverse as retail pricing, fuel content, seed and fertilizer dealers, growers, feed, pesticides, structural and agricultural pesticide applicators, and new livestock brands. Our licensing systems facilitate efficient, equitable commerce and ensure the health and safety of the public – helping to create "An Arizona for All." We are enacting all Information Technology orders and policies as decreed by the Governor and Legislature. We are also advocating for improvements as they relate to technology standards and implementation. AZDA IT works to ensure that IT industry best practices are followed and we research tools and support services that will generate cost savings to the State without compromising our quality of service and security. We also collaborate on efforts to increase internet/broadband access in rural areas as this helps the agricultural industry in those underserved areas.

## Performance Measures that will be used to evaluate the outcome

The following performance measures will be used to evaluate the outcome of the modernized licensing systems and enhanced user experience:

- Reduced license processing time
- Reduced customer service telephone calls
- Reduced processing steps for each licensing type
- Increased percentage of application and renewal types that can be completed online
- Reduced number of applications submitted with missing information
- Increased online access to personal and/or company license data and status
- Enhanced databases that allow for risk-based inspections and reporting

# Issue Title: ANIMAL SERVICES DIVISION-LIVESTOCK SERVICES AUCTION AND STATEWIDE INSPECTION AREA COVERAGE

Issue Number: #2

Cost

General Fund (Ongoing) - 4 Animal Health and Welfare Inspectors \$417,300
General Fund (One-time) - Equipment \$285,600

Total \$ 702,900

#### Summary

The Animal Services Division's Livestock Services program is seeking funding to add four badly needed Animal Health and Welfare Inspector positions to service Arizona's livestock auctions and ranches across the state in response to new disease threats, animal welfare concerns, and increasing industry activity. The new Inspectors will allow us to meet statutory inspection requirements, enhance commerce by providing better service coverage across the state, and provide greater public health and safety through improved animal disease detection and traceability in response to diseases of pressing concern such as Highly Pathogenic Avian Influenza in dairy cattle and some employees, and trichomoniasis, which is having a devastating impact on cattle businesses. With better coverage in rural Arizona counties where assigned inspection areas are expansive, these positions will enhance service and better position AZDA to meet statutorily mandated response times (48 Hours) in support of commerce needs in rural Arizona. We are requesting \$417,300 of ongoing General Fund appropriations for personnel expenses and \$285,600 of one-time General Fund appropriations for vehicles and equipment required to perform livestock inspections.

#### **Background**

Due to new disease threats and increased industry activity, there are ever-increasing demands for AZDA livestock inspectors across the state. Several statutes (ARS 3-1331 through ARS 3-1403) mandate state inspection of livestock for ownership and animal health. Arizona is approximately 113,998 square miles with cattle being raised on close to 26 million acres within state borders. In addition, Arizona is home to nearly 7,000 ranches covering every single county within the state. In the late 1990's there were 79 Animal Health and Welfare Officers/Inspectors. Current staffing consists of only 18 full-time (8 Animal Health and Welfare Officers and 10 Animal Health and Welfare Inspectors) and 4 part-time Animal Health and Welfare Inspectors who are responsible for covering the entire state to provide all types of livestock inspections, from brands and ownership to health, safety, and animal welfare.

Caseloads have been rapidly increasing. On average a livestock inspector completed 885 certified livestock inspections in 2022, an increase over 2019-2021 when they completed an average of 645 Certificates of Inspection. In addition to certificates of inspection, they responded to an average of 565 livestock welfare calls per year and 293 other complaints. This represents a significant increase compared to the average of 465 certified inspections in calendar years 2011-2013.

Furthermore, livestock inspectors responded to 11,002 calls for service in FY 2024 and issued 15,198 Livestock Certificates. They inspected 190,649 head of cattle, 4,073 goats, 2,908 sheep, 520 equine, and 494 swine. In FY 2023 the calls for service included 1,168 livestock welfare calls, 129 reports of missing/theft of livestock and 819 stray livestock. In addition, a total of 919 animals were quarantined during 2023 for entering the state without a Certificate of Veterinary Inspection and/or proper vaccination or identification. This is an increase over 2022 when inspectors responded to 848 livestock welfare calls, 54 missing/theft of livestock, and 485 stray livestock calls. The number of livestock inspected in 2023 increased by 12,717 head of cattle and 227 head of horses over 2022.

As the state's population continues to grow exponentially so does livestock commerce and the role it plays in sustaining Arizona's rural communities. During FY 2024 a total of 2,499 hours of overtime was worked which has increased from FY2023 when 1,557 hours of overtime was worked.

We get regular Industry complaints about long response times for livestock inspectors to get to their ranch in a timely manner – especially in underserved rural communities with long travel times. The Department believes the four additional officers would provide greater service to rural communities by reducing the area each inspector must cover, and it would free livestock officers from covering as many inspection duties. Ultimately, this would support a thriving economy in rural areas of Arizona.

Currently, there are seven livestock auctions operating in the state, where we are required to inspect incoming animals for ownership and disease, as well as outgoing animals to assure animals go to their rightful destination, including mandated slaughter for untested or diseased animals. At present staffing levels, we are unable to provide outgoing inspections at the two largest livestock auctions, and the smaller auctions in remote rural areas of Arizona are often left without needed support, which in turn impacts commerce and health and safety in these underserved communities, including Tribal producers who sell their animals at Arizona's livestock auctions. The two largest livestock auctions sell approximately 1,500-3,500 head of cattle each week and require additional inspectors in order to handle that volume. In calendar year 2023 approximately 61,000 head sold through the Willcox Livestock Auction where we have one inspector. USDA and neighboring states like TX and NM are requiring new forms of animal ID, which we are presently unable to provide.

There are many diseases of concern, including Domestic and Foreign Animal Diseases such as Highly Pathogenic Avian Influenza (HPAI), Tuberculosis, Brucellosis, Trichomoniasis, and Foot & Mouth Disease. HPAI has been infecting not just commercial poultry, but this year is infecting dairy cattle and some dairy employees, prompting animal health, food quality and safety, and human health concerns. Trichomoniasis ("Trich") is a venereal disease of cattle, which is transmitted from cow to cow by infected bulls. This disease severely reduces calf production and is of great concern to Arizona's cattle industry. The State Veterinarian reports that positive Trich tests greatly increased in CY 2023. Inspections are imperative to immediately identify and direct infected cattle to slaughter as required by law, which would prevent the further spread of the disease. Not providing proper surveillance and detection via inspections can have devastating impacts on health and commerce, especially in rural Arizona where those economies heavily rely on the production and sale of cattle.

When the livestock auctions are not operating (approximately 20% of the time), the new inspectors will be able to assist commerce and animal health via livestock inspections throughout Arizona's 15 counties where response times are slow, and assure compliance at other locations where livestock transactions take place, including monthly horse sales in Benson, two large annual horse auctions, three halal slaughter facilities, and domestic and international ports of entry.

#### **Options Considered**

With current staffing, we have no viable options to consider for fully implementing essential livestock inspections for ownership, disease, public health and safety, and animal welfare, many mandated by state statute. Periodic inspections may be one viable option where permitted if there are not enough available inspectors, but this will inhibit commerce and degrade the quality of service we provide to the ranching community.

#### Why is the recommended option the best option?

Hiring four new Animal Health and Welfare Inspectors will allow us to better staff Arizona's livestock auctions, providing statutorily-required inspection of outgoing as well as incoming animals to enhance commerce and provide greater public and animal health and welfare through animal disease surveillance, detection and traceability as threats such as Highly Pathogenic Avian Influenza impacts not just poultry but now dairy cattle and some dairy workers. They will allow Arizona producers to meet the animal identification and traceability requirements for doing business with other states like Texas and New Mexico, and allow our inspectors to do the mandated branding for slaughter of Trich-infected bulls, thus enforcing the Trich statute and mitigating this threat to Arizona's ranching industry.

When inspection services are not needed at the livestock auctions, approximately 20% of the time, the new inspectors will fill in for other pressing needs around the state, allowing us to provide greater livestock inspection coverage in Arizona counties where assigned inspection areas are expansive. This will give us the flexibility to improve coverage to the rural counties and provide needed support to health and commerce for underserved rural Arizona communities.

#### **Promoting Equitable Outcomes**

- Providing enhanced livestock inspection services at Arizona's livestock auctions and ranches
  throughout rural Arizona will improve commerce, public health and safety, and animal health in
  the farthest rural reaches of our state, thus enhancing commerce and resiliency in underserved
  rural communities, including Tribal producers who sell their animals at Arizona livestock
  auctions.
- 2. The Department regularly engages with both small and large producers in rural, urban and Tribal communities to understand their needs, solicit feedback and identify opportunities for improvement to ensure all are being provided equitable service and support. The regulated community, including the AZDA Advisory Council, has made very clear that additional livestock inspectors are required to assure reasonable response times across the state in a way that facilitates commerce, public health and safety, and animal welfare.

#### **Outcomes Supported**

06 Affordable and Thriving Economy

Inspecting livestock for ownership, health, and disease surveillance at all sale locations throughout the state is paramount for business transactions and the safety of our food source by managing the spread of disease in livestock, which would bring livestock commerce to a standstill and do significant harm to the rural Arizona economy. Not providing proper disease surveillance and detection through inspections can have devastating impacts on commerce in the case of a shutdown or outbreak. The current outbreak of Highly Pathogenic Avian Influenza (HPAI) in dairy cattle and some employees is a vivid example of the need for these services. Adding inspectors would allow us to meet the statutorily-required 48-hour inspection response time and provide necessary support to commerce for underserved rural Arizona communities located in the larger, more expansive counties whose economies rely heavily on the sale of cattle.

AZDA's Mission Statement is to protect the health and safety of Arizona consumers, advance and support Arizona agriculture, and safeguard commerce. The Office of the State Veterinarian regulates animal movement into the state to ensure freedom of disease in order to safeguard our livestock and agriculture industries and protect human health via a secure food supply. AZDA conducts follow-up testing for program diseases (brucellosis, tuberculosis, etc.), investigates reports of potential Foreign Animal Diseases or Emerging Disease Threats of high economic consequence and conducts contingency planning and response activities to natural or manmade disasters or disease outbreaks. AZDA relies heavily on Livestock Inspectors and Officers who visually inspect and oversee the transfer of ownership of livestock and verify proper documentation for animal movement. A key component of protecting Arizona's and the nation's livestock industry from the introduction of disease is the verification of documentation for animals moving to a given destination and being able to provide animal disease traceability.

#### Performance Measures that will be used to evaluate the outcome

The new Arizona Department of Agriculture electronic Livestock Inspection system will be able to document daily Certified Inspections completed, welfare calls for service, and criminal cases. This system will generate statistics for each inspector. The HRIS system will track overtime hours. Cases of Highly Pathogenic Avian Influenza (HPAI) and Trichomoniasis will be tracked by the State Veterinarian to see if the additional inspections are mitigating the prevalence of the devastating disease.

# Issue Title: MEAT & POULTRY SUPERVISOR/INSPECTOR

Issue Number: #3

Cost

General Fund (Ongoing)
General Fund (One-time)

\$ 119,300 \$ 45,000

Total

\$ 164,300

#### Summary

AZDA's Animal Services Division, Meat & Poultry Inspection (MPI) is seeking to add one new Public Health Sanitarian Supervisory/Inspector position for supervising the southern half of the state and provide additional inspection capacity. This new public health sanitarian supervisor/inspector will allow us to meet statutory requirements to maintain a safe food supply for the people of Arizona, meet USDA certification requirements, and increase inspection capacity which in turn would benefit commerce and resiliency by allowing more inspected locally-produced meat products to be sold by farmers and ranchers in rural areas whose requests for inspection have historically been denied due to lack of funds and trained inspection staff to provide the required daily coverage. The first-year cost would be \$164,300 which includes a one-time charge of \$45,000 for an expansion vehicle. The ongoing cost would then be \$119,300 annually.

#### Background

In 2023 AZDA inspectors performed more than 6,100 onsite food safety inspections at meat and poultry establishments located throughout Arizona, resulting in over 200,000 miles being driven to uphold the meat inspection requirements in A.R.S. 3-2002, 3-2043, 3-2056(a) and 3-2081. Inspections are in support of commerce, and include verifying an establishment's food safety system is functioning as intended to protect the public from any adulterated product that could result in food borne illness outbreaks related to E. coli 0157:H7 and other pathogens such as non-STECs, Listeria Monocytogenes, Campylobacter and Salmonella. These outbreaks are known to cause illness and/or death.

Slaughter facilities require an inspector to be on-site during all hours of operation. We currently have slaughter facilities wanting to operate more days per week than we are able to provide due to a lack of trained inspectors. We also have potential new facilities in southern Arizona seeking official inspection with AZDA that we are not able to provide at this time.

AZDA currently has only 1 supervisor for 13 inspector positions statewide, and new inspectors require 1-2 years of training before they can inspect a processing plant by themselves. An additional supervisor/inspector position would be responsible for supervising the southern part of the state and the current statewide supervisor would be responsible for supervising the northern part of the state. A southern Arizona supervisor/inspector position would reduce travel time for USDA-required supervisory oversight and training, resulting in more one-on-one time with staff to maintain our

USDA certification that allows inspected facilities to sell their products. The supervisory/inspector position will also provide supplemental inspection coverage in the field, reducing overtime accrual and providing improved customer service.

The new supervisory/inspector position would also aid in retaining our staff by providing more opportunities for employees to move up as these positions open up. The options for internal promotions are severely limited at this time. The northern supervisor would also be able to provide additional inspection coverage as needed, resulting in even more opportunities for inspection at facilities that request it. To date no food borne illness outbreak has ever been reported from a state inspected facility. The MPI program must meet the requirements of Arizona Revised Statutes (Title 3) and maintaining our "At Least Equal To" status with the federal government's Food Safety Inspection Service (USDA-FSIS) as required by our cooperative agreement with them in order to provide a state meat inspection program, which is strongly favored by Arizona's meat producers over a federal inspection program.

#### **Options Considered**

- 1. Continuing with the status quo, whereby new or expanded meat processing facilities in rural areas could not operate due to lack of inspectors. This would harm the consumers of Arizona, the meat production and packing industries, and the meat inspection program.
- 2. Rely on USDA meat inspectors to provide inspections within Arizona. Stakeholders tell us that USDA is more burdensome and less responsive than state inspectors. Unless they plan to ship meat out of state, they much prefer state inspectors.

#### Why is the recommended option the best option?

The demand for inspection of local meat and poultry facilities has outstripped our ability to provide inspections, impacting rural economies and consumer choices. AZDA requests 1 additional public health sanitarian supervisory/inspector position for the MPI program to cover southern Arizona. Due to the large number of inspection staff and the vast area they are responsible for providing daily inspection coverage to, adding a southern Arizona supervisor is the best option to ensure that we continue to meet USDA certifications so that commerce can expand and food safety is maintained. The additional supervisor/inspector position would reduce the possibility that any food safety issues would arise in an establishment by having increased direct contact with each establishment and additional supervisory oversight and training of inspection staff.

#### **Promoting Equitable Outcomes**

1. This request will make inspections that allow for commerce and food safety in rural areas just as accessible as facilities in urban areas. Rural Arizona counties historically do not receive the same opportunities for official inspection, which is required for meat processing, as the larger populated areas due to their rural locations which limits our ability to provide services to them. The new supervisor/inspector will give us the funding resources and trained staff to accommodate these requests.

2. The Department included voices/feedback in the decision-making process from the current supervisor, inspection staff, industry and others. This is one of the highest priorities brought to us from industry contacts, including the AZDA Advisory Council. They strongly support adding the additional supervisor/inspection position in southern Arizona.

#### **Outcomes Supported**

06 Affordable and Thriving Economy

The COVID pandemic created strong demand for locally produced meat, and rural entrepreneurs stepped up to provide that service, increasing the options available to consumers and the revenue available to Arizona's farmers and ranchers. However, processors in rural areas were hamstrung by a lack of inspection available to allow them to process their animals for sale. More options for slaughter and processing of these products increases the opportunities for them to do so. MPI provides required inspection of these products and protects public health through regulatory oversight of the meat industry to ensure safe, wholesome and unadulterated meat products for the constituents of Arizona. No establishment with the state meat inspection program has ever had a food borne illness outbreak, so we know that it is effective. But plants are only able to operate to the extent that we can provide inspection services. Fulfilling this budget request will help assure that state government does not hinder private enterprise from providing needed services.

#### Performance Measures that will be used to evaluate the outcome

Tallying of increases in requested inspection days or new official establishments being granted inspection by the Department will tell us that we are successfully facilitating increased commerce at meat facilities. Reduced overtime hours will be tracked.

Issue Title: Procurement Officer

Issue Number: #4

Cost

General Fund (Ongoing)

\$ 95,000

Total

\$ 95,000

#### Summary

The Arizona Department of Agriculture (AZDA) does not currently have dedicated staff for agency procurement, hindering our ability to administer purchases, grants and contracts in a timely manner. This request is for a Procurement Officer position to manage agency-wide procurement activities, including developing guidelines, policies, procedures, and training materials for agency procurement processes, as well as developing, negotiating, and administering complex or high-risk contracts, agreements and leases, including intergovernmental and interagency agreements such as new food systems resiliency grant programs, which we are adding as part of Governor Hobbs' focus on equity, resiliency, and Arizona getting its fair share of federal grants. AZDA is requesting ongoing general funding for this position that will administratively serve all divisions of the agency.

#### Background

Due to budget cuts in years past, AZDA has not had any dedicated procurement staff for many years, even as the agency has acquired new divisions and grown to around 350 FTE's. Structural Pest Control and Weights and Measures were both folded into AZDA, but the agency did not add positions to handle the increased scale of procurement support needed. We are administering more grant programs than ever before, in support of local food systems.

Our State Agricultural Laboratory (SAL) Director currently serves in the capacity of Chief Procurement Officer for the entire agency. Because the SAL Director has limited capacity to conduct work outside of managing the SAL, procurement activities are delayed and procurement processes throughout the agency are inconsistent and inefficient. This additional workload also means that some lab operations and certifications are delayed. A dedicated procurement officer would spend 100% of their time doing ALL the procurement for the agency and free up the SAL Director to focus on lab services that are important to the public and the Ag industry. The way it is right now, every division and some sections need staff to do procurement work that otherwise could be handled by a dedicated CPO.

Further, the SAL Director is eligible to retire within the next year and this would leave the agency without the proper expertise to continue our procurement efforts effectively, which will further delay the acquisition of services and equipment needed to fulfill our statutory responsibilities to our customers and hinder our ability to execute agreements for new grant programs.

#### **Options Considered**

The Department could attempt to identify existing staff who can conduct centralized agency procurement activities in addition to their regular duties so that the SAL Director can focus on his significant duties there, but they too are overloaded and would not have the full-time dedication required for this function.

#### Why is the recommended option the best option?

AZDA's mission is diverse and complex, with many contracts, cooperative agreements, interagency service agreements, and grant programs. The future holds potential for even more complex arrangements to bring grants and other funding to Arizona in support of resilient food systems and an affordable, thriving economy. Having a dedicated procurement professional for the agency will help ensure that agency resources are spent appropriately, all divisions are following proper procedures, and procurement activities are conducted efficiently. Due to the complex and varied nature of the work conducted by the agency, having a dedicated procurement specialist who both understands the needs of agency programs and state procurement best practices will help the agency eliminate waste and move forward with value-added mission work.

#### **Promoting Equitable Outcomes**

- 1. Creating a dedicated procurement position would give the agency the capacity to develop and monitor practices that promote equity in procurement decisions, and better implement new programs aimed at resilient food systems in underserved rural and Tribal communities.
- 2. As this request impacts the agency's internal operations, feedback was elicited from division directors and staff who manage program procurement activities. The feedback from a staff survey indicated that the top items requested by respondents was a desire for more in-depth and timely guidance on how to conduct procurement activities and more capacity to manage and drive forward larger procurement projects and requests, so that AZDA is not dependent on employees to voluntarily conduct such activities in addition to their regular duties.

#### **Outcomes Supported**

Having a strong procurement program is foundational to acquiring and efficiently utilizing resources needed to conduct our mission work that contributes to the health and resiliency of the people of Arizona in a timely manner. By having proper procurement practices in place, we can be better stewards of our resources. We can also better focus our spending on those things that will have the greatest impact on our customers who depend on us for environmental and consumer protection, an affordable and thriving economy, and ensuring a healthy and abundant food supply. Lastly, new federal grant funding can better be obtained and managed by AZDA with appropriate procurement support - making sure that Arizona receives its fair share (or more) of federal funding opportunities.

#### Performance Measures that will be used to evaluate the outcome

Performance measures will include metrics to track the time to complete the solicitation process, the quality of contracted services, the first pass yield of items submitted to the State Procurement Office (SPO), diversity of suppliers engaged, and/or availability of resources.

Issue Title: Public Information Officer

Issue Number: #5

Cost

General Fund (Ongoing)

Total

\$87,000

\$ 87,000

Summary

The Arizona Department of Agriculture (AZDA) does not currently have dedicated staff for public relations and communication. This request is for a Public Information Officer (PIO) position to manage stakeholder inquiries, public communications, media relations, commodity promotion, and outreach to the public and the agricultural community on programs, services, and grant opportunities that the Department provides. Additionally, this position could perform the duties of Agency Ombudsman & Custodian of Records, which are now performed on a limited basis by our overloaded Legislative Liaison/Public Information Officer. AZDA is requesting ongoing general funding for this position.

#### **Background**

Due to past budget cuts, AZDA no longer has a dedicated PIO position. At the same time, our Department has grown with the addition of Structural Pest Control and Weights and Measures, without the addition of key administrative support positions that are normal in an agency our size (~350 FTE's). There are many public health and animal welfare issues that precipitate constant media and FOIA requests. Additionally, there are statutes directing the Department to work on commodity promotion (A.R.S. 3-109.02), and we are adding several new grant programs that require outreach to stakeholder groups across the state, which we do not have the capacity to do.

One tenet of our strategic plan states, "Increase participation in grant programs supporting food system resiliency by 50% by June 30, 2029." This relies on good PIO efforts to accomplish. Currently, our Legislative Liaison/Ombudsman also serves as the Department's PIO. Due to the responsibilities associated with his regular duties, the Legislative Liaison has limited capacity to conduct public information activities. Currently, his PIO focus is on responding to stakeholder contacts, ensuring media requests are addressed, public records requests are distributed to the appropriate division, and posting updates on social media as time allows. Much more is needed.

#### **Options Considered**

The Department could continue to limit our public information activities to fulfilling media and records requests due to our acting PIO's heavy workload as legislative liaison, PIO, ombudsman, custodian of records and Tribal Liaison. However, this would seriously limit outreach about our new grant programs that will help with resilient rural economies and local food systems. Our Legislative Liaison/Ombudsman/PIO is a key member of the Department's leadership team, and the PIO role hinders his ability to assist the agency's leadership team due to his filling multiple positions.

#### Why is the recommended option the best option?

Having a dedicated PIO would allow the agency to provide regular, up-to-date information on AZDA services and opportunities such as grants and training to both external customers and internal staff. In addition to fulfilling media and stakeholder requests, this position would be responsible for conducting outreach to the public on program and grant opportunities, ensuring that the content on the AZDA website is up-to-date and user friendly, providing regular updates of interest to customers on social media and the website, developing and distributing quarterly external and internal newsletters, connecting rural and underserved stakeholders to resources, developing internal policies and training staff on media and public relations procedures and best practices, coordinating with local organizations on food and water resiliency resources, assisting agency divisions with communication and presentation materials, and soliciting regular feedback from the public on how AZDA can support them.

#### **Promoting Equitable Outcomes**

- The Public Information Officer is key to informing stakeholders about the grant and training
  opportunities that we provide to rural communities and will also serve as the agency's Tribal
  affairs liaison, ensuring that these communities have information and access to programs that
  support them.
- 2. As part of the strategic planning process, AZDA solicited feedback from both external customers and internal employees, and both groups voiced the need for greater education, information, and communication about the role of AZDA and services and programs available to the public. These include grant programs and training opportunities.

#### **Outcomes Supported**

This position will provide information to the public on resources available to producers, including resilient food systems and enhanced agricultural water efficiency. Further, the PIO will play a key role in distributing information and conducting outreach on current multi-million dollar grant programs impacting the infrastructure of local food systems, including the Resilient Food Systems Infrastructure (RFSI) grant that the Department is administering for the next four years and the Regional Food Business Centers grant that the Department is involved in as a key partner for the next five years. These contribute to both an affordable, thriving economy and improving resilience, water and the environment.

### Performance Measures that will be used to evaluate the outcome

Performance measures could include metrics to track the number of entities who apply for or participate in grant opportunities, the number of infrastructure projects implemented as a result of grant involvement, the number of people reached through outreach and educational events, the amount of social media engagement with the Department, and/or website analytics.

# **Issue Title: Arizona Fresh Produce Industry Food Safety Training**

Issue Number: #6

#### Cost

General Fund (Ongoing) \$ 112,300
General Fund (One-time) \$ 107,700

Total \$ 220,000

#### Summary

The AZDA Citrus, Fruit and Vegetable Division requests funding for fresh produce food safety training and outreach to smaller local farms (less than \$25,000 annual produce sales) that are not covered by food safety training we perform with funding from the federal Produce Safety Rule. This request would allow AZDA to utilize \$112,300 of ongoing funding for one (1) FTE to coordinate with the University of Arizona and other subject matter experts on training development to provide our industry with current and regionally relevant training and outreach on food safety practices, and then provide the training on an ongoing basis. \$107,700 of one-time funding would be used to contract with University of Arizona food safety specialists to develop training modules. Both would be from the General Fund.

#### Background

In 2011 the federal Food Safety Modernization Act (FSMA) was signed into law and in 2015 the FSMA Produce Safety Rule (PSR) was finalized. In 2016, AZDA received funding for implementation of the PSR. At that time, AZDA had no on-farm regulatory authority. While AZDHS has general authority over food products they also had no on-farm authority for the crops being produced in the state. In August of 2019, AZDA gained regulatory authority and primacy over the PSR for the State of Arizona, allowing us to respond quickly and appropriately to incidences of foodborne pathogen outbreaks.

In the spring of 2018, prior to AZDA gaining regulatory authority, a devastating outbreak of *E. coli* illness was linked to romaine lettuce grown in the Yuma, AZ area. In November 2018, the FDA announced there were 210 total illnesses, 96 hospitalizations, and 5 deaths which occurred in 36 states as a result of this outbreak. Arizona producers lost tens of millions of dollars and were critical of the FDA's belated and non-collaborative response to the outbreak.

Outbreaks such as this have an extremely detrimental effect on Arizona's economy. In 2015 the University of Arizona conducted a study of the economic contributions of the Arizona leafy greens industry, concluding that the leafy greens industry contributed an estimated \$2 billion to the Arizona economy, with cash receipts from romaine lettuce comprising about 40% of the total contribution. Arizona fresh produce products are shipped throughout the nation and also internationally, providing 90% of winter leafy green vegetables to all of North America. Since the 2018 outbreak, linked to the Yuma growing region, Arizona romaine lettuce production has declined

by about 23.5%. Additionally, in 2011 there was a nationwide outbreak of salmonella in cantaloupes that were grown/shipped from Colorado that significantly impacted Arizona production of cantaloupes. The AZDA has reported a 55% drop in Arizona grown cantaloupes since 2011. These declines have had an adverse effect on Arizona's rural economy and the underserved population that works in rural Arizona.

AZDA food safety training of producers is shown to significantly reduce food safety outbreaks. Under the current Produce Safety Rule funding scope, we are limited as to who and what we can train. The PSR funding only allows us to train the specific requirements of the PSR to farms covered by the regulation. Covered farms are growers, packers, and holders and each is defined by the amount of produce sales and the types of products they produce. We can only train personnel from farms that have over \$25,000 in fresh produce sales annually. These limitations include larger fresh produce shippers/handlers (i.e. Dole Fresh Vegetables, Taylor Farms, Fresh Express) and service providers like irrigators, aerial applicators and soil amendment/crop input producers. However, smaller farms under \$25,000 in annual produce sales are excluded from that training. The Arizona fresh produce industry is far more dynamic than FDA's definition of a farm and our state is recognized as a leader in fresh produce food safety. Maintaining that leadership is important for a thriving economy. Based on the FDA's PSR farm definition, Arizona has 177 covered farms that can utilize our federallyfunded training. But based on 2015 USDA National Agricultural Statistics Service data, Arizona actually has 2,687 total produce farms with food sales, indicating over 2,500 farms that AZDA currently does not have the ability to train on food safety practices. AZDA also licenses 127 produce shippers that are not considered to be covered farms by the PSR.

AZDA would coordinate quarterly special topic trainings on current food safety concerns that also address specific commodity and regional issues. Additional monthly training would be provided on topics such as environmental risk assessments, water quality with basic microbiology included, surface water treatment options that include training on topics like dosing and contact time, total coliforms, soil amendments and crop input risks and additional basic good agriculture practices and safe handling. All topics would be coordinated with UA Cooperative Extension and the AZDA.

AZDA staff is familiar with the Arizona fresh produce industry and on-farm food safety practices, and we work diligently to protect national and international public health in support of a resilient and affordable, thriving economy. At the same time, we understand and try to meet the needs of our fresh produce industry and their contribution to a thriving economy in underserved rural areas. Additionally, we intend to include train-the-trainer and adult education principles to provide additional skills to help them mentor their staff and coworkers. This funding would allow us to continue to protect not only public health but also the Arizona fresh produce industry and its contribution to an affordable and thriving economy by helping Arizona farms develop their workforce through training and outreach that mitigates the food safety threat to Arizona's fresh produce industry.

#### **Options Considered**

AZDA's CFV considered having Arizona farms and stakeholders fund these additional opportunities but we are aware that Arizona farms are currently facing new economic challenges relating to changing consumer demands since the COVID-19 pandemic, water shortages, rising costs for farm resources, and labor shortages. By providing this opportunity, AZDA hopes to alleviate some of their challenge in developing an educated workforce, with regard to an ever-changing world of food safety science and state/federal food regulations.

#### Why is the recommended option the best option?

Arizona Farmers work to provide the nation with wholesome products and are well trained in agronomy, but the landscape of food safety science and state/federal food regulations is ever changing and developing. Non-compliance with food safety regulations can be criminally punishable and can put producers out of business, resulting in harm to rural economies and large job losses in our rural communities. This request will help us provide critical food safety education to smaller Arizona farms that are currently not served by AZDA food safety training in order to further public health protections for residents of the State of Arizona and the world.

#### **Promoting Equitable Outcomes**

1. Smaller produce farms, which are often young beginning farmers, veterans or Tribal members, are not treated equitably under the federal Produce Safety Rule. Based on the FDA's PSR farm definition, Arizona has 177 covered farms that can utilize our federally-funded training. But based on 2015 Census Data, the USDA National Agricultural Statistics Service reported that Arizona actually has 2,687 total produce farms with food sales, indicating over 2,500 farms that AZDA currently does not have the ability to train on food safety practices. AZDA also licenses 127 produce shippers that are not considered to be covered farms by the PSR.

Because of this inequity, AZDA has received food safety training requests that we have not been able to provide. In one instance, we requested additional funding from FDA and were denied. Environmental Risk Assessment Training helps farms assess environmental factors and hazards that could impact the safe production of their crops. Agricultural Water Treatment Training helps farms and farm workers like irrigators, that are limited by their water sources or water quality, treat their water correctly and efficiently. Food safety risks do not depend on farm size so neither should the food safety training we provide.

An approved funding request would allow AZDA to fill these gaps and allow us to keep Arizona farms and shippers of all sizes aware of the most current science and best practices for food safety. Lifting some of the burden off Arizona's smaller underserved farms and helping them gain further market access because they have a workforce trained in food safety will enhance the equity of the services we provide.

2. AZDA works closely with the produce industry and farms of all sizes. Small farms in both urban and rural settings tend to be historically underserved, and we get feedback from them during various training and inspection programs that allow us to interact in their industry setting. The Legislature established the Citrus, Fruit and Vegetable Advisory Council to support and oversee the current industry-funded Citrus, Fruit and Vegetable Division (CFV). The Citrus, Fruit and Vegetable Advisory Council is comprised of seven specialty crop producers, one at-large small farm, and one fresh produce holder from Santa Cruz county. AZDA also administers the Arizona Leafy Greens Food Safety Committee, representing 99.4% of all Arizona grown leafy greens shipped, which also support efforts by AZDA to provide additional fresh produce food safety training and outreach. The AZDA Citrus, Fruit and Vegetable Division has a long-standing history of public and private partnership with the goal always focused on helping the Arizona produce industry comply with industry practices, and state and federal regulations.

#### **Outcomes Supported**

This request addresses the Governor's goals under the Education and Affordable and Thriving Economy areas. The training and outreach that would be provided under this funding would further the effort of providing the **opportunity to provide the training needed for good paying jobs**. The funding would allow us to provide training and demonstrations that serve as **post-secondary education for Arizona's farming workforce**. Additionally, the request also falls under **public safety** by helping to protect public health by way of training the Arizona farming community in food safety principles. This request also serves to meet the mission of the Department, "To protect the health and safety of Arizona consumers, advance and support Arizona agriculture, and safeguard commerce."

Two pillars of our strategic plan are: 1) Improve AZDA's consumer protection score by 20% by June 30, 2029, and 2) Increase participation in AZDA-sponsored technical training by 20% by June 2025. By conducting targeted outreach to small & mid-size producers to participate in this new training, we will help reach these two goals.

#### Performance Measures that will be used to evaluate the outcome

Under the current PSR funding we are required to set and report annual performance measures for PSR training and outreach, so we would provide the same to the Citrus, Fruit and Vegetable Advisory Council and AZDA for their annual report.

The AZDA-CFV will develop a needs assessment survey to be sent to Arizona farms and determine the types of training and outreach that will have the most impact to food safety. We will track the number of topics, participants and farms reached under this funding. Additionally, we will conduct pre and post tests for an evaluation of learning and knowledge increased by the training.

Issue Title: Food Safety Scientist

Issue Number: #7

Cost

General Fund (Ongoing)

\$ 127,000

Total

\$ 127,000

#### Summary

According to data from the Centers for Disease Control National Outbreak Reporting System, there have been 243 foodborne illness outbreaks in Arizona between 2011 and 2021 (latest data available). This includes the largest multistate outbreak in decades linked to E. coli contamination of romaine lettuce grown in the Yuma agricultural area, which sickened 210 people and resulted in 5 deaths. With our new jurisdiction over responding to such outbreaks, AZDA seeks to add an additional food safety scientist to provide needed testing capacity and to achieve the ability to respond to outbreaks as well as aid the industry with outbreak prevention. We are requesting \$127,000 of ongoing general fund support for 1FTE food safety scientist in the State Agricultural Laboratory (SAL).

#### Background

The Yuma, AZ region supplies 90% of all fresh leafy greens to all of North America during the winter growing season, contributing over \$2B to the Arizona economy. In 2018, a nationwide foodborne disease outbreak occurred in romaine lettuce produced in Yuma. At that time, AZDA did not have authority to respond, and the U.S. Food and Drug Administration (FDA) did not perform any onsite testing until months after the outbreak. By that time the growing season had ended, making determination of the cause of the outbreak speculative at best and hard to correct. This seriously damaged the industry and the Yuma economy, and jeopardized public health.

Following this outbreak, the produce industry determined it needed AZDA to provide both routine and emergency testing to help the industry prevent such an event from happening in the future and provide the critical, rapid testing necessary to limit, investigate and recover from an outbreak. Since then, AZDA has attained legal authority to respond to outbreaks and the State Agriculture Laboratory (SAL) will be receiving ISO17025 accreditation during 2024 to enable its results to be recognized as equivalent to FDA, removing reliance on a federal agency for testing and significantly improving response time. Having a trained, full-time scientist will enable the SAL to quickly and fully respond to an outbreak, providing rapid testing with the results needed to support the industry in protecting the public, limiting the outbreak, determining the root cause and recovering public trust in this critical economic engine for Arizona.

The new food safety scientist's responsibility will be all food safety (including pet food) testing and collaboration with industry and university researchers on foodborne pathogen mitigation. This will include testing to assist Arizona growers in producing the safest possible fruit and vegetable

products as well as assisting AZDA to meet the increasing testing demands of meat, poultry and dairy producers. Finally, in the event of an outbreak, this scientist will provide the needed resource to allow AZ to take the lead in testing samples related to the outbreak and eliminate the current dependence on the federal government to quickly respond and mitigate the public health and economic damage.

The SAL has seen several reductions in staffing caused by State budget reductions. In FY2003, the laboratory had a 6.5 FTE reduction in staffing. The laboratory lost an additional 14 FTE during the Great Recession. Several public protection services were eliminated as a result of the cut backs:

- Eliminated brucella abortus testing in cattle and imported zoo animals
- Eliminated plant pathology, botany and entomology lab testing services
- Eliminated testing of meat products for economic adulteration
- Eliminated pesticide and mycotoxin testing of dairy products
- Eliminated antibiotic testing in dairy products except for one Federally required test
- Eliminated pesticide testing in fruits and vegetables

Currently the laboratory has 14 staff, including 4 microbiologists (plus manager), 4 chemists (plus manager), 2 quality assurance persons as well as 1 business manager and the Laboratory Director.

The laboratory was greatly assisted in FY2022 through the provision of \$2.5M in capital equipment funding to replace its obsolete and non-functioning instrumentation and equipment. The average of the scientific equipment was 16.5 years at the beginning of FY22. By the end of the fiscal year, the average age of the equipment was reduced to 2.5 years and the operational efficiency of the equipment went from 57% to 88%. Currently the metrics show the average age of the equipment is 4.4 years with an efficiency of 95%. AZDA cannot overstate the importance of that investment in the scientific infrastructure of the laboratory, and the capabilities it adds. The reduced need for repair and the availability of the equipment has been very valuable. In addition to newer, more stable and operational equipment, the laboratory has also been able to add new technologies to its testing capabilities. Unfortunately, staffing shortages have prevented the laboratory from fully leveraging some of the new technologies. It takes time to learn, validate, document and train in each new technology. The new staff person in this proposal will greatly expand the usage of the existing equipment, leveraging the investment and increasing the capabilities and quality of the testing provided to its customers.

The current AZDA microbiology staffing levels only provide the personnel necessary for testing dairy and meat production at the minimal levels required by the federal government. Staffing shortages caused by staff turnover have been common, forcing the SAL to cover dairy and meat testing utilizing scientists from the chemistry section. This in turn diminishes the testing capabilities and cycle time in the forensic and product quality surveillance samples. Furthermore, FDA is increasing antibiotic residue testing requirements. The current requirement is to test for beta-lactam antibiotics; however, the upcoming requirement is to test for 19 additional antibiotics. Highly

Pathogenic Avian Influenza (HPAI) has also caused the USDA to require additional testing of lactating dairy cattle. Should an Arizona dairy experience an HPAI infection similar to what has recently happened in 13 states (as of August 2024), significant testing will be required in response.

In addition, the new scientist will enable AZDA to support dairy production facilities with laboratories that require federal certification required by the FDA to allow interstate commerce of dairy products. In recent years, the number of production laboratories requiring our assistance has grown to more than 25. FDA certifies SAL scientists to become Laboratory Evaluation Officers (LEOs), which enables AZDA to provide the required certification for the laboratories at the production facilities without federal intervention. AZDA provides training, audits, and proficiency testing for each of the production labs.

Key needs addressed by this additional staff member:

- 1. Provide testing of fruits and vegetables for foodborne pathogens
- 2. Provide food safety surge testing capabilities during the next outbreak and serve on the AZDA Rapid Response Team as a scientific resource
- 3. Provide testing of pet foods for foodborne pathogens
- 4. Provide testing of agricultural waters and soils in support of improving growing procedures
- 5. Provide back-up testing of meat and dairy products for food quality and safety
- 6. Learn, develop and validate new food safety testing technologies gained during the FY22 capital equipment replacement project
- 7. Meet the increased documentation demand necessitated by the lab's ISO17025 Accreditation.

#### **Options Considered**

Continue to rely on the federal government to perform testing in response to outbreaks. They have not been quick to respond nor worked very collaboratively to resolve problems and prevent future occurrences, negatively impacting Arizona's fresh produce industry.

Discontinue issuing federal certifications, forcing FDA instead of AZDA to certify the laboratories at Arizona dairy production facilities. That would be likely to hamper commerce and damage Arizona's economy.

#### Why is the recommended option the best option?

AZDA has come a long way in being ready to respond to future foodborne illness outbreaks resulting from food production. Having a well-equipped lab (accomplished during FY 2022) as well as trained staff located in Arizona and familiar with production practices will greatly enhance consumer protection and protect Arizona's rural economy by significantly increasing the speed of testing. AZDA is best situated to provide testing of Arizona's fresh produce, meat and dairy industries. Our inspectors and scientists are familiar with the food production industry in our state and work diligently to not only protect consumers of their products, but also support this component of Arizona's vibrant agricultural industry. Federal response to foodborne illness outbreaks is typically

delayed and non-collaborative, negatively impacting public health and the industry's economic impact to Arizona.

#### **Promoting Equitable Outcomes**

- 1. Arizona agriculture is a major employer of underserved members of our workforce, especially in rural and Tribal parts of the state. For example, in the Yuma area, agriculture provides over 25% of private industry jobs while providing 15% of the county's GDP. Food safety outbreaks damage the industry that provides these jobs. Avoidance and faster recovery from foodborne disease outbreaks keeps the agriculture industry stable for its workforce.
- 2. The agriculture industry approached the Department and asked the State Agricultural Laboratory to become a resource for its growers. The Department met with members of the Yuma Fresh Vegetable Association as well as members of the Arizona Leafy Greens Marketing Agreement before pursuing this project. During FY 2022, the laboratory added equipment necessary to perform the needed testing as well as a staff person to lead in attaining and maintaining the necessary third-party accreditation necessary to provide results which can be accepted by federal authorities. These resources would be available to the new food safety scientist as they work to support the agricultural industry across the state.

#### **Outcomes Supported**

Of the 7 Hobbs administration blueprint goals, the production of safe food contributes to Resilience, Public Safety, and Human Health as well as an affordable and thriving economy, particularly in the rural areas of our state.

#### Performance Measures that will be used to evaluate the outcome

Projects initiated with Arizona's food industry to mitigate foodborne pathogen outbreaks. Number of samples tested in support of Arizona's fruit and vegetable production industry. Number of all food safety samples tested by the laboratory across all Ag industry sectors. Cycle time of samples submitted in response to an outbreak.

Agency: Arizona Department of Agriculture

Appro	Appropriated Funds		FY 2025 FY 2 FY 2024 Expenditure Fund ed Funds Actuals Plan Iss		FY 2026 Total Request
Program				Issue	Request
		2.047.5	2,194.0	384.3	0.570.0
AHA-1-0	Food Safety and Quality Assurance	2,017.5		304.3	2,578.3
AHA-11-0	Weights and Measures	2,515.9	2,936.5	-	2,936.5
AHA-12-0		-	-	-	-
AHA-3-0	Animal Disease, Ownership and Welfare Protection	3,623.3	3,185.3	702.9	3,888.2
AHA-4-0	Pest Exclusion and Export Services	4,150.5	3,943.6	-	3,943.6
AHA-6-0	Pesticide Compliance and Worker Safety	411.1	335.5	-	335.5
AHA-7-0	Administrative Services	3,359.3	1,922.1	5,208.3	7,130.4
AHA-8-0	State Agricultural Laboratory	1,837.2	1,746.9	127.0	1,873.9
AHA-9-0	Agricultural Consultation and Training	298.2	300.2	-	300.2
	Appropriated Funds Total:	18,213.0	16,564.1	6,422.5	22,986.6
	Expenditure Categories				
	FTE	212.8	212.3	11.0	223.3
	Personal Services	8,960.6	8,681.3	679.9	9,361.2
	Employee Related Expenditures	3,604.3	3,703.1	308.7	4,011.8
	Subtotal Personal Services and ERE	12,564.9	12,384.4	988.6	13,373.0
	Professional & Outside Services	808.3	378.3	350.4	728.7
	Travel In-State	1,638.8	1,515.0	334.4	1,849.4
	Travel Out-Of-State	57.0	87.4	-	87.4
	Aid To Organizations & Individuals	-	-	-	-
	Other Operating Expenditures	2,908.9	2,064.8	4,662.0	6,726.8
	Capital Outlay	-	-	-	-
	Capital Equipment	143.1	45.5	60.0	105.5
	Non-Capital Equipment	81.8	78.7	27.1	105.8
	Transfers-Out	10.2	10.0	-	10.0
	Expenditure Categories Total:	18,213.0	16,564.1	6,422.5	22,986.6

Agency: Arizona Department of Agriculture
---

Non-Appropriated		FY 2024 Actuals	FY 2025 Expenditure Plan	FY 2026 Funding Issue	FY 2026 Total Request
Program					Request
AHA-1-0	Food Safety and Quality Assurance	13,267.1	19,179.8	-	19,179.8
AHA-10-0	Commodity Development and Promotion	3,693.9	5,276.6	_	5,276.6
AHA-11-0	Weights and Measures	-	-	-	-
AHA-12-0	Pest Management	1,344.2	1,533.9	-	1,533.9
AHA-2-0	Non-Food Product Quality Assurance	894.7	1,381.2	-	1,381.2
AHA-3-0	Animal Disease, Ownership and Welfare Protection	642.6	652.3	-	652.3
AHA-4-0	Pest Exclusion and Export Services	1,179.7	1,337.7	-	1,337.7
AHA-5-0	Native Plant and Cultural Resources Protection	195.8	234.6	-	234.6
AHA-6-0	Pesticide Compliance and Worker Safety	299.8	387.0	-	387.0
AHA-7-0	Administrative Services	804.8	1,336.0	-	1,336.0
AHA-8-0	State Agricultural Laboratory	395.4	1,592.0	-	1,592.0
AHA-9-0	Agricultural Consultation and Training	3,193.1	8,416.1	-	8,416.1
	Non-Appropriated Total:	25,911.2	41,327.2	-	41,327.2
	Expenditure Categories				
	FTE	200.0	202.0	-	202.0
	Personal Services	11,079.2	11,863.0	-	11,863.0
	Employee Related Expenditures	4,029.1	4,980.4	-	4,980.4
	Subtotal Personal Services and ERE	15,108.3	16,843.4	-	16,843.4
	Professional & Outside Services	2,371.7	2,774.6	-	2,774.6
	Travel In-State	1,005.0	746.2	-	746.2
	Travel Out-Of-State	96.0	145.1	-	145.1
	Aid To Organizations & Individuals	2,230.2	7,039.6	-	7,039.6
	Other Operating Expenditures	3,898.6	5,164.7	-	5,164.7
	Capital Outlay	63.4	5,800.0	-	5,800.0
	Capital Equipment	72.2	1,315.1	-	1,315.1
	Non-Capital Equipment	259.3	600.4	-	600.4
	Transfers-Out	806.4	898.1	-	898.1
	Expenditure Categories Total:	25,911.2	41,327.2		41,327.2
Arizona Department of Agriculture Total for All Funds:		44,124.2	57,891.3	6,422.5	64,313.8

Appropriated and Non-Appropriated

## Agency: Arizona Department of Agriculture

		FY 2024 Actuals	FY 2025 Expenditure Plan	FY 2025 Funding Issue	FY 2026 Total Request
AHA-1-0	Food Safety and Quality Assurance	15,284.6	21,373.8	384.3	21,758.1
AHA-10-0	Commodity Development and Promotion	3,693.9	5,276.6	-	5,276.6
AHA-11-0	Weights and Measures	2,515.9	2,936.5	-	2,936.5
AHA-12-0	Pest Management	1,344.2	1,533.9	-	1,533.9
AHA-2-0	Non-Food Product Quality Assurance	894.7	1,381.2	-	1,381.2
AHA-3-0	Animal Disease, Ownership and Welfare Protection	4,266.0	3,837.6	702.9	4,540.5
AHA-4-0	Pest Exclusion and Export Services	5,330.2	5,281.3	-	5,281.3
AHA-5-0	Native Plant and Cultural Resources Protection	195.8	234.6	-	234.6
AHA-6-0	Pesticide Compliance and Worker Safety	710.9	722.5	-	722.5
AHA-7-0	Administrative Services	4,164.2	3,258.1	5,208.3	8,466.4
AHA-8-0	State Agricultural Laboratory	2,232.5	3,338.9	127.0	3,465.9
AHA-9-0	Agricultural Consultation and Training	3,491.4	8,716.3	-	8,716.3
Ari	zona Department of Agriculture Total for All Funds:	44,124.2	57,891.3	6,422.5	64,313.8

Agency: Ariz		Arizona Department of Agriculture
Fund:	AA1000	General Fund (Appropriated)

		FY 2024 Actuals	FY 2025 Expenditure Plan	FY 2026 Funding Issue	FY 2026 Total Request
Program	:				
AHA-1-0	Food Safety and Quality Assurance	2,017.5	2,194.0	384.3	2,578.3
AHA-11-0	Weights and Measures	932.6	1,320.8	-	1,320.8
AHA-3-0	Animal Disease, Ownership and Welfare Protection	3,314.4	2,876.7	702.9	3,579.6
AHA-4-0	Pest Exclusion and Export Services	4,150.5	3,943.6	-	3,943.6
AHA-6-0	Pesticide Compliance and Worker Safety	411.1	335.5	-	335.5
AHA-7-0	Administrative Services	3,359.3	1,922.1	5,208.3	7,130.4
AHA-8-0	State Agricultural Laboratory	1,837.2	1,746.9	127.0	1,873.9
AHA-9-0	Agricultural Consultation and Training	298.2	300.2	-	300.2
General Fund (Appropriated) Summary Total:		16,320.7	14,639.8	6,422.5	21,062.3
	Expenditure Categories				
	FTE	192.7	192.2	11.0	203.2
	Personal Services	8,014.8	7,698.6	679.9	8,378.5
	Employee Related Expenditures	3,211.8	3,260.8	308.7	3,569.5
	Subtotal Personal Services and ERE	11,226.6	10,959.4	988.6	11,948.0
	Professional & Outside Services	648.2	103.0	350.4	453.4
	Travel In-State	1,510.1	1,505.0	334.4	1,839.4
	Travel Out-Of-State	39.2	61.4	-	61.4
	Aid To Organizations & Individuals	-	-	-	-
	Other Operating Expenditures	2,713.6	1,880.3	4,662.0	6,542.3
	Capital Outlay	-	-	-	-
	Capital Equipment	101.9	45.5	60.0	105.5
	Non-Capital Equipment	70.9	75.2	27.1	102.3
	Transfers-Out	10.2	10.0	-	10.0
	Expenditure Categories Total:	16,320.7	14,639.8	6,422.5	21,062.3

Agency: Arizona Department of Agricul		Arizona Department of Agriculture
Fund:	AH1239	Agricultural Consulting and Training Fund (Non-Appropriated)

		FY 2024 Actuals	FY 2025 Expenditure Plan	FY 2026 Funding Issue	FY 2026 Total Request
Program	n:				
AHA-9-0	Agricultural Consultation and Training	0.0	4.4	-	4.4
Agri	cultural Consulting and Training Fund (Non- Appropriated) Summary Total:	0.0	4.4	-	4.4
	Expenditure Categories				
	FTE	-	-	-	-
	Personal Services	-	-	-	-
	Employee Related Expenditures	-	-	-	-
	Subtotal Personal Services and ERE	-	-	-	-
	Professional & Outside Services	-	-	-	-
	Travel In-State	-	-	-	-
	Travel Out-Of-State	-	1.4	-	1.4
	Aid To Organizations & Individuals	-	-	-	-
	Other Operating Expenditures	0.0	3.0	-	3.0
	Capital Outlay	-	-	-	-
	Capital Equipment	-	-	-	-
	Non-Capital Equipment	-	-	-	-
	Transfers-Out	-	-	-	-
	Expenditure Categories Total:	0.0	4.4		4.4

Agency:		Arizona Department of Agriculture
Fund:	AH2000	Federal Grants Fund (Appropriated)

	FY 2024 Actuals	FY 2025 Expenditure Plan	FY 2026 Funding Issue	FY 2026 Total Request
Program:				
AHA-12-0 Pest Management	-	-	-	-
Federal Grants Fund (Appropriated) Summary Total:	-	-	-	-
<b>Expenditure Categories</b>				
FTE	-	-	-	-
Personal Services	-	-	-	-
Employee Related Expenditures	-	-	-	-
Subtotal Personal Services and ERE	-	-	-	-
Professional & Outside Services	-	-	-	-
Travel In-State	-	-	-	-
Travel Out-Of-State	-	-	-	-
Aid To Organizations & Individuals	-	-	-	-
Other Operating Expenditures	-	-	-	-
Capital Outlay	-	-	-	-
Capital Equipment	-	-	-	-
Non-Capital Equipment	-	-	-	-
Transfers-Out	-	-	-	-
Expenditure Categories Total:	-			

Agency:		Arizona Department of Agriculture
Fund:	AH2000	Federal Grants Fund (Non-Appropriated)

		FY 2024 Actuals	FY 2025 Expenditure Plan	FY 2026 Funding Issue	FY 2026 Total Request
Program	- :				
AHA-1-0	Food Safety and Quality Assurance	1,395.5	1,575.7	-	1,575.7
AHA-12-0	Pest Management	55.1	33.9	-	33.9
AHA-3-0	Animal Disease, Ownership and Welfare Protection	211.6	170.0	-	170.0
AHA-4-0	Pest Exclusion and Export Services	846.5	986.4	-	986.4
AHA-5-0	Native Plant and Cultural Resources Protection	178.2	206.6	-	206.6
AHA-6-0	Pesticide Compliance and Worker Safety	299.8	387.0	-	387.0
AHA-9-0	Agricultural Consultation and Training	2,484.3	4,452.0	-	4,452.0
	Federal Grants Fund (Non-Appropriated) Summary Total:	5,471.0	7,811.6	-	7,811.6
	Expenditure Categories				
	FTE	19.5	19.5	-	19.5
	Personal Services	1,181.2	1,307.5	-	1,307.5
	Employee Related Expenditures	500.8	664.8	-	664.8
	Subtotal Personal Services and ERE	1,682.0	1,972.3	-	1,972.3
	Professional & Outside Services	520.0	640.7	-	640.7
	Travel In-State	164.9	199.6	-	199.6
	Travel Out-Of-State	16.6	30.9	-	30.9
	Aid To Organizations & Individuals	2,091.7	3,730.6	-	3,730.6
	Other Operating Expenditures	221.4	389.3	-	389.3
	Capital Outlay	-	-	-	-
	Capital Equipment	16.9	-	-	-
	Non-Capital Equipment	6.8	-	-	-
	Transfers-Out	750.8	848.2	-	848.2
	Expenditure Categories Total:	5,471.0	7,811.6	-	7,811.6

Agency:		Arizona Department of Agriculture
Fund:	AH2012	Commercial Feed Fund (Non-Appropriated)

		FY 2024 Actuals	FY 2025 Expenditure Plan	FY 2026 Funding Issue	FY 2026 Total Request
Program	n:				
AHA-2-0	Non-Food Product Quality Assurance	246.1	374.5	-	374.5
AHA-3-0	Animal Disease, Ownership and Welfare Protection	10.4	50.0	-	50.0
AHA-8-0	State Agricultural Laboratory	37.9	540.0	-	540.0
	Commercial Feed Fund (Non-Appropriated) Summary Total:	294.4	964.5	-	964.5
	Expenditure Categories				
	FTE	5.3	5.3	-	5.3
	Personal Services	153.9	260.2	-	260.2
	Employee Related Expenditures	66.4	106.0	-	106.0
	Subtotal Personal Services and ERE	220.3	366.2	-	366.2
	Professional & Outside Services	4.7	8.0	-	8.0
	Travel In-State	6.5	9.5	-	9.5
	Travel Out-Of-State	0.6	4.0	-	4.0
	Aid To Organizations & Individuals	-	25.0	-	25.0
	Other Operating Expenditures	62.4	150.8	-	150.8
	Capital Outlay	-	-	-	-
	Capital Equipment	-	400.5	-	400.5
	Non-Capital Equipment	-	0.5	-	0.5
	Transfers-Out	-	-	-	-
	Expenditure Categories Total:	294.4	964.5		964.5

Agency:		Arizona Department of Agriculture
Fund:	AH2022	State Egg Inspection Fund (Non-Appropriated)

		FY 2024 Actuals	FY 2025 Expenditure Plan	FY 2026 Funding Issue	FY 2026 Total Request
Program	: 				
AHA-1-0	Food Safety and Quality Assurance	1,831.8	2,160.3	-	2,160.3
Sta	ate Egg Inspection Fund (Non-Appropriated) Summary Total:	1,831.8	2,160.3	-	2,160.3
	Expenditure Categories				
	FTE	23.0	23.0	-	23.0
	Personal Services	1,161.8	1,280.0	-	1,280.0
	Employee Related Expenditures	443.5	502.0	-	502.0
	Subtotal Personal Services and ERE	1,605.3	1,782.0	-	1,782.0
	Professional & Outside Services	0.1	150.0	-	150.0
	Travel In-State	116.6	120.0	-	120.0
	Travel Out-Of-State	11.0	12.0	-	12.0
	Aid To Organizations & Individuals	-	-	-	-
	Other Operating Expenditures	87.5	76.3	-	76.3
	Capital Outlay	-	-	-	-
	Capital Equipment	-	-	-	-
	Non-Capital Equipment	11.4	20.0	-	20.0
	Transfers-Out	-	-	-	-
	Expenditure Categories Total:	1,831.8	2,160.3	-	2,160.3

Agency: Arizona Department of Agriculture		Arizona Department of Agriculture
Fund:	AH2050	Pest Management Trust Fund (Non-Appropriated)

		FY 2024 Actuals	FY 2025 Expenditure Plan	FY 2026 Funding Issue	FY 2026 Total Request
Program	:				
AHA-11-0	Weights and Measures	-	-	-	-
AHA-12-0	Pest Management	1,289.1	1,500.0	-	1,500.0
	Pest Management Trust Fund (Non-Appropriated) Summary Total:	1,289.1	1,500.0	-	1,500.0
	Expenditure Categories				
	FTE	19.5	19.5	-	19.5
	Personal Services	813.1	950.0	-	950.0
	Employee Related Expenditures	334.8	360.0	-	360.0
	Subtotal Personal Services and ERE	1,147.9	1,310.0	-	1,310.0
	Professional & Outside Services	-	40.0	-	40.0
	Travel In-State	33.0	40.0	-	40.0
	Travel Out-Of-State	2.7	3.0	-	3.0
	Aid To Organizations & Individuals	-	-	-	-
	Other Operating Expenditures	95.3	97.0	-	97.0
	Capital Outlay	-	-	-	-
	Capital Equipment	-	-	-	-
	Non-Capital Equipment	10.3	10.0	-	10.0
	Transfers-Out	-	-	-	-
	Expenditure Categories Total:	1,289.1	1,500.0		1,500.0

Agency:		Arizona Department of Agriculture
Fund:	AH2051	Pesticide Fund (Non-Appropriated)

		FY 2024 Actuals	FY 2025 Expenditure Plan	FY 2026 Funding Issue	FY 2026 Total Request
Program	 n:				
AHA-2-0	Non-Food Product Quality Assurance	334.6	504.1	-	504.1
AHA-8-0	State Agricultural Laboratory	60.3	530.0	-	530.0
F	Pesticide Fund (Non-Appropriated) Summary Total:	395.0	1,034.1	-	1,034.1
	Expenditure Categories				
	FTE	5.2	5.2	-	5.2
	Personal Services	166.5	234.5	-	234.5
	Employee Related Expenditures	65.6	102.0	-	102.0
	Subtotal Personal Services and ERE	232.1	336.5	-	336.5
	Professional & Outside Services	70.8	140.0	-	140.0
	Travel In-State	4.5	10.1	-	10.1
	Travel Out-Of-State	10.6	-	-	-
	Aid To Organizations & Individuals	-	-	-	-
	Other Operating Expenditures	54.5	71.5	-	71.5
	Capital Outlay	-	-	-	-
	Capital Equipment	22.4	475.5	-	475.5
	Non-Capital Equipment	-	0.5	-	0.5
	Transfers-Out	-	-	-	-
	Expenditure Categories Total:	395.0	1,034.1		1,034.1

Agency:		Arizona Department of Agriculture
Fund:	AH2054	Dangerous Plants, Pests and Diseases Fund (Non-Appropriated)

		FY 2024 Actuals	FY 2025 Expenditure Plan	FY 2026 Funding Issue	FY 2026 Total Request
Program:					
AHA-4-0 Pes	t Exclusion and Export Services	56.6	114.2	-	114.2
Dange	erous Plants, Pests and Diseases Fund (Non-Appropriated) Summary Total:	56.6	114.2	-	114.2
Exp	enditure Categories				
FTE	<u> </u>	-	-	-	-
Pers	sonal Services	16.3	30.0	-	30.0
Emp	ployee Related Expenditures	6.5	15.0	-	15.0
Sub	ototal Personal Services and ERE	22.7	45.0	-	45.0
Prof	fessional & Outside Services	17.7	21.0	-	21.0
Trav	vel In-State	3.1	25.2	-	25.2
Trav	vel Out-Of-State	-	2.0	-	2.0
Aid	To Organizations & Individuals	-	-	-	-
Oth	er Operating Expenditures	10.7	20.0	-	20.0
Сар	oital Outlay	-	-	-	-
Сар	oital Equipment	-	0.5	-	0.5
Non	n-Capital Equipment	2.4	0.5	-	0.5
Trai	nsfers-Out	-	-	-	-
	Expenditure Categories Total:	56.6	114.2		114.2

Agency:		Arizona Department of Agriculture
Fund:	AH2064	Seed Law Fund (Non-Appropriated)

		FY 2024 Actuals	FY 2025 Expenditure Plan	FY 2026 Funding Issue	FY 2026 Total Request
Program	n:				
AHA-2-0	Non-Food Product Quality Assurance	79.4	127.5	-	127.5
S	eed Law Fund (Non-Appropriated) Summary Total:	79.4	127.5	-	127.5
	Expenditure Categories				
	FTE	0.9	0.9	-	0.9
	Personal Services	37.5	67.0	-	67.0
	Employee Related Expenditures	17.6	34.0	-	34.0
	Subtotal Personal Services and ERE	55.0	101.0	-	101.0
	Professional & Outside Services	-	-	-	-
	Travel In-State	-	1.0	-	1.0
	Travel Out-Of-State	-	-	-	-
	Aid To Organizations & Individuals	-	-	-	-
	Other Operating Expenditures	24.4	15.3	-	15.3
	Capital Outlay	-	-	-	-
	Capital Equipment	-	10.1	-	10.1
	Non-Capital Equipment	-	0.1	-	0.1
	Transfers-Out	-	-	-	-
	Expenditure Categories Total:	79.4	127.5	-	127.5

Agency:		Arizona Department of Agriculture
Fund:	AH2065	Livestock Custody Fund (Non-Appropriated)

		FY 2024 Actuals	FY 2025 Expenditure Plan	FY 2026 Funding Issue	FY 2026 Total Request
Program	ı: 				
AHA-3-0	Animal Disease, Ownership and Welfare Protection	5.4	40.0	-	40.0
ı	Livestock Custody Fund (Non-Appropriated) Summary Total:	5.4	40.0	-	40.0
	Expenditure Categories				
	FTE	-	-	-	-
	Personal Services	-	-	-	-
	Employee Related Expenditures	-	-	-	-
	Subtotal Personal Services and ERE	-	-	-	-
	Professional & Outside Services	4.3	30.0	-	30.0
	Travel In-State	-	-	-	-
	Travel Out-Of-State	-	-	-	-
	Aid To Organizations & Individuals	-	-	-	-
	Other Operating Expenditures	1.1	10.0	-	10.0
	Capital Outlay	-	-	-	-
	Capital Equipment	-	-	-	-
	Non-Capital Equipment	-	-	-	-
	Transfers-Out	-	-	-	-
	Expenditure Categories Total:	5.4	40.0		40.0

Agency: Arizona Department of Agriculture		Arizona Department of Agriculture
Fund:	AH2081	Fertilizer Materials Fund (Non-Appropriated)

		FY 2024 Actuals	FY 2025 Expenditure Plan	FY 2026 Funding Issue	FY 2026 Total Request
Progran	n:				
AHA-2-0	Non-Food Product Quality Assurance	208.6	345.1	-	345.1
AHA-8-0	State Agricultural Laboratory	161.8	435.0	-	435.0
	Fertilizer Materials Fund (Non-Appropriated) Summary Total:	370.3	780.1	-	780.1
	Expenditure Categories				
	FTE	5.8	5.8	-	5.8
	Personal Services	220.8	334.0	-	334.0
	Employee Related Expenditures	92.5	139.5	-	139.5
	Subtotal Personal Services and ERE	313.2	473.5	-	473.5
	Professional & Outside Services	-	-	-	-
	Travel In-State	5.5	8.0	-	8.0
	Travel Out-Of-State	-	1.1	-	1.1
	Aid To Organizations & Individuals	-	-	-	-
	Other Operating Expenditures	51.6	96.5	-	96.5
	Capital Outlay	-	-	-	-
	Capital Equipment	-	200.5	-	200.5
	Non-Capital Equipment	-	0.5	-	0.5
	Transfers-Out	-	-	-	-
	Expenditure Categories Total:	370.3	780.1		780.1

Agency:		Arizona Department of Agriculture
Fund:	AH2083	Beef Council Fund (Non-Appropriated)

		FY 2024 Actuals	FY 2025 Expenditure Plan	FY 2026 Funding Issue	FY 2026 Total Request
Program	- 				
AHA-3-0	Animal Disease, Ownership and Welfare Protection	410.3	350.0	-	350.0
	Beef Council Fund (Non-Appropriated) Summary Total:	410.3	350.0	-	350.0
	Expenditure Categories				
	FTE	-	-	-	-
	Personal Services	-	-	-	-
	Employee Related Expenditures	-	-	-	-
	Subtotal Personal Services and ERE	-	-	-	-
	Professional & Outside Services	-	-	-	-
	Travel In-State	-	-	-	-
	Travel Out-Of-State	-	-	-	-
	Aid To Organizations & Individuals	-	-	-	-
	Other Operating Expenditures	410.3	350.0	-	350.0
	Capital Outlay	-	-	-	-
	Capital Equipment	-	-	-	-
	Non-Capital Equipment	-	-	-	-
	Transfers-Out	-	-	-	-
	Expenditure Categories Total:	410.3	350.0		350.0

Agency:		Arizona Department of Agriculture
Fund:	AH2113	Arizona Federal-State Inspection Fund (Non-Appropriated)

	FY 2024 Actuals	FY 2025 Expenditure Plan	FY 2026 Funding Issue	FY 2026 Total Request
Program:				
AHA-1-0 Food Safety and Quality Assurance	9,241.2	14,577.6	-	14,577.6
Arizona Federal-State Inspection Fund (Non- Appropriated) Summary Total:	9,241.2	14,577.6	-	14,577.6
Expenditure Categories				
FTE	80.3	80.3	-	80.3
Personal Services	4,757.2	4,281.7	-	4,281.7
Employee Related Expenditures	1,521.5	1,814.1	-	1,814.1
Subtotal Personal Services and ERE	6,278.7	6,095.8	-	6,095.8
Professional & Outside Services	1,386.9	997.4	-	997.4
Travel In-State	205.4	221.5	-	221.5
Travel Out-Of-State	13.5	32.5	-	32.5
Aid To Organizations & Individuals	-	-	-	-
Other Operating Expenditures	1,149.8	1,503.6	-	1,503.6
Capital Outlay	10.1	5,300.0	-	5,300.0
Capital Equipment	8.6	-	-	-
Non-Capital Equipment	188.1	426.8	-	426.8
Transfers-Out	-	-	-	-
Expenditure Categories Total:	9,241.2	14,577.6		14,577.6

Agency:		Arizona Department of Agriculture
Fund:	AH2138	Nuclear Emergency Management Fund (Appropriated)

		FY 2024 Actuals	FY 2025 Expenditure Plan	FY 2026 Funding Issue	FY 2026 Total Request
Program	ı: 				
AHA-3-0	Animal Disease, Ownership and Welfare Protection	309.0	308.6	-	308.6
	Nuclear Emergency Management Fund (Appropriated) Summary Total:	309.0	308.6	-	308.6
	Expenditure Categories				
	FTE	2.9	2.9	-	2.9
	Personal Services	199.9	197.5	-	197.5
	Employee Related Expenditures	52.8	83.8	-	83.8
	Subtotal Personal Services and ERE	252.7	281.3	-	281.3
	Professional & Outside Services	-	-	-	-
	Travel In-State	3.2	10.0	-	10.0
	Travel Out-Of-State	3.5	3.2	-	3.2
	Aid To Organizations & Individuals	-	-	-	-
	Other Operating Expenditures	6.0	14.1	-	14.1
	Capital Outlay	-	-	-	-
	Capital Equipment	41.2	-	-	-
	Non-Capital Equipment	2.4	-	-	-
	Transfers-Out	-	-	-	-
	Expenditure Categories Total:	309.0	308.6		308.6

Agency:		Arizona Department of Agriculture
Fund:	AH2201	Arizona Grain Research Fund (Non-Appropriated)

		FY 2024 Actuals	FY 2025 Expenditure Plan	FY 2026 Funding Issue	FY 2026 Total Request
Program	 :				
AHA-9-0	Agricultural Consultation and Training	112.1	96.0	-	96.0
	Arizona Grain Research Fund (Non- Appropriated) Summary Total:	112.1	96.0	-	96.0
	Expenditure Categories				
	FTE	-	-	-	-
	Personal Services	-	-	-	-
	Employee Related Expenditures	-	-	-	-
	Subtotal Personal Services and ERE	-	-	-	-
	Professional & Outside Services	55.8	48.5	-	48.5
	Travel In-State	-	-	-	-
	Travel Out-Of-State	-	-	-	-
	Aid To Organizations & Individuals	48.8	40.0	-	40.0
	Other Operating Expenditures	7.5	7.5	-	7.5
	Capital Outlay	-	-	-	-
	Capital Equipment	-	-	-	-
	Non-Capital Equipment	-	-	-	-
	Transfers-Out	-	-	-	-
	Expenditure Categories Total:	112.1	96.0	-	96.0

Agency:		Arizona Department of Agriculture
Fund:	AH2226	Air Quality Fund (Appropriated)

	FY 2024 Actuals	FY 2025 Expenditure Plan	FY 2026 Funding Issue	FY 2026 Total Request
Program:				
AHA-11-0 Weights and Measures	1,583.3	1,615.7	-	1,615.7
Air Quality Fund (Appropriated) Summary Total:	1,583.3	1,615.7	-	1,615.7
Expenditure Categories				
FTE	17.2	17.2	-	17.2
Personal Services	745.9	785.2	-	785.2
Employee Related Expenditures	339.6	358.5	-	358.5
Subtotal Personal Services and ERE	1,085.6	1,143.7	-	1,143.7
Professional & Outside Services	160.2	275.3	-	275.3
Travel In-State	125.5	-	-	-
Travel Out-Of-State	14.2	22.8	-	22.8
Aid To Organizations & Individuals	-	-	-	-
Other Operating Expenditures	189.4	170.4	-	170.4
Capital Outlay	-	-	-	-
Capital Equipment	-	-	-	-
Non-Capital Equipment	8.5	3.5	-	3.5
Transfers-Out	-	-	-	-
Expenditure Categories Total:	1,583.3	1,615.7		1,615.7

Agency:		Arizona Department of Agriculture
Fund:	AH2259	Iceberg Lettuce Fund (Non-Appropriated)

		FY 2024 Actuals	FY 2025 Expenditure Plan	FY 2026 Funding Issue	FY 2026 Total Request
Program	- :				
AHA-9-0	Agricultural Consultation and Training	69.0	75.0	-	75.0
	Iceberg Lettuce Fund (Non-Appropriated) Summary Total:	69.0	75.0	<u> </u>	75.0
	Expenditure Categories				
	FTE	-	-	-	-
	Personal Services	-	-	-	-
	Employee Related Expenditures	-	-	-	-
	Subtotal Personal Services and ERE	-	-	-	-
	Professional & Outside Services	-	-	-	-
	Travel In-State	-	-	-	-
	Travel Out-Of-State	-	-	-	-
	Aid To Organizations & Individuals	59.8	65.8	-	65.8
	Other Operating Expenditures	9.2	9.2	-	9.2
	Capital Outlay	-	-	-	-
	Capital Equipment	-	-	-	-
	Non-Capital Equipment	-	-	-	-
	Transfers-Out	-	-	-	-
	Expenditure Categories Total:	69.0	75.0		75.0

Agency:		Arizona Department of Agriculture
Fund:	AH2260	Citrus, Fruit and Vegetable Revolving Fund (Non-Appropriated)

		FY 2024 Actuals	FY 2025 Expenditure Plan	FY 2026 Funding Issue	FY 2026 Total Request
Progran	n:				
AHA-1-0	Food Safety and Quality Assurance	254.2	343.1	-	343.1
	Citrus, Fruit and Vegetable Revolving Fund (Non-Appropriated) Summary Total:	254.2	343.1	-	343.1
	Expenditure Categories				
	FTE	2.0	2.0	-	2.0
	Personal Services	154.2	182.0	-	182.0
	Employee Related Expenditures	66.0	93.6	-	93.6
	Subtotal Personal Services and ERE	220.3	275.6	-	275.6
	Professional & Outside Services	-	-	-	-
	Travel In-State	-	13.3	-	13.3
	Travel Out-Of-State	(1.0)	5.0	-	5.0
	Aid To Organizations & Individuals	-	-	-	-
	Other Operating Expenditures	33.8	38.7	-	38.7
	Capital Outlay	-	-	-	-
	Capital Equipment	-	-	-	-
	Non-Capital Equipment	1.1	10.5	-	10.5
	Transfers-Out	-	-	-	-
	Expenditure Categories Total:	254.2	343.1		343.1

Agency:		Arizona Department of Agriculture
Fund:	AH2297	Aquaculture Fund (Non-Appropriated)

		FY 2024 Actuals	FY 2025 Expenditure Plan	FY 2026 Funding Issue	FY 2026 Total Request
Program	n:				
AHA-3-0	Animal Disease, Ownership and Welfare Protection	4.0	15.0	-	15.0
Aqu	raculture Fund (Non-Appropriated) Summary Total:	4.0	15.0	-	15.0
	Expenditure Categories				
	FTE	-	-	-	-
	Personal Services	-	-	-	-
	Employee Related Expenditures	-	-	-	-
	Subtotal Personal Services and ERE	-	-	-	-
	Professional & Outside Services	-	-	-	-
	Travel In-State	-	-	-	-
	Travel Out-Of-State	-	-	-	-
	Aid To Organizations & Individuals	-	-	-	-
	Other Operating Expenditures	3.3	8.0	-	8.0
	Capital Outlay	-	-	-	-
	Capital Equipment	-	-	-	-
	Non-Capital Equipment	0.6	7.0	-	7.0
	Transfers-Out	-	-	-	-
	Expenditure Categories Total:	4.0	15.0		15.0

Agency:		Arizona Department of Agriculture
Fund:	AH2298	Arizona Protected Native Plant Fund (Non-Appropriated)

		FY 2024 Actuals	FY 2025 Expenditure Plan	FY 2026 Funding Issue	FY 2026 Total Request
Program	:				
AHA-3-0	Animal Disease, Ownership and Welfare Protection	-	-	-	-
AHA-5-0	Native Plant and Cultural Resources Protection	17.6	28.0	-	28.0
	Arizona Protected Native Plant Fund (Non- Appropriated) Summary Total:	17.6	28.0	-	28.0
	Expenditure Categories				
	FTE	-	-	-	-
	Personal Services	-	-	-	-
	Employee Related Expenditures	-	-	-	-
	Subtotal Personal Services and ERE	-	-	-	-
	Professional & Outside Services	-	-	-	-
	Travel In-State	15.3	18.0	-	18.0
	Travel Out-Of-State	-	-	-	-
	Aid To Organizations & Individuals	-	-	-	-
	Other Operating Expenditures	2.2	10.0	-	10.0
	Capital Outlay	-	-	-	-
	Capital Equipment	-	-	-	-
	Non-Capital Equipment	-	-	-	-
	Transfers-Out	-	-	-	-
	Expenditure Categories Total:	17.6	28.0		28.0

Agency:		Arizona Department of Agriculture
Fund:	AH2299	Arizona Citrus Research Council Fund (Non-Appropriated)

	FY 2024 Actuals	FY 2025 Expenditure Plan	FY 2026 Funding Issue	FY 2026 Total Request
Program:				
AHA-9-0 Agricultural Consultation and Training	36.7	80.0	-	80.0
Arizona Citrus Research Council Fund (Non-Appropriated) Summary Total:	36.7	80.0	-	80.0
<b>Expenditure Categories</b>				
FTE	-	-	-	-
Personal Services	-	-	-	-
Employee Related Expenditures	-	-	-	-
Subtotal Personal Services and ERE	-	-	-	-
Professional & Outside Services	-	-	-	-
Travel In-State	-	-	-	-
Travel Out-Of-State	-	-	-	-
Aid To Organizations & Individuals	29.9	73.2	-	73.2
Other Operating Expenditures	6.8	6.8	-	6.8
Capital Outlay	-	-	-	-
Capital Equipment	-	-	-	-
Non-Capital Equipment	-	-	-	-
Transfers-Out	-	-	-	-
Expenditure Categories Total:	36.7	80.0		80.0

Agency:		Arizona Department of Agriculture
Fund:	AH2368	Leafy Green Marketing Committee Fund (Non-Appropriated)

		FY 2024 Actuals	FY 2025 Expenditure Plan	FY 2026 Funding Issue	FY 2026 Total Request
Program	:				
AHA-1-0	Food Safety and Quality Assurance	544.4	523.1	-	523.1
Le	eafy Green Marketing Committee Fund (Non- Appropriated) Summary Total:	544.4	523.1	-	523.1
	Expenditure Categories				
	FTE	-	-	-	-
	Personal Services	-	-	-	-
	Employee Related Expenditures	-	-	-	-
	Subtotal Personal Services and ERE	-	-	-	-
	Professional & Outside Services	301.3	403.0	-	403.0
	Travel In-State	1.8	3.5	-	3.5
	Travel Out-Of-State	9.6	10.5	-	10.5
	Aid To Organizations & Individuals	-	-	-	-
	Other Operating Expenditures	231.7	106.1	-	106.1
	Capital Outlay	-	-	-	-
	Capital Equipment	-	-	-	-
	Non-Capital Equipment	-	-	-	-
	Transfers-Out	-	-	-	-
	Expenditure Categories Total:	544.4	523.1		523.1

Agency:		Arizona Department of Agriculture
Fund:	AH2372	Industrial Hemp Trust Fund (Non-Appropriated)

		FY 2024 Actuals	FY 2025 Expenditure Plan	FY 2026 Funding Issue	FY 2026 Total Request
Program	n:				
AHA-4-0	Pest Exclusion and Export Services	272.4	231.7	-	231.7
Ind	ustrial Hemp Trust Fund (Non-Appropriated) Summary Total:	272.4	231.7	-	231.7
	Expenditure Categories				
	FTE	2.5	2.5	-	2.5
	Personal Services	97.6	122.6	-	122.6
	Employee Related Expenditures	33.9	50.0	-	50.0
	Subtotal Personal Services and ERE	131.4	172.6	-	172.6
	Professional & Outside Services	5.2	10.0	-	10.0
	Travel In-State	28.1	27.1	-	27.1
	Travel Out-Of-State	-	5.0	-	5.0
	Aid To Organizations & Individuals	-	-	-	-
	Other Operating Expenditures	107.7	16.0	-	16.0
	Capital Outlay	-	-	-	-
	Capital Equipment	-	0.5	-	0.5
	Non-Capital Equipment	-	0.5	-	0.5
	Transfers-Out	-	-	-	-
	Expenditure Categories Total:	272.4	231.7		231.7

Agency:		Arizona Department of Agriculture
Fund:	AH2374	Livestock Operator Fire and Flood Assistance Fund (Non-Appropriated)

		FY 2024 Actuals	FY 2025 Expenditure Plan	FY 2026 Funding Issue	FY 2026 Total Request
Program	 n:				
AHA-9-0	Agricultural Consultation and Training	134.3	3,174.0	-	3,174.0
Li	ivestock Operator Fire and Flood Assistance Fund (Non-Appropriated) Summary Total:	134.3	3,174.0	-	3,174.0
	Expenditure Categories				
	FTE	1.4	1.4	-	1.4
	Personal Services	86.3	102.1	-	102.1
	Employee Related Expenditures	38.6	47.8	-	47.8
	Subtotal Personal Services and ERE	124.9	149.9	-	149.9
	Professional & Outside Services	-	-	-	-
	Travel In-State	1.7	9.9	-	9.9
	Travel Out-Of-State	-	-	-	-
	Aid To Organizations & Individuals	-	3,000.0	-	3,000.0
	Other Operating Expenditures	3.5	14.2	-	14.2
	Capital Outlay	-	-	-	-
	Capital Equipment	-	-	-	-
	Non-Capital Equipment	4.3	-	-	-
	Transfers-Out	-	-	-	-
	Expenditure Categories Total:	134.3	3,174.0	-	3,174.0

Agency:		Arizona Department of Agriculture
Fund:	AH2378	Livestock and Crop Conservation Fund (Non-Appropriated)

	FY 2024 Actuals	FY 2025 Expenditure Plan	FY 2026 Funding Issue	FY 2026 Total Request
Program:				
AHA-9-0 Agricultural Consultation and Training	2.5	112.1	-	112.1
Livestock and Crop Conservation Fund (Non-Appropriated) Summary Total:	2.5	112.1	-	112.1
<b>Expenditure Categories</b>				
FTE	-	-	-	-
Personal Services	0.7	0.8	-	0.8
Employee Related Expenditures	0.2	0.3	-	0.3
Subtotal Personal Services and ERE	0.9	1.1	-	1.1
Professional & Outside Services	-	0.1	-	0.1
Travel In-State	-	2.0	-	2.0
Travel Out-Of-State	-	-	-	-
Aid To Organizations & Individuals	-	105.0	-	105.0
Other Operating Expenditures	1.5	3.9	-	3.9
Capital Outlay	-	-	-	-
Capital Equipment	-	-	-	-
Non-Capital Equipment	-	-	-	-
Transfers-Out	-	-	-	-
Expenditure Categories Total:	2.5	112.1		112.1

Agency: Arizona Department of Agriculture		Arizona Department of Agriculture
Fund:	AH2436	Agriculture Administrative Support Fund (Non-Appropriated)

		FY 2024 Actuals	FY 2025 Expenditure Plan	FY 2026 Funding Issue	FY 2026 Total Request
Program	: 				
AHA-9-0	Agricultural Consultation and Training	41.7	49.0	-	49.0
Ag	riculture Administrative Support Fund (Non-Appropriated) Summary Total:	41.7	49.0	-	49.0
	Expenditure Categories				
	FTE	0.4	0.4	-	0.4
	Personal Services	27.9	30.6	-	30.6
	Employee Related Expenditures	8.7	10.1	-	10.1
	Subtotal Personal Services and ERE	36.7	40.7	-	40.7
	Professional & Outside Services	-	-	-	-
	Travel In-State	1.7	3.5	-	3.5
	Travel Out-Of-State	-	-	-	-
	Aid To Organizations & Individuals	-	-	-	-
	Other Operating Expenditures	3.3	4.8	-	4.8
	Capital Outlay	-	-	-	-
	Capital Equipment	-	-	-	-
	Non-Capital Equipment	-	-	-	-
	Transfers-Out	-	-	-	-
	Expenditure Categories Total:	41.7	49.0		49.0

Agency:		Arizona Department of Agriculture
Fund:	AH2458	Commodity Promotion Fund (Non-Appropriated)

	FY 2024 Actuals	FY 2025 Expenditure Plan	FY 2026 Funding Issue	FY 2026 Total Request
Program:				
AHA-10-0 Commodity Development and Promotion	5.0	5.0	-	5.0
Commodity Promotion Fund (Non-Appropriated) Summary Total:	5.0	5.0	-	5.0
<b>Expenditure Categories</b>				
FTE	-	-	-	-
Personal Services	-	-	-	-
Employee Related Expenditures	-	-	-	-
Subtotal Personal Services and ERE	-	-	-	-
Professional & Outside Services	-	-	-	-
Travel In-State	-	-	-	-
Travel Out-Of-State	-	-	-	-
Aid To Organizations & Individuals	-	-	-	-
Other Operating Expenditures	5.0	5.0	-	5.0
Capital Outlay	-	-	-	-
Capital Equipment	-	-	-	-
Non-Capital Equipment	-	-	-	-
Transfers-Out	-	-	-	-
Expenditure Categories Total:	5.0	5.0	-	5.0

Agency:		Arizona Department of Agriculture
Fund:	AH3011	Agriculture Designated/Donations Fund (Non-Appropriated)

		FY 2024 Actuals	FY 2025 Expenditure Plan	FY 2026 Funding Issue	FY 2026 Total Request
Program	 n:				
AHA-2-0	Non-Food Product Quality Assurance	25.9	30.0	-	30.0
AHA-3-0	Animal Disease, Ownership and Welfare Protection	1.1	27.3	-	27.3
AHA-4-0	Pest Exclusion and Export Services	4.2	5.4	-	5.4
AHA-7-0	Administrative Services	540.7	1,230.0	-	1,230.0
AHA-8-0	State Agricultural Laboratory	135.3	87.0	-	87.0
AHA-9-0	Agricultural Consultation and Training	312.6	373.6	-	373.6
A	griculture Designated/Donations Fund (Non- Appropriated) Summary Total:	1,019.9	1,753.3	-	1,753.3
	Expenditure Categories				
	FTE	4.2	4.7	-	4.7
	Personal Services	455.9	798.0	-	798.0
	Employee Related Expenditures	190.0	314.9	-	314.9
	Subtotal Personal Services and ERE	645.8	1,112.9	-	1,112.9
	Professional & Outside Services	-	117.1	-	117.1
	Travel In-State	256.4	15.3	-	15.3
	Travel Out-Of-State	14.7	7.7	-	7.7
	Aid To Organizations & Individuals	-	-	-	-
	Other Operating Expenditures	42.2	375.4	-	375.4
	Capital Outlay	-	-	-	-
	Capital Equipment	-	-	-	-
	Non-Capital Equipment	5.2	75.0	-	75.0
	Transfers-Out	55.6	49.9	-	49.9
	Expenditure Categories Total:	1,019.9	1,753.3		1,753.3

Agency:		Arizona Department of Agriculture
Fund:	AH9000	Indirect Cost Recovery Fund (Non-Appropriated)

		FY 2024 Actuals	FY 2025 Expenditure Plan	FY 2026 Funding Issue	FY 2026 Total Request
Program	n: 				
AHA-7-0	Administrative Services	264.2	106.0	-	106.0
	Indirect Cost Recovery Fund (Non-Appropriated) Summary Total:	264.2	106.0	<u> </u>	106.0
	<b>Expenditure Categories</b>				
	FTE	-	-	-	-
	Personal Services	61.9	62.0	-	62.0
	Employee Related Expenditures	24.2	24.0	-	24.0
	Subtotal Personal Services and ERE	86.1	86.0	-	86.0
	Professional & Outside Services	-	-	-	-
	Travel In-State	157.6	-	-	-
	Travel Out-Of-State	1.8	-	-	-
	Aid To Organizations & Individuals	-	-	-	-
	Other Operating Expenditures	18.7	20.0	-	20.0
	Capital Outlay	-	-	-	-
	Capital Equipment	-	-	-	-
	Non-Capital Equipment	-	-	-	-
	Transfers-Out	-	-	-	-
	Expenditure Categories Total:	264.2	106.0		106.0

Agency: Arizona Department of Agriculture		Arizona Department of Agriculture
Fund:	CR2000	Federal Grants Fund (Non-Appropriated)

		FY 2024 Actuals	FY 2025 Expenditure Plan	FY 2026 Funding Issue	FY 2026 Total Request
Program	<del></del> :				
AHA-10-0	Commodity Development and Promotion	497.1	212.5	-	212.5
	Federal Grants Fund (Non-Appropriated) Summary Total:	497.1	212.5	<u>-</u>	212.5
	Expenditure Categories				
	FTE	6.0	5.0	-	5.0
	Personal Services	362.6	125.0	-	125.0
	Employee Related Expenditures	134.4	62.3	-	62.3
	Subtotal Personal Services and ERE	497.1	187.3	-	187.3
	Professional & Outside Services	-	-	-	-
	Travel In-State	-	9.7	-	9.7
	Travel Out-Of-State	-	-	-	-
	Aid To Organizations & Individuals	-	-	-	-
	Other Operating Expenditures	-	15.5	-	15.5
	Capital Outlay	-	-	-	-
	Capital Equipment	-	-	-	-
	Non-Capital Equipment	-	-	-	-
	Transfers-Out	-	-	-	-
	Expenditure Categories Total:	497.1	212.5		212.5

Agency:		Arizona Department of Agriculture
Fund:	CR2013	Cotton Research and Protection Council Fund (Non-Appropriated)

	FY 2024 Actuals	FY 2025 Expenditure Plan	FY 2026 Funding Issue	FY 2026 Total Request
Program:				
AHA-10-0 Commodity Development and Promotion	3,191.8	5,059.1	-	5,059.1
Cotton Research and Protection Council Fund (Non-Appropriated) Summary Total:	3,191.8	5,059.1	-	5,059.1
<b>Expenditure Categories</b>				
FTE	24.0	26.5	-	26.5
Personal Services	1,323.9	1,695.0	-	1,695.0
Employee Related Expenditures	483.9	640.0	-	640.0
Subtotal Personal Services and ERE	1,807.8	2,335.0	-	2,335.0
Professional & Outside Services	5.0	168.8	-	168.8
Travel In-State	3.2	9.0	-	9.0
Travel Out-Of-State	15.9	30.0	-	30.0
Aid To Organizations & Individuals	-	-	-	-
Other Operating Expenditures	1,253.3	1,740.3	-	1,740.3
Capital Outlay	53.3	500.0	-	500.0
Capital Equipment	24.2	227.5	-	227.5
Non-Capital Equipment	29.2	48.5	-	48.5
Transfers-Out	-	-	-	-
Expenditure Categories Total:	3,191.8	5,059.1		5,059.1

**Arizona Department of Agriculture** Agency: FY 2025 **FY 2024 FY 2026 FY 2026 Expenditure Actuals Funding Issue Total Request Plan** Program: AHA-1-0 **Food Safety and Quality Assurance Expenditure Categories** FTE 133.2 133.2 2.0 135.2 Personal Services 7,402.9 124.1 7,527.0 7,573.6 56.2 3,265.9 **Employee Related Expenditures** 2,667.2 3,209.7 **Subtotal Personal Services and ERE** 10,240.7 10,612.6 180.3 10,792.9 Professional & Outside Services 107.7 1,835.5 1,611.6 1,719.3 Travel In-State 636.9 705.5 74.4 779.9 Travel Out-Of-State 46.8 75.5 75.5 Aid To Organizations & Individuals 45.0 45.2 45.2 Other Operating Expenditures 1.735.7 1.976.1 20.4 1.996.5 Capital Outlay 10.1 5.300.0 5.300.0 Capital Equipment 8.6 457.3 204.8 458.8 Non-Capital Equipment 1.5 520.4 Transfers-Out 590.0 590.0 **Expenditure Categories Total:** 15,284.6 21,373.8 384.3 21,758.1 **Fund Source Appropriated Funds** General Fund (Appropriated) 2,017.5 2,194.0 384.3 2,578.3 **Appropriated Funds Total:** 2,017.5 2,194.0 384.3 2,578.3 **Non-Appropriated Funds** Federal Grants Fund (Non-Appropriated) 1,395.5 1,575.7 1,575.7 State Egg Inspection Fund (Non-1,831.8 2,160.3 2,160.3 Appropriated) Arizona Federal-State Inspection Fund (Non-9,241.2 14,577.6 14,577.6 Appropriated) Citrus, Fruit and Vegetable Revolving Fund 254.2 343.1 343.1 (Non-Appropriated) Leafy Green Marketing Committee Fund 544.4 523.1 523.1 (Non-Appropriated) Non-Appropriated Funds Total: 13,267.1 19,179.8 19,179.8 **Food Safety and Quality Assurance Total:** 15,284.6 21,373.8 384.3 21.758.1 Sub Program: AHA-1-1 **Animal Products Food Safety and Quality Inspection** 

Agency: Arizona Department o	f Agriculture	EV 2025		
	FY 2024 Actuals	FY 2025 Expenditure Plan	FY 2026 Funding Issue	FY 2026 Total Request
Program: AHA-1-0 Food Safety and Qual	ty Assurance			
Sub Program: AHA-1-1 Animal Products Food	l Safety and Qua	lity Inspection		
Expenditure Categories				
FTE	44.6	44.6	1.0	45.6
Personal Services	2,260.8	2,473.1	67.6	2,540.7
Employee Related Expenditures	910.5	1,064.0	29.4	1,093.4
Subtotal Personal Services and ERE	3,171.3	3,537.1	97.0	3,634.1
Professional & Outside Services	0.1	150.0	-	150.0
Travel In-State	393.8	404.0	60.0	464.0
Travel Out-Of-State	17.9	22.0	-	22.0
Aid To Organizations & Individuals	-	-	-	-
Other Operating Expenditures	253.1	221.2	7.3	228.5
Capital Outlay	-	-	-	-
Capital Equipment	-	-	-	-
Non-Capital Equipment	13.2	20.0	-	20.0
Transfers-Out	515.9	585.0	-	585.0
Expenditure Categories Total:	4,365.3	4,939.3	164.3	5,103.6
Fund Source				
Appropriated Funds				
General Fund (Appropriated)	2,017.5	2,194.0	164.3	2,358.3
Appropriated Funds Total:	2,017.5	2,194.0	164.3	2,358.3
Non-Appropriated Funds				
Federal Grants Fund (Non-Appropriated)	515.9	585.0	-	585.0
State Egg Inspection Fund (Non-Appropriated)	1,831.8	2,160.3	-	2,160.3
Non-Appropriated Funds Total:	2,347.8	2,745.3	-	2,745.3
Food Safety and Quality Assurance Total:	4,365.3	4,939.3	164.3	5,103.6
Sub Program: AHA-1-2 Fresh Produce Standa	rdization and In	spection		
Expenditure Categories				
FTE	88.6	88.6	1.0	89.6

Agency: Arizona Department o	of Agriculture			
	FY 2024 Actuals	FY 2025 Expenditure Plan	FY 2026 Funding Issue	FY 2026 Total Request
Program: AHA-1-0 Food Safety and Qual	ity Assurance			
Sub Program: AHA-1-2 Fresh Produce Standa	ardization and Ins	spection		
Personal Services	5,312.8	4,929.8	56.5	4,986.3
Employee Related Expenditures	1,756.7	2,145.7	26.8	2,172.5
Subtotal Personal Services and ERE	7,069.5	7,075.5	83.3	7,158.8
Professional & Outside Services	1,835.4	1,461.6	107.7	1,569.3
Travel In-State	243.1	301.5	14.4	315.9
Travel Out-Of-State	28.9	53.5	-	53.5
Aid To Organizations & Individuals	45.0	45.2	-	45.2
Other Operating Expenditures	1,482.7	1,754.9	13.1	1,768.0
Capital Outlay	10.1	5,300.0	-	5,300.0
Capital Equipment	8.6	-	-	-
Non-Capital Equipment	191.7	437.3	1.5	438.8
Transfers-Out	4.5	5.0	-	5.0
Expenditure Categories Total:	10,919.4	16,434.5	220.0	16,654.5
Fund Source				
Appropriated Funds				
General Fund (Appropriated)	-	-	220.0	220.0
Appropriated Funds Total:	-	-	220.0	220.0
Non-Appropriated Funds				
Federal Grants Fund (Non-Appropriated)	879.6	990.7	-	990.7
Arizona Federal-State Inspection Fund (Non-Appropriated)	9,241.2	14,577.6	-	14,577.6
Citrus, Fruit and Vegetable Revolving Fund (Non-Appropriated)	254.2	343.1	-	343.1
Leafy Green Marketing Committee Fund (Non-Appropriated)	544.4	523.1	-	523.1
Non-Appropriated Funds Total:	10,919.4	16,434.5	<u> </u>	16,434.5
Food Safety and Quality Assurance Total:	10,919.4	16,434.5	220.0	16,654.5

All dollars are presented in thousands (not FTE)

# Program Budget Unit Summary of Expenditure and Budget Request for All Funds

	FY 2024	FY 2025 Expenditure	FY 2026	FY 2020
	Actuals	Plan	Funding Issue	Total Reques
Program: AHA-2-0 Non-Food Product Qua	ality Assurance			
Evnanditura Catagoriaa				
Expenditure Categories  FTE	14.8	14.8	-	14.8
Personal Services	455.9	740.8	-	740.
Employee Related Expenditures	190.6	309.7		309.
Subtotal Personal Services and ERE	646.6	1,050.5		1,050.
Professional & Outside Services	70.8	140.0	-	140.
Travel In-State	16.5	28.6	-	28.
Travel Out-Of-State	11.3	3.1	-	3.
Aid To Organizations & Individuals	-	-	-	
Other Operating Expenditures	149.5	145.8	-	145.
Capital Outlay	-	-	-	
Capital Equipment	-	11.6	-	11.
Non-Capital Equipment	_	1.6	_	1.
Transfers-Out	-	-	-	
Expenditure Categories Total:	894.7	1,381.2		1,381.
Fund Source			<u> </u>	
Non-Appropriated Funds				
Commercial Feed Fund (Non-Appropriated)	246.1	374.5	-	374.
Pesticide Fund (Non-Appropriated)	334.6	504.1	-	504.
Seed Law Fund (Non-Appropriated)	79.4	127.5	_	127.
Fertilizer Materials Fund (Non-Appropriated)	208.6	345.1	_	345.
Agriculture Designated/Donations Fund (Non-Appropriated)	25.9	30.0	-	30.
Non-Appropriated Funds Total:	894.7	1,381.2		1,381.
Non-Food Product Quality Assurance Total:	894.7	1,381.2	-	1,381.
Sub Program: AHA-2-1 Non-Food Product Qua	ality Assurance			
Expenditure Categories				
FTE	14.8	14.8	-	14.
Personal Services	455.9	740.8	-	740.

**PBU Summary** 

Date Printed:

9/3/2024 9:52:44 AM

**Arizona Department of Agriculture** Agency: **FY 2025 FY 2026 FY 2024** FY 2026 **Expenditure Actuals Funding Issue Total Request Plan Program: AHA-2-0 Non-Food Product Quality Assurance** Sub Program: AHA-2-1 **Non-Food Product Quality Assurance** 309.7 309.7 **Employee Related Expenditures** 190.6 646.6 1,050.5 1,050.5 **Subtotal Personal Services and ERE** Professional & Outside Services 70.8 140.0 140.0 Travel In-State 16.5 28.6 28.6 Travel Out-Of-State 11.3 3.1 3.1 Aid To Organizations & Individuals Other Operating Expenditures 149.5 145.8 145.8 Capital Outlay Capital Equipment 11.6 11.6 Non-Capital Equipment 1.6 1.6 Transfers-Out **Expenditure Categories Total:** 894.7 1,381.2 1,381.2 **Fund Source Non-Appropriated Funds** Commercial Feed Fund (Non-Appropriated) 246.1 374.5 374.5 Pesticide Fund (Non-Appropriated) 334.6 504.1 504.1 79.4 Seed Law Fund (Non-Appropriated) 127.5 127.5 Fertilizer Materials Fund (Non-Appropriated) 208.6 345.1 345.1 Agriculture Designated/Donations Fund 25.9 30.0 30.0 (Non-Appropriated) 1,381.2 Non-Appropriated Funds Total: 894.7 1,381.2 **Non-Food Product Quality Assurance** 894.7 1,381.2 1,381.2 Total:

Agency: Arizona Department o	f Agriculture			
	FY 2024 Actuals	FY 2025 Expenditure Plan	FY 2026 Funding Issue	FY 2026 Total Request
Program: AHA-3-0 Animal Disease, Owner	ership and Welfa	re Protection		
Expenditure Categories				
FTE	29.0	29.0	4.0	33.0
Personal Services	1,797.5	1,670.8	182.8	1,853.6
Employee Related Expenditures	682.4	741.5	97.3	838.8
Subtotal Personal Services and ERE	2,479.8	2,412.3	280.1	2,692.4
Professional & Outside Services	140.0	113.7	-	113.7
Travel In-State	633.4	578.5	260.0	838.5
Travel Out-Of-State	28.1	57.9	-	57.9
Aid To Organizations & Individuals	-	25.0	-	25.0
Other Operating Expenditures	883.3	613.2	77.2	690.4
Capital Outlay	-	-	-	-
Capital Equipment	86.2	10.0	60.0	70.0
Non-Capital Equipment	5.2	17.0	25.6	42.6
Transfers-Out	9.9	10.0	-	10.0
Expenditure Categories Total:	4,266.0	3,837.6	702.9	4,540.5
Fund Source				
Appropriated Funds				
General Fund (Appropriated)	3,314.4	2,876.7	702.9	3,579.6
Nuclear Emergency Management Fund (Appropriated)	309.0	308.6	-	308.6
Appropriated Funds Total:	3,623.3	3,185.3	702.9	3,888.2
Non-Appropriated Funds				
Federal Grants Fund (Non-Appropriated)	211.6	170.0	-	170.0
Commercial Feed Fund (Non-Appropriated)	10.4	50.0	-	50.0
Livestock Custody Fund (Non-Appropriated)	5.4	40.0	-	40.0
Beef Council Fund (Non-Appropriated)	410.3	350.0	-	350.0
Aquaculture Fund (Non-Appropriated)	4.0	15.0	-	15.0
Arizona Protected Native Plant Fund (Non- Appropriated)	-	-	-	-
Agriculture Designated/Donations Fund (Non-Appropriated)	1.1	27.3	-	27.3
Non-Appropriated Funds Total:	642.6	652.3	-	652.3

Agency: Arizona Department o	f Agriculture			
	FY 2024 Actuals	FY 2025 Expenditure Plan	FY 2026 Funding Issue	FY 2026 Total Request
Program: AHA-3-0 Animal Disease, Owne	ership and Welfa	re Protection		
Animal Disease, Ownership and Welfare Protection Total:	4,266.0	3,837.6	702.9	4,540.5
Sub Program: AHA-3-1 Animal Disease, Own	ership and Welfa	re Protection		
Expenditure Categories				
FTE	26.1	26.1	4.0	30.1
Personal Services	1,597.6	1,473.3	182.8	1,656.1
Employee Related Expenditures	629.6	657.7	97.3	755.0
Subtotal Personal Services and ERE	2,227.1	2,131.0	280.1	2,411.1
Professional & Outside Services	75.0	48.7	-	48.7
Travel In-State	630.1	568.5	260.0	828.5
Travel Out-Of-State	24.6	54.7	-	54.7
Aid To Organizations & Individuals	-	25.0	-	25.0
Other Operating Expenditures	877.3	599.1	77.2	676.3
Capital Outlay	-	-	-	-
Capital Equipment	45.0	10.0	60.0	70.0
Non-Capital Equipment	2.9	17.0	25.6	42.6
Transfers-Out	9.9	10.0	-	10.0

3,892.0

3,464.0

**Expenditure Categories Total:** 

702.9

4,166.9

Agency: Arizona Department o	f Agriculture			
	FY 2024 Actuals	FY 2025 Expenditure Plan	FY 2026 Funding Issue	FY 2026 Total Request
Program: AHA-3-0 Animal Disease, Own	ership and Welfa	re Protection		
Sub Program: AHA-3-1 Animal Disease, Own	ership and Welfa	re Protection		
Fund Source				
Appropriated Funds				
General Fund (Appropriated)	3,249.4	2,811.7	702.9	3,514.6
Appropriated Funds Total:	3,249.4	2,811.7	702.9	3,514.6
Non-Appropriated Funds				
Federal Grants Fund (Non-Appropriated)	211.6	170.0	_	170.0
Commercial Feed Fund (Non-Appropriated)	10.4	50.0	-	50.0
Livestock Custody Fund (Non-Appropriated)	5.4	40.0	-	40.0
Beef Council Fund (Non-Appropriated)	410.3	350.0	-	350.0
Aquaculture Fund (Non-Appropriated)	4.0	15.0	-	15.0
Arizona Protected Native Plant Fund (Non-Appropriated)	-	-	-	-
Agriculture Designated/Donations Fund (Non-Appropriated)	1.1	27.3	-	27.3
Non-Appropriated Funds Total:	642.6	652.3	-	652.3
Animal Disease, Ownership and Welfare Protection Total:	3,892.0	3,464.0	702.9	4,166.9
Sub Program: AHA-3-2 SLI Animal Damage C	ontrol			
Evenenditure Cotagovice				
Expenditure Categories  FTE	_	_	_	_
112				
Personal Services	-	-	_	-
Employee Related Expenditures	-	_	-	-
Subtotal Personal Services and ERE		-	-	-
Professional & Outside Services	65.0	65.0	-	65.0
Travel In-State	-	-	-	-
Travel Out-Of-State	-	-	-	-
Aid To Organizations & Individuals	-	-	-	-
Other Operating Expenditures	-	-	-	-
Capital Outlay	-	-	-	-
Capital Outlay Capital Equipment	-	-	-	-

		FY 2024 Actuals	FY 2025 Expenditure Plan	FY 2026 Funding Issue	FY 2026 Total Request
Program: AHA-3-0 Anim	al Disease, Owne	rship and Welfa	re Protection		
Sub Program: AHA-3-2 SLI A	nimal Damage Co	ontrol			
Transfers-Out		-	-	-	-
Expenditure Cate	egories Total:	65.0	65.0		65.0
Fund Source					
Appropriated Funds					
General Fund (Appropriated)		65.0	65.0	-	65.0
Appropriated	Funds Total:	65.0	65.0	-	65.0
Non-Appropriated Funds					
Agriculture Designated/Donations F (Non-Appropriated)	Fund	-	-	_	-
Non-Appropriated	Funds Total:	-	-	-	-
Animal Disease, Ownership Prof	and Welfare tection Total:	65.0	65.0	-	65.0
Sub Program: AHA-3-3 SLI N	tection Total:		65.0		65.0
Sub Program: AHA-3-3 SLI N  Expenditure Categories	tection Total:	y Management			
Sub Program: AHA-3-3 SLI N  Expenditure Categories	tection Total:		2.9	-	2.9
Sub Program: AHA-3-3 SLI N  Expenditure Categories  FTE	tection Total:	y Management		-	2.9
Sub Program: AHA-3-3 SLI N  Expenditure Categories  FTE	tection Total:	y Management  2.9	2.9	- - - -	2.9
Sub Program: AHA-3-3 SLI N  Expenditure Categories  FTE  Personal Services	tection Total:	2.9 199.9	2.9 197.5	- - - -	197.5
Sub Program: AHA-3-3 SLI N  Expenditure Categories  FTE  Personal Services  Employee Related Expenditures	tection Total:	2.9 199.9 52.8	2.9 197.5 83.8	- - - - - -	2.9 197.5 83.8
Sub Program: AHA-3-3 SLI N  Expenditure Categories  FTE  Personal Services  Employee Related Expenditures  Subtotal Personal Services and ER	tection Total:	2.9 199.9 52.8	2.9 197.5 83.8	- - - - - -	2.9 197.5 83.8
Sub Program: AHA-3-3 SLI N  Expenditure Categories  FTE  Personal Services  Employee Related Expenditures  Subtotal Personal Services and ER  Professional & Outside Services	tection Total:	2.9 199.9 52.8 252.7	2.9 197.5 83.8 281.3	- - - - - - - -	2.9 197.5 83.8 <b>281.3</b> -
Sub Program: AHA-3-3 SLI N  Expenditure Categories  FTE  Personal Services  Employee Related Expenditures  Subtotal Personal Services and ER  Professional & Outside Services  Travel In-State  Travel Out-Of-State	tection Total:	2.9 199.9 52.8 252.7 - 3.2	2.9 197.5 83.8 281.3	- - - - - - - -	2.9 197.5 83.8 <b>281.3</b> -
Sub Program: AHA-3-3 SLIN  Expenditure Categories  FTE  Personal Services  Employee Related Expenditures  Subtotal Personal Services and ER  Professional & Outside Services  Travel In-State  Travel Out-Of-State  Aid To Organizations & Individuals	tection Total:	2.9 199.9 52.8 252.7 - 3.2	2.9 197.5 83.8 281.3	- - - - - - - - -	2.9 197.5 83.8 281.3 - 10.0 3.2
Sub Program: AHA-3-3 SLI N  Expenditure Categories  FTE  Personal Services  Employee Related Expenditures  Subtotal Personal Services and ER  Professional & Outside Services  Travel In-State  Travel Out-Of-State	tection Total:	2.9 199.9 52.8 252.7 - 3.2 3.5 -	2.9 197.5 83.8 281.3 - 10.0 3.2	- - - - - - - - - - -	2.9 197.5 83.8 281.3 - 10.0 3.2
Sub Program: AHA-3-3 SLI N  Expenditure Categories  FTE  Personal Services  Employee Related Expenditures  Subtotal Personal Services and ER  Professional & Outside Services  Travel In-State  Travel Out-Of-State  Aid To Organizations & Individuals  Other Operating Expenditures	tection Total:	2.9 199.9 52.8 252.7 - 3.2 3.5 -	2.9 197.5 83.8 281.3 - 10.0 3.2	- - - - - - - - - - -	2.9 197.5 83.8 281.3 - 10.0 3.2
Sub Program: AHA-3-3 SLIN  Expenditure Categories  FTE  Personal Services  Employee Related Expenditures  Subtotal Personal Services and ER  Professional & Outside Services  Travel In-State  Travel Out-Of-State  Aid To Organizations & Individuals  Other Operating Expenditures  Capital Outlay  Capital Equipment	tection Total:	2.9 199.9 52.8 252.7 - 3.2 3.5 - 6.0	2.9 197.5 83.8 281.3 - 10.0 3.2	- - - - - - - - - - - - -	2.9 197.5 83.8 <b>281.3</b> -
Sub Program: AHA-3-3 SLI N  Expenditure Categories  FTE  Personal Services  Employee Related Expenditures  Subtotal Personal Services and ER  Professional & Outside Services  Travel In-State  Travel Out-Of-State  Aid To Organizations & Individuals  Other Operating Expenditures  Capital Outlay	tection Total:	2.9 199.9 52.8 252.7 - 3.2 3.5 - 6.0 - 41.2	2.9 197.5 83.8 281.3 - 10.0 3.2	- - - - - - - - - - - - - - -	2.9 197.5 83.8 281.3 - 10.0 3.2

Agency: Arizona Department of Agriculture						
	FY 2024 Actuals	FY 2025 Expenditure Plan	FY 2026 Funding Issue	FY 2026 Total Request		
Program: AHA-3-0 Animal Disease, Owne	ership and Welfa	re Protection				
Sub Program: AHA-3-3 SLI Nuclear Emergence	y Management					
Fund Source						
Appropriated Funds						
Nuclear Emergency Management Fund (Appropriated)	309.0	308.6	-	308.6		
Appropriated Funds Total:	309.0	308.6	-	308.6		
Animal Disease, Ownership and Welfare  Protection Total:	309.0	308.6	-	308.6		

	FY 2024 Actuals	FY 2025 Expenditure Plan	FY 2026 Funding Issue	FY 2026 Total Request
Program: AHA-4-0 Pest Exclusion and Ex	port Services			
Expenditure Categories				
FTE	51.5	51.5	-	51.5
Personal Services	2,733.6	2,815.2	-	2,815.2
Employee Related Expenditures	1,163.9	1,198.7	<u>-</u>	1,198.7
Subtotal Personal Services and ERE	3,897.5	4,013.9	-	4,013.9
Professional & Outside Services	101.8	176.0	-	176.0
Travel In-State	546.8	474.1	-	474.1
Travel Out-Of-State	8.3	20.2	-	20.2
Aid To Organizations & Individuals	-	-	-	-
Other Operating Expenditures	732.4	590.1	-	590.1
Capital Outlay	-	-	-	-
Capital Equipment	-	6.0	-	6.0
Non-Capital Equipment	43.4	1.0	-	1.0
Transfers-Out	-	-	-	-
Expenditure Categories Total:	5,330.2	5,281.3		5,281.3
Fund Source				
Appropriated Funds				
General Fund (Appropriated)	4,150.5	3,943.6	-	3,943.6
Appropriated Funds Total:	4,150.5	3,943.6	-	3,943.6
Non-Appropriated Funds				
Federal Grants Fund (Non-Appropriated)	846.5	986.4	-	986.4
Dangerous Plants, Pests and Diseases Fund (Non-Appropriated)	56.6	114.2	-	114.2
Industrial Hemp Trust Fund (Non- Appropriated)	272.4	231.7	-	231.7
Agriculture Designated/Donations Fund (Non-Appropriated)	4.2	5.4	-	5.4
Non-Appropriated Funds Total:	1,179.7	1,337.7		1,337.7
Pest Exclusion and Export Services Total:	5,330.2	5,281.3	-	5,281.3

**Expenditure Categories** 

		FY 2024 Actuals	FY 2025 Expenditure Plan	FY 2026 Funding Issue	FY 2026 Total Request
Program: AHA-4-0 Pest E	xclusion and Ex	cport Services			
Sub Program: AHA-4-1 Pest E	xclusion and Ex	cport Services			
FTE		51.5	51.5	-	51.5
Personal Services		2,733.6	2,815.2	-	2,815.2
Employee Related Expenditures		1,163.9	1,198.7	-	1,198.7
Subtotal Personal Services and ERE		3,897.5	4,013.9	-	4,013.9
Professional & Outside Services		101.8	176.0	-	176.0
Travel In-State		523.6	450.9	-	450.9
Travel Out-Of-State		8.3	20.2	-	20.2
Aid To Organizations & Individuals		-	-	-	
Other Operating Expenditures		732.4	590.1	-	590.1
Capital Outlay		-	-	-	
Capital Equipment		-	6.0	-	6.0
Non-Capital Equipment		43.4	1.0	-	1.0
Transfers-Out		-	-	-	-
Expenditure Categ	ories Total:	5,307.0	5,258.1	-	5,258.1
Fund Source					
Appropriated Funds					
General Fund (Appropriated)		4,127.3	3,920.4	-	3,920.4
Appropriated F	unds Total:	4,127.3	3,920.4	-	3,920.4
Non-Appropriated Funds					
Federal Grants Fund (Non-Appropria	ted)	846.5	986.4	-	986.4
Dangerous Plants, Pests and Diseas (Non-Appropriated)	es Fund	56.6	114.2	-	114.2
Industrial Hemp Trust Fund (Non- Appropriated)		272.4	231.7	-	231.7
Agriculture Designated/Donations Fu (Non-Appropriated)	nd 	4.2	5.4	-	5.4
Non-Appropriated F	unds Total:	1,179.7	1,337.7	<u> </u>	1,337.7
Pest Exclusion and Export Ser	vices Total:	5,307.0	5,258.1	-	5,258.1

**Expenditure Categories** 

Agency: Arizona Department of Agriculture					
	FY 2024 Actuals	FY 2025 Expenditure Plan	FY 2026 Funding Issue	FY 2026 Total Request	
Program: AHA-4-0 Pest Exclusion and E	xport Services				
Sub Program: AHA-4-2 SLI Red Imported Fire	Ant				
FTE	-	-	-	-	
Personal Services	-	-	-	-	
Employee Related Expenditures	<u>-</u>	-	<u>-</u>		
Subtotal Personal Services and ERE	<u> </u>	-	-		
Professional & Outside Services	-	-	-	-	
Travel In-State	23.2	23.2	-	23.2	
Travel Out-Of-State	-	-	-	-	
Aid To Organizations & Individuals	-	-	-	-	
Other Operating Expenditures	-	-	-	-	
Capital Outlay	-	-	-	-	
Capital Equipment	-	-	-	-	
Non-Capital Equipment	-	-	-	-	
Transfers-Out	-	-	-	-	
Expenditure Categories Total:	23.2	23.2	-	23.2	
Fund Source					
Appropriated Funds					
General Fund (Appropriated)	23.2	23.2	-	23.2	
Appropriated Funds Total:	23.2	23.2	-	23.2	
Pest Exclusion and Export Services Total:	23.2	23.2	_	23.2	

Agency: Arizona Department of	f Agriculture			
	FY 2024 Actuals	FY 2025 Expenditure Plan	FY 2026 Funding Issue	FY 2026 Total Request
Program: AHA-5-0 Native Plant and Cultu	ral Resources P	rotection		
Expenditure Categories				
FTE	0.1	0.1	-	0.1
Personal Services	7.7	8.6	-	8.6
Employee Related Expenditures	3.6	3.7	_	3.7
Subtotal Personal Services and ERE	11.3	12.3	-	12.3
Professional & Outside Services	141.8	187.8	-	187.8
Travel In-State	15.3	18.0	-	18.0
Travel Out-Of-State	-	-	-	-
Aid To Organizations & Individuals	-	-	-	-
Other Operating Expenditures	2.2	10.0	-	10.0
Capital Outlay	-	-	-	-
Capital Equipment	-	-	-	-
Non-Capital Equipment	-	-	-	-
Transfers-Out	25.1	6.5	-	6.5
Expenditure Categories Total:	195.8	234.6	-	234.6
Fund Source				
Non-Appropriated Funds				
Federal Grants Fund (Non-Appropriated)	178.2	206.6	-	206.6
Arizona Protected Native Plant Fund (Non-Appropriated)	17.6	28.0	-	28.0
Non-Appropriated Funds Total:	195.8	234.6	-	234.6
Native Plant and Cultural Resources Protection Total:	195.8	234.6	-	234.6
Sub Program: AHA-5-1 Native Plant and Cultu	ral Resources P	rotection		
Expenditure Categories				
FTE	0.1	0.1	-	0.1
Personal Services	7.7	8.6	-	8.6
Employee Related Expenditures	3.6	3.7	-	3.7
Subtotal Personal Services and ERE	11.3	12.3	-	12.3
Professional & Outside Services	141.8	187.8	-	187.8

Agency: Arizona Department of	of Agriculture			
	FY 2024 Actuals	FY 2025 Expenditure Plan	FY 2026 Funding Issue	FY 2026 Total Request
Program: AHA-5-0 Native Plant and Cult	ural Resources P	Protection		
Sub Program: AHA-5-1 Native Plant and Cult	ural Resources P	Protection		
Travel In-State	15.3	18.0	-	18.0
Travel Out-Of-State	-	-	-	-
Aid To Organizations & Individuals	-	-	-	-
Other Operating Expenditures	2.2	10.0	-	10.0
Capital Outlay	-	-	-	-
Capital Equipment	-	-	-	-
Non-Capital Equipment	-	-	-	-
Transfers-Out	25.1	6.5	-	6.5
Expenditure Categories Total:	195.8	234.6	-	234.6
Fund Source Non-Appropriated Funds				
Federal Grants Fund (Non-Appropriated)	178.2	206.6	-	206.6
Arizona Protected Native Plant Fund (Non-Appropriated)	17.6	28.0	-	28.0
Non-Appropriated Funds Total:	195.8	234.6	-	234.6
Native Plant and Cultural Resources Protection Total:	195.8	234.6	-	234.6

All dollars are presented in thousands (not FTE)

# Program Budget Unit Summary of Expenditure and Budget Request for All Funds

Agency: Arizona Department of Agriculture				
	FY 2024 Actuals	FY 2025 Expenditure Plan	FY 2026 Funding Issue	FY 2026 Total Request
Program: AHA-6-0 Pesticide Compliand	e and Worker Safe	ety		
Expenditure Categories				
FTE	6.5	6.5	-	6.5
Personal Services	404.5	381.7	-	381.7
Employee Related Expenditures	177.1	159.5	-	159.5
Subtotal Personal Services and ERE	581.6	541.2	-	541.2
Professional & Outside Services	-	-	-	-
Travel In-State	30.0	35.9	-	35.9
Travel Out-Of-State	(1.4)	-	-	-
Aid To Organizations & Individuals	-	-	-	-
Other Operating Expenditures	76.3	80.2	-	80.2
Capital Outlay	-	-	-	-
Capital Equipment	-	0.5	-	0.5
Non-Capital Equipment	5.4	0.5	-	0.5
Transfers-Out	18.9	64.2	-	64.2
Expenditure Categories Total:	710.9	722.5		722.5
Fund Source				
Appropriated Funds				
General Fund (Appropriated)	411.1	335.5	-	335.5
Appropriated Funds Total:	411.1	335.5	-	335.5
Non-Appropriated Funds				
Federal Grants Fund (Non-Appropriated)	299.8	387.0	-	387.0
Non-Appropriated Funds Total:	299.8	387.0	-	387.0
Pesticide Compliance and Worker Safety Total:	710.9	722.5	-	722.5
Sub Program: AHA-6-1 Pesticide Compliand	e and Worker Safe	ety		
Expenditure Categories				
FTE	6.5	6.5	-	6.5
Personal Services	404.5	381.7	-	381.7
Employee Related Expenditures	177.1	159.5	-	159.5
Subtotal Personal Services and ERE	581.6	541.2		541.2

**PBU Summary** 

Date Printed:

9/3/2024 9:52:44 AM

Agency: Arizona Department of	of Agriculture			
	FY 2024 Actuals	FY 2025 Expenditure Plan	FY 2026 Funding Issue	FY 2026 Total Request
Program: AHA-6-0 Pesticide Compliance	and Worker Saf	ety		
Sub Program: AHA-6-1 Pesticide Compliance	and Worker Saf	ety		
Professional & Outside Services	-	-	-	-
Travel In-State	30.0	35.9	-	35.9
Travel Out-Of-State	(1.4)	-	-	-
Aid To Organizations & Individuals	-	-	-	-
Other Operating Expenditures	76.3	80.2	-	80.2
Capital Outlay	-	-	-	-
Capital Equipment	-	0.5	-	0.5
Non-Capital Equipment	5.4	0.5	-	0.5
Transfers-Out	18.9	64.2	-	64.2
Expenditure Categories Total:	710.9	722.5	-	722.5
Fund Source				
Appropriated Funds				
General Fund (Appropriated)	411.1	335.5	-	335.5
Appropriated Funds Total:	411.1	335.5	-	335.5
Non-Appropriated Funds				
Federal Grants Fund (Non-Appropriated)	299.8	387.0	-	387.0
Non-Appropriated Funds Total:	299.8	387.0	-	387.0
Pesticide Compliance and Worker Safety Total:	710.9	722.5	-	722.5

Agency: Arizona Department	of Agriculture			
	FY 2024 Actuals	FY 2025 Expenditure Plan	FY 2026 Funding Issue	FY 2026 Total Request
Program: AHA-7-0 Administrative Serv	ices			
Expenditure Categories				
FTE	78.2	78.2	4.0	82.2
Personal Services	1,867.4	1,835.2	299.0	2,134.2
Employee Related Expenditures	651.6	677.8	124.3	802.1
Subtotal Personal Services and ERE	2,519.1	2,513.0	423.3	2,936.3
Professional & Outside Services	498.5	116.5	242.7	359.2
Travel In-State	410.4	5.0	-	5.0
Travel Out-Of-State	6.8	5.0	-	5.0
Aid To Organizations & Individuals	-	-	-	-
Other Operating Expenditures	696.6	533.6	4,542.3	5,075.9
Capital Outlay	-	-	-	-
Capital Equipment	6.2	-	-	-
Non-Capital Equipment	17.8	85.0	-	85.0
Transfers-Out	8.8	-	-	-
Expenditure Categories Total:	4,164.2	3,258.1	5,208.3	8,466.4
Fund Source				
Appropriated Funds				
General Fund (Appropriated)	3,359.3	1,922.1	5,208.3	7,130.4
Appropriated Funds Total:	3,359.3	1,922.1	5,208.3	7,130.4
Non-Appropriated Funds				
Agriculture Designated/Donations Fund (Non-Appropriated)	540.7	1,230.0	-	1,230.0
Indirect Cost Recovery Fund (Non-Appropriated)	264.2	106.0	-	106.0
Non-Appropriated Funds Total:	804.8	1,336.0	-	1,336.0
Administrative Services Total:	4,164.2	3,258.1	5,208.3	8,466.4
Sub Program: AHA-7-1 Administrative Serv	ices			
Expenditure Categories				
FTE	78.2	78.2	4.0	82.2
Personal Services	1,867.4	1,835.2	299.0	2,134.2
Date Printed: 9/3/2024 9:52:44 AM	PBU Summary	All	dollars are presented in	thousands (not FTE
	-		-	-

Agency: Arizona Departmen	t of Agriculture			
	FY 2024 Actuals	FY 2025 Expenditure Plan	FY 2026 Funding Issue	FY 2026 Total Request
Program: AHA-7-0 Administrative Serv	vices			
Sub Program: AHA-7-1 Administrative Serv	vices			
Employee Related Expenditures	651.6	677.8	124.3	802.1
Subtotal Personal Services and ERE	2,519.1	2,513.0	423.3	2,936.3
Professional & Outside Services	498.5	116.5	242.7	359.2
Travel In-State	410.4	5.0	-	5.0
Travel Out-Of-State	6.8	5.0	-	5.0
Aid To Organizations & Individuals	-	-	-	-
Other Operating Expenditures	696.6	533.6	4,542.3	5,075.9
Capital Outlay	-	-	-	-
Capital Equipment	6.2	-	-	-
Non-Capital Equipment	17.8	85.0	-	85.0
Transfers-Out	8.8	-	-	-
Expenditure Categories Total:	4,164.2	3,258.1	5,208.3	8,466.4
Fund Source				
Appropriated Funds				
General Fund (Appropriated)	3,359.3	1,922.1	5,208.3	7,130.4
Appropriated Funds Total:	3,359.3	1,922.1	5,208.3	7,130.4
Non-Appropriated Funds				
Agriculture Designated/Donations Fund (Non-Appropriated)	540.7	1,230.0	-	1,230.0
Indirect Cost Recovery Fund (Non- Appropriated)	264.2	106.0	-	106.0
Non-Appropriated Funds Total:	804.8	1,336.0		1,336.0
Administrative Services Total:	4,164.2	3,258.1	5,208.3	8,466.4

	FY 2024 Actuals	FY 2025 Expenditure Plan	FY 2026 Funding Issue	FY 2026 Total Reques
Program: AHA-8-0 State Agricultural Labo	oratory			
Evnanditura Catagoriaa				
Expenditure Categories FTE	13.0	13.0	1.0	14.0
Personal Services	944.2	939.7	74.0	1,013.7
Employee Related Expenditures	365.6	392.9	30.9	423.8
Subtotal Personal Services and ERE	1,309.8	1,332.6	104.9	1,437.5
Professional & Outside Services	45.9	4.0	-	4.0
Travel In-State	8.3	7.0	-	7.0
Travel Out-Of-State	11.1	2.5	-	2.5
Aid To Organizations & Individuals	-	-	-	
Other Operating Expenditures	762.2	917.8	22.1	939.9
Capital Outlay	-	-	-	
Capital Equipment	90.1	1,075.0	-	1,075.
Non-Capital Equipment	5.1	-	-	
Transfers-Out	-	-	-	
Expenditure Categories Total:	2,232.5	3,338.9	127.0	3,465.9
Fund Source				
Appropriated Funds				
General Fund (Appropriated)	1,837.2	1,746.9	127.0	1,873.9
Appropriated Funds Total:	1,837.2	1,746.9	127.0	1,873.9
Non-Appropriated Funds				
Commercial Feed Fund (Non-Appropriated)	37.9	540.0	-	540.0
Pesticide Fund (Non-Appropriated)	60.3	530.0	_	530.0
Fertilizer Materials Fund (Non-Appropriated)	161.8	435.0	_	435.0
Agriculture Designated/Donations Fund (Non-Appropriated)	135.3	87.0	-	87.0
Non-Appropriated Funds Total:	395.4	1,592.0	-	1,592.0
State Agricultural Laboratory Total:	2,232.5	3,338.9	127.0	3,465.9
Sub Program: AHA-8-1 State Agricultural Labo	oratory			
Expenditure Categories				
FTE	13.0	13.0	1.0	14.0

**Arizona Department of Agriculture** Agency: **FY 2025 FY 2024** FY 2026 **FY 2026 Expenditure Actuals Funding Issue Total Request** Plan **State Agricultural Laboratory Program: AHA-8-0** Sub Program: AHA-8-1 **State Agricultural Laboratory** 944.2 74.0 1,013.7 Personal Services 939.7 **Employee Related Expenditures** 365.6 392.9 30.9 423.8 **Subtotal Personal Services and ERE** 1,332.6 104.9 1.437.5 1,309.8 Professional & Outside Services 45.9 4.0 4.0 Travel In-State 8.3 7.0 7.0 Travel Out-Of-State 11.1 2.5 2.5 Aid To Organizations & Individuals Other Operating Expenditures 762.2 917.8 22.1 939.9 Capital Outlay Capital Equipment 90.1 1,075.0 1,075.0 Non-Capital Equipment 5.1 Transfers-Out **Expenditure Categories Total:** 2,232.5 3,338.9 127.0 3,465.9 **Fund Source Appropriated Funds** General Fund (Appropriated) 1,837.2 1,746.9 127.0 1,873.9 127.0 **Appropriated Funds Total:** 1,837.2 1,746.9 1,873.9 **Non-Appropriated Funds** Commercial Feed Fund (Non-Appropriated) 37.9 540.0 540.0 60.3 530.0 530.0 Pesticide Fund (Non-Appropriated) 435.0 Fertilizer Materials Fund (Non-Appropriated) 161.8 435.0 Agriculture Designated/Donations Fund 135.3 87.0 87.0 (Non-Appropriated) 1,592.0 Non-Appropriated Funds Total: 395.4 1,592.0 **State Agricultural Laboratory Total:** 2.232.5 3.338.9 127.0 3.465.9

Agency: Arizona Department of	of Agriculture			
	FY 2024 Actuals	FY 2025 Expenditure Plan	FY 2026 Funding Issue	FY 2026 Total Request
Program: AHA-9-0 Agricultural Consulta	tion and Training			
Funanditura Catamaria				
Expenditure Categories  FTE	8.8	8.8	-	8.8
Personal Services	507.9	572.1	-	572.1
Employee Related Expenditures	217.0	258.2	-	258.2
Subtotal Personal Services and ERE	724.9	830.3	-	830.3
Professional & Outside Services	150.9	319.2	-	319.2
Travel In-State	24.1	49.3	-	49.3
Travel Out-Of-State	6.6	12.5	-	12.5
Aid To Organizations & Individuals	2,185.3	6,969.4	-	6,969.4
Other Operating Expenditures	157.6	281.1	-	281.1
Capital Outlay	-	-	-	-
Capital Equipment	-	-	-	-
Non-Capital Equipment	8.7	17.1	-	17.1
Transfers-Out	233.4	237.4	-	237.4
Expenditure Categories Total:	3,491.4	8,716.3		8,716.3
Fund Source				
Appropriated Funds				
General Fund (Appropriated)	298.2	300.2	-	300.2
Appropriated Funds Total:	298.2	300.2		300.2

	FY 2024 Actuals	FY 2025 Expenditure Plan	FY 2026 Funding Issue	FY 2026 Total Request
Program: AHA-9-0 Agricultural Consultat	ion and Training			
Non-Appropriated Funds				
Agricultural Consulting and Training Fund (Non-Appropriated)	0.0	4.4	-	4.4
Federal Grants Fund (Non-Appropriated)	2,484.3	4,452.0	-	4,452.0
Arizona Grain Research Fund (Non- Appropriated)	112.1	96.0	-	96.0
Iceberg Lettuce Fund (Non-Appropriated)	69.0	75.0	-	75.0
Arizona Citrus Research Council Fund (Non-Appropriated)	36.7	80.0	-	80.0
Livestock Operator Fire and Flood Assistance Fund (Non-Appropriated)	134.3	3,174.0	-	3,174.0
Livestock and Crop Conservation Fund (Non-Appropriated)	2.5	112.1	-	112.1
Agriculture Administrative Support Fund (Non-Appropriated)	41.7	49.0	-	49.0
Agriculture Designated/Donations Fund (Non-Appropriated)	312.6	373.6	-	373.6
Non-Appropriated Funds Total:	3,193.1	8,416.1	<u> </u>	8,416.1
Agricultural Consultation and Training Total:	3,491.4	8,716.3	-	8,716.3
Sub Program: AHA-9-1 Agricultural Consultat  Expenditure Categories		7.1	_	7.
-IE	7.1			
	402.2	463.9	-	463.9
Personal Services			-	463.9 220.3
Personal Services Employee Related Expenditures	402.2	463.9	- -	220.3
Personal Services Employee Related Expenditures Subtotal Personal Services and ERE	402.2 180.6	463.9 220.3	- - -	220.: <b>684.</b> :
Personal Services  Employee Related Expenditures  Gubtotal Personal Services and ERE  Professional & Outside Services	402.2 180.6 582.8	463.9 220.3 <b>684.2</b>	- - - - -	220.3 <b>684.</b> 3 270.
Personal Services  Employee Related Expenditures  Gubtotal Personal Services and ERE  Professional & Outside Services  Fravel In-State	402.2 180.6 582.8 95.1	463.9 220.3 <b>684.2</b> 270.7	- - - - -	220.3 684.2 270.3 37.3
Personal Services Employee Related Expenditures Subtotal Personal Services and ERE Professional & Outside Services Travel In-State Travel Out-Of-State	402.2 180.6 582.8 95.1 11.3	463.9 220.3 684.2 270.7 37.7	- - - - - -	220.3 684.3 270.3 37.3 12.8
Personal Services Employee Related Expenditures Subtotal Personal Services and ERE Professional & Outside Services Fravel In-State Fravel Out-Of-State Aid To Organizations & Individuals	402.2 180.6 582.8 95.1 11.3 6.4	463.9 220.3 <b>684.2</b> 270.7 37.7 12.5	- - - - - - -	220.3 684.3 270. 37. 12.9 6,790.4
Personal Services Employee Related Expenditures Subtotal Personal Services and ERE Professional & Outside Services Fravel In-State Fravel Out-Of-State Aid To Organizations & Individuals Other Operating Expenditures	402.2 180.6 582.8 95.1 11.3 6.4 2,046.7	463.9 220.3 <b>684.2</b> 270.7 37.7 12.5 6,790.4	- - - - - - -	
Personal Services Employee Related Expenditures Subtotal Personal Services and ERE Professional & Outside Services Travel In-State Travel Out-Of-State Aid To Organizations & Individuals Other Operating Expenditures Capital Outlay	402.2 180.6 582.8 95.1 11.3 6.4 2,046.7	463.9 220.3 <b>684.2</b> 270.7 37.7 12.5 6,790.4	- - - - - - - - -	220.3 684.3 270. 37. 12.9 6,790.4
Personal Services Employee Related Expenditures Subtotal Personal Services and ERE Professional & Outside Services Travel In-State Travel Out-Of-State Aid To Organizations & Individuals Other Operating Expenditures Capital Outlay Capital Equipment Non-Capital Equipment	402.2 180.6 582.8 95.1 11.3 6.4 2,046.7	463.9 220.3 <b>684.2</b> 270.7 37.7 12.5 6,790.4	- - - - - - - - -	220.3 684.2 270.3 37.3 12.9 6,790.4

		FY 2025		
	FY 2024 Actuals	Expenditure Plan	FY 2026 Funding Issue	FY 2026 Total Request
Program: AHA-9-0 Agricultural Consultat	ion and Training			
Sub Program: AHA-9-1 Agricultural Consultat	ion and Training			
Expenditure Categories Total:	3,075.1	8,257.3		8,257.3
Fund Source				
Appropriated Funds				
General Fund (Appropriated)	141.5	141.2	-	141.2
Appropriated Funds Total:	141.5	141.2	-	141.2
Non-Appropriated Funds				
Agricultural Consulting and Training Fund (Non-Appropriated)	0.0	4.4	-	4.4
Federal Grants Fund (Non-Appropriated)	2,484.3	4,452.0	-	4,452.0
Livestock Operator Fire and Flood Assistance Fund (Non-Appropriated)	134.3	3,174.0	-	3,174.0
Livestock and Crop Conservation Fund (Non-Appropriated)	2.5	112.1	-	112.1
Agriculture Administrative Support Fund (Non-Appropriated)	-	-	-	
Agriculture Designated/Donations Fund (Non-Appropriated)	312.6	373.6	-	373.6
Non-Appropriated Funds Total:	2,933.7	8,116.1		8,116.1
Agricultural Consultation and Training Total:	3,075.1	8,257.3	-	8,257.3
Sub Program: AHA-9-2 SLI Agricultural Consu	ultation and Trai	ning		
Expenditure Categories				
TE .	1.3	1.3	-	1.3
Personal Services	77.7	77.6	-	77.6
Employee Related Expenditures	27.7	27.8	-	27.8
Subtotal Personal Services and ERE	105.4	105.4	<u> </u>	105.4
Professional & Outside Services	-	-	-	
Fravel In-State	11.1	8.1	-	8.1
Travel Out-Of-State	0.2	-	-	
Aid To Organizations & Individuals	-	-	-	
Other Operating Expenditures	15.0	15.0	-	15.0

Agency: Arizona Department of Agriculture					
	FY 2024 Actuals	FY 2025 Expenditure Plan	FY 2026 Funding Issue	FY 2026 Total Request	
Program: AHA-9-0 Agricultur	al Consultation and Traini	ng			
Sub Program: AHA-9-2 SLI Agricu	ltural Consultation and Tr	aining			
Capital Outlay	-	-	-	-	
Capital Equipment	-	-	-	-	
Non-Capital Equipment	1.8	7.2	-	7.2	
Fransfers-Out	-	-	-		
Expenditure Categorie	s Total: 133.5	135.7	-	135.7	
Fund Source					
Appropriated Funds					
General Fund (Appropriated)	133.5	135.7	-	135.7	
Appropriated Fund	s Total: 133.5	135.7	-	135.7	
Agricultural Consultation and T	Training 422 F	405.5		125	
Agricultural Consultation and I	raining 133.5 Total:	135.7	-	135.7	
Sub Program: AHA-9-3 SLI Agricu	Total:			135.7	
Sub Program: AHA-9-3 SLI Agricu  Expenditure Categories	Total:			135.7	
Sub Program: AHA-9-3 SLI Agricu  Expenditure Categories  TE	Total:		- - -	135.7	
Expenditure Categories TE Personal Services	Total:		- - - -	135.7	
Expenditure Categories  TE  Personal Services Employee Related Expenditures	Total:		- - - -	135.1	
Expenditure Categories  TE  Personal Services Employee Related Expenditures Subtotal Personal Services and ERE	Total:		- - - -	135.7	
Expenditure Categories  TE  Personal Services Employee Related Expenditures Subtotal Personal Services and ERE Professional & Outside Services	Total:		- - - - - - -	135.7	
Expenditure Categories  TE  Personal Services Employee Related Expenditures Subtotal Personal Services and ERE  Professional & Outside Services  Travel In-State	Total:		- - - - - - -	135.7	
Expenditure Categories  TE  Personal Services Employee Related Expenditures Subtotal Personal Services and ERE Professional & Outside Services Travel In-State Travel Out-Of-State	Total:		- - - - - - - - -	135./	
Expenditure Categories  TE  Personal Services Employee Related Expenditures Subtotal Personal Services and ERE Professional & Outside Services Travel In-State Travel Out-Of-State Aid To Organizations & Individuals	Total:		- - - - - - - - - -		
Expenditure Categories  TE  Personal Services Employee Related Expenditures Subtotal Personal Services and ERE Professional & Outside Services Travel In-State Travel Out-Of-State Aid To Organizations & Individuals Other Operating Expenditures	Total:  Iltural Employment Relation		- - - - - - - - - - -		
Expenditure Categories  FTE  Personal Services Employee Related Expenditures Subtotal Personal Services and ERE Professional & Outside Services Fravel In-State Fravel Out-Of-State Aid To Organizations & Individuals Other Operating Expenditures Capital Outlay	Total:  Iltural Employment Relation		- - - - - - - - - - - - -		
Expenditure Categories  TE  Personal Services Employee Related Expenditures Subtotal Personal Services and ERE Professional & Outside Services Travel In-State Travel Out-Of-State Aid To Organizations & Individuals Other Operating Expenditures Capital Outlay Capital Equipment	Total:  Iltural Employment Relation		- - - - - - - - - - - -		
Sub Program: AHA-9-3 SLI Agricu	Total:  Iltural Employment Relation		- - - - - - - - - - - - - -	23.3	

	IOI AII I UII			
Agency: Arizona Departme	nt of Agriculture			
	FY 2024 Actuals	FY 2025 Expenditure Plan	FY 2026 Funding Issue	FY 2026 Total Request
Program: AHA-9-0 Agricultural Cons	ultation and Training			
Sub Program: AHA-9-3 SLI Agricultural E	mployment Relations	s Board		
Fund Source				
Appropriated Funds				
General Fund (Appropriated)	23.3	23.3	_	23.3
Appropriated Funds Total:	23.3	23.3	-	23.3
Agricultural Consultation and Training Total:	23.3	23.3	-	23.3
Sub Program: AHA-9-4 Commodity Counce  Expenditure Categories	cils and Board and C	ommission Supp	oort	
FTE	0.4	0.4	-	0.4
Personal Services	27.9	30.6	-	30.6
Employee Related Expenditures	8.7	10.1	-	10.1
Subtotal Personal Services and ERE	36.7	40.7	-	40.7
Professional & Outside Services	55.8	48.5	-	48.5
Travel In-State	1.7	3.5	-	3.5
Travel Out-Of-State	-	-	-	-
Aid To Organizations & Individuals	138.5	179.0	-	179.0
Other Operating Expenditures	26.8	28.3	-	28.3
Capital Outlay	-	-	-	-
Capital Equipment	-	-	-	-
Non-Capital Equipment	-	-	-	-
Transfers-Out	-	-	-	-

Agency: Arizona Dep	artment of Agriculture			
	FY 2024 Actuals	FY 2025 Expenditure Plan	FY 2026 Funding Issue	FY 2026 Total Request
Program: AHA-9-0 Agricultural	Consultation and Training			
Sub Program: AHA-9-4 Commodity	Councils and Board and C	ommission Supp	ort	
Fund Source				
Non-Appropriated Funds				
Arizona Grain Research Fund (Non- Appropriated)	112.1	96.0	-	96.0
Iceberg Lettuce Fund (Non-Appropriated)	69.0	75.0	-	75.0
Arizona Citrus Research Council Fund (Non Appropriated)	36.7	80.0	-	80.0
Agriculture Administrative Support Fund (Non-Appropriated)	41.7	49.0	-	49.0
Non-Appropriated Funds 1	Total: 259.5	300.0	-	300.0
Agricultural Consultation and Tra	ining 259.5 Total:	300.0	-	300.0

### Program Budget Unit Summary of Expenditure and Budget Request for All Funds

	FY 2024 Actuals	FY 2025 Expenditure Plan	FY 2026 Funding Issue	FY 2026 Total Request
Program: AHA-10-0 Commodity Developm	nent and Promoti	on		
Expenditure Categories				
FTE	30.0	31.5	-	31.5
Personal Services	1,686.5	1,820.0	-	1,820.0
Employee Related Expenditures	618.4	702.3	-	702.3
Subtotal Personal Services and ERE	2,304.9	2,522.3	-	2,522.3
Professional & Outside Services	5.0	168.8	-	168.8
Travel In-State	3.2	18.7	-	18.7
Travel Out-Of-State	15.9	30.0	-	30.0
Aid To Organizations & Individuals	-	-	-	-
Other Operating Expenditures	1,258.3	1,760.8	-	1,760.8
Capital Outlay	53.3	500.0	-	500.0
Capital Equipment	24.2	227.5	-	227.5
Non-Capital Equipment	29.2	48.5	-	48.5
Transfers-Out	-	-	-	-
Expenditure Categories Total:	3,693.9	5,276.6		5,276.6
Fund Source				
Non-Appropriated Funds				
Commodity Promotion Fund (Non-Appropriated)	5.0	5.0	-	5.0
Federal Grants Fund (Non-Appropriated)	497.1	212.5	-	212.5
Cotton Research and Protection Council Fund (Non-Appropriated)	3,191.8	5,059.1	-	5,059.1
Non-Appropriated Funds Total:	3,693.9	5,276.6	-	5,276.6
Commodity Development and Promotion Total:	3,693.9	5,276.6	-	5,276.6
Sub Program: AHA-10-1 Commodity Developm	nent and Promoti	ion		
Expenditure Categories				
FTE	30.0	31.5	-	31.5
Personal Services	1,686.5	1,820.0	-	1,820.0
Employee Related Expenditures	618.4	702.3	-	702.3
Subtotal Personal Services and ERE	2,304.9	2,522.3	-	2,522.3

PBU Summary

Date Printed:

Agency: Arizona Departmen	t of Agriculture			
	FY 2024 Actuals	FY 2025 Expenditure Plan	FY 2026 Funding Issue	FY 2026 Total Request
Program: AHA-10-0 Commodity Develo	pment and Promot	ion		
Sub Program: AHA-10-1 Commodity Develo	pment and Promot	ion		
Professional & Outside Services	5.0	168.8	-	168.8
Travel In-State	3.2	18.7	-	18.7
Travel Out-Of-State	15.9	30.0	-	30.0
Aid To Organizations & Individuals	-	-	-	-
Other Operating Expenditures	1,258.3	1,760.8	-	1,760.8
Capital Outlay	53.3	500.0	-	500.0
Capital Equipment	24.2	227.5	-	227.5
Non-Capital Equipment	29.2	48.5	-	48.5
Transfers-Out	-	-	-	-
Expenditure Categories Total:	3,693.9	5,276.6	-	5,276.6
Fund Source				
Non-Appropriated Funds				
Commodity Promotion Fund (Non-Appropriated)	5.0	5.0	-	5.0
Federal Grants Fund (Non-Appropriated)	497.1	212.5	-	212.5
Cotton Research and Protection Council Fund (Non-Appropriated)	3,191.8	5,059.1	-	5,059.1
Non-Appropriated Funds Total:	3,693.9	5,276.6	-	5,276.6
Commodity Development and Promotion Total:	3,693.9	5,276.6	-	5,276.6

Agency: Arizona Department	of Agriculture			
	FY 2024 Actuals	FY 2025 Expenditure Plan	FY 2026 Funding Issue	FY 2026 Total Request
Program: AHA-11-0 Weights and Measu	res	-		
Expenditure Categories				
FTE	28.2	28.2	-	28.2
Personal Services	1,247.9	1,407.3	_	1,407.3
Employee Related Expenditures	561.1	669.5	<u>-</u>	669.5
Subtotal Personal Services and ERE	1,809.0	2,076.8	-	2,076.8
— Professional & Outside Services	189.8	275.3	-	275.3
Travel In-State	255.9	280.6	_	280.6
Travel Out-Of-State	14.2	22.8	_	22.8
Aid To Organizations & Individuals	_	_	_	-
Other Operating Expenditures	235.6	209.9	_	209.9
Capital Outlay	_	_	_	-
Capital Equipment	-	30.0	_	30.0
Non-Capital Equipment	11.3	41.1	_	41.1
Transfers-Out	-	-	-	-
Expenditure Categories Total:	2,515.9	2,936.5		2,936.5
Fund Source				
Appropriated Funds				
General Fund (Appropriated)	932.6	1,320.8	-	1,320.8
Air Quality Fund (Appropriated)	1,583.3	1,615.7	-	1,615.7
Appropriated Funds Total:	2,515.9	2,936.5	-	2,936.5
— Non-Appropriated Funds				
Pest Management Trust Fund (Non- Appropriated)	-	-	-	-
Non-Appropriated Funds Total:	-	-	-	-
Weights and Measures Total:	2,515.9	2,936.5	-	2,936.5
Sub Program: AHA-11-1 Weights and Measu	res			
Expenditure Categories				
FTE	28.2	28.2	-	28.2
Personal Services	1,247.9	1,407.3	-	1,407.3

Agency: Ariz	Arizona Department of Agriculture					
		FY 2024 Actuals	FY 2025 Expenditure Plan	FY 2026 Funding Issue	FY 2026 Total Request	
Program: AHA-11-0 Wei	ghts and Measures	5				
Sub Program: AHA-11-1 Wei	ghts and Measures	5				
Subtotal Personal Services and E	RE	1,809.0	2,076.8	-	2,076.8	
Professional & Outside Services		189.8	275.3	-	275.3	
Travel In-State		255.9	280.6	-	280.6	
Travel Out-Of-State		14.2	22.8	-	22.8	
Aid To Organizations & Individuals		-	-	-	-	
Other Operating Expenditures		235.6	209.9	-	209.9	
Capital Outlay		-	-	-	-	
Capital Equipment		-	30.0	-	30.0	
Non-Capital Equipment		11.3	41.1	-	41.1	
Transfers-Out		-	-	-	-	
Expenditure Ca	tegories Total:	2,515.9	2,936.5		2,936.5	
Fund Source						
Appropriated Funds						
General Fund (Appropriated)		932.6	1,320.8	-	1,320.8	
Air Quality Fund (Appropriated)		1,583.3	1,615.7	-	1,615.7	
Appropriate	d Funds Total:	2,515.9	2,936.5	-	2,936.5	
Non-Appropriated Funds						
Pest Management Trust Fund (No Appropriated)	on-	-	-	-	-	
Non-Appropriate	d Funds Total:	-	-	-	-	
Weights and M	easures Total:	2,515.9	2,936.5	-	2,936.5	

Agency: Arizona Department	of Agriculture			
	FY 2024 Actuals	FY 2025 Expenditure Plan	FY 2026 Funding Issue	FY 2026 Total Request
Program: AHA-12-0 Pest Management	_			
Firm and district Casta manifes				
Expenditure Categories  FTE	19.5	19.5	<del>-</del>	19.5
Personal Services	813.1	950.0	-	950.0
Employee Related Expenditures	334.8	360.0	-	360.0
Subtotal Personal Services and ERE	1,147.9	1,310.0	-	1,310.0
Professional & Outside Services	-	40.0	-	40.0
Travel In-State	63.0	60.0	-	60.0
Travel Out-Of-State	5.3	3.0	-	3.0
Aid To Organizations & Individuals	-	-	-	-
Other Operating Expenditures	117.7	110.9	-	110.9
Capital Outlay	-	-	-	-
Capital Equipment	-	-	-	-
Non-Capital Equipment	10.3	10.0	-	10.0
Transfers-Out	-	-	-	-
Expenditure Categories Total:	1,344.2	1,533.9	-	1,533.9
Fund Source				
Appropriated Funds				
Federal Grants Fund (Appropriated)	-	-	-	-
Appropriated Funds Total:	-	-	-	-
Non-Appropriated Funds				
Federal Grants Fund (Non-Appropriated)	55.1	33.9	_	33.9
Pest Management Trust Fund (Non- Appropriated)	1,289.1	1,500.0	-	1,500.0
Non-Appropriated Funds Total:	1,344.2	1,533.9	-	1,533.9
Pest Management Total:	1,344.2	1,533.9	-	1,533.9
Sub Program: AHA-12-1 Pest Management				
Expenditure Categories				
FTE	19.5	19.5	-	19.5
Personal Services	813.1	950.0	_	950.0
Employee Related Expenditures	334.8	360.0	<b>-</b>	360.0
Date Printed: 9/3/2024 9:52:44 AM	PBU Summary		dollars are presented in	

Agency: Ariz	ona Department of	Agriculture			
		FY 2024 Actuals	FY 2025 Expenditure Plan	FY 2026 Funding Issue	FY 2026 Total Request
Program: AHA-12-0 Pes	t Management				
Sub Program: AHA-12-1 Pes	t Management				
Subtotal Personal Services and I	ERE	1,147.9	1,310.0	-	1,310.0
Professional & Outside Services		-	40.0	-	40.0
Travel In-State		63.0	60.0	-	60.0
Travel Out-Of-State		5.3	3.0	-	3.0
Aid To Organizations & Individuals		-	-	-	-
Other Operating Expenditures		117.7	110.9	-	110.9
Capital Outlay		-	-	-	-
Capital Equipment		-	-	-	-
Non-Capital Equipment		10.3	10.0	-	10.0
Transfers-Out		-	-	-	-
Expenditure Ca	tegories Total:	1,344.2	1,533.9	-	1,533.9
Fund Source					
Appropriated Funds					
Federal Grants Fund (Appropriate	ed)	-	-	-	-
Appropriate	ed Funds Total:	-	-	-	-
Non-Appropriated Funds					
Federal Grants Fund (Non-Appro	priated)	55.1	33.9	-	33.9
Pest Management Trust Fund (No Appropriated)	on-	1,289.1	1,500.0	-	1,500.0
Non-Appropriate	ed Funds Total:	1,344.2	1,533.9		1,533.9
Pest Man	agement Total:	1,344.2	1,533.9	-	1,533.9

Agency: Arizona Department	o. Agriculturo	FY 2025		
_	FY 2024 Actuals	Expenditure Plan	FY 2026 Funding Issue	FY 2026 Total Reques
Program: AHA-1-0 Food Safety and Qua	llity Assurance			
Fund: AA1000 General Fund				
Appropriated				
Personal Services	1,099.0	1,193.1	124.1	1,317.2
Employee Related Expenditures	467.0	562.0	56.2	618.
Subtotal Personal Services and ERE	1,566.0	1,755.1	180.3	1,935.4
Professional & Outside Services	-	-	107.7	107.
Travel In-State	277.2	284.0	74.4	358.4
Travel Out-Of-State	6.9	10.0	-	10.0
Aid To Organizations & Individuals	-	-	-	
Other Operating Expenditures	165.6	144.9	20.4	165.
Capital Outlay	-	-	-	
Capital Equipment	-	-	-	
Non-Capital Equipment	1.8	-	1.5	1.5
Transfers-Out	-	-	-	
Expenditure Categories Total:	2,017.5	2,194.0	384.3	2,578.3
General Fund Total:	2,017.5	2,194.0	384.3	2,578.
Fund: AH2000 Federal Grants Fund				
Non-Appropriated				
Personal Services	401.3	466.1	-	466.
Employee Related Expenditures	169.2	238.0	-	238.
Subtotal Personal Services and ERE	570.5	704.1	-	704.
Professional & Outside Services	147.2	61.2	-	61.:
Travel In-State	36.0	63.2	-	63.:
Travel Out-Of-State	6.8	5.5	-	5.
Aid To Organizations & Individuals	45.0	45.2	-	45.:
Other Operating Expenditures	67.3	106.5	-	106.
Capital Outlay	-	-	-	
Capital Equipment	-	-	-	
Non-Capital Equipment	2.4	-	-	
Transfers-Out	520.4	590.0	-	590.

Date Printed: 9/3/2024 9:52:44 AM

Agency:	Arizona Department o	f Agriculture			
		FY 2024 Actuals	FY 2025 Expenditure Plan	FY 2026 Funding Issue	FY 2026 Total Request
Program: AHA	-1-0 Food Safety and Qual	ity Assurance			
Fund: AH20	000 Federal Grants Fund				
Evne	anditure Categories Totals	1,395.5	4 575 7		1,575.7
Expe	enditure Categories Total:	1,393.5	1,575.7	<u> </u>	1,575.7
F	ederal Grants Fund Total:	1,395.5	1,575.7		1,575.7
Fund: AH20	O22 State Egg Inspection	Fund			
Non-Appropriated					
Personal Services		1,161.8	1,280.0	-	1,280.0
Employee Related Expe	enditures	443.5	502.0	-	502.0
Subtotal Personal Ser	vices and ERE	1,605.3	1,782.0	-	1,782.0
Professional & Outside	Services	0.1	150.0	-	150.0
Travel In-State		116.6	120.0	-	120.0
Travel Out-Of-State		11.0	12.0	-	12.0
Aid To Organizations &	Individuals	-	-	-	-
Other Operating Expend	ditures	87.5	76.3	-	76.3
Capital Outlay		-	-	-	-
Capital Equipment		-	-	-	-
Non-Capital Equipment		11.4	20.0	-	20.0
Transfers-Out		-	-	-	-
Expe	enditure Categories Total:	1,831.8	2,160.3		2,160.3
State Eg	gg Inspection Fund Total:	1,831.8	2,160.3		2,160.3
Fund: AH2	113 Arizona Federal-State	Inspection Fund	1		
Non-Appropriated	1				
Personal Services		4,757.2	4,281.7	_	4,281.7
Employee Related Expe	enditures	1,521.5	1,814.1	-	1,814.1
Subtotal Personal Ser		6,278.7	6,095.8	-	6,095.8
Professional & Outside	Services	1,386.9	997.4	-	997.4
Travel In-State		205.4	221.5	-	221.5
Travel Out-Of-State		13.5	32.5	-	32.5
Aid To Organizations &	Individuals	-	-	-	-

Date Printed: 9/3/2024 9:52:44 AM PBU Individual

		FY 2024 Actuals	FY 2025 Expenditure Plan	FY 2026 Funding Issue	FY 2026 Total Request
Program:	AHA-1-0 Food Safety and Quali	ty Assurance			
Fund:	AH2113 Arizona Federal-State	Inspection Fund			
Other Operating E	Expenditures	1,149.8	1,503.6	-	1,503.6
Capital Outlay		10.1	5,300.0	-	5,300.0
Capital Equipmen	nt	8.6	-	-	-
Non-Capital Equip	pment	188.1	426.8	-	426.8
Transfers-Out		-	-	-	-
	Expenditure Categories Total:	9,241.2	14,577.6	-	14,577.6
Arizona Federal-State Inspection Fund Total:					
	Total:  AH2260 Citrus, Fruit and Vege	9,241.2 table Revolving I	14,577.6 Fund		14,577.6
Fund:	Total:  AH2260 Citrus, Fruit and Vege				14,577.6
Fund: Non-Appropri	Total:  AH2260 Citrus, Fruit and Vegeriated	table Revolving I	Fund		
Fund: Non-Appropri Personal Services	Total:  AH2260 Citrus, Fruit and Vege  iated	table Revolving I	Fund 182.0		182.0
Fund: Non-Appropri Personal Services Employee Related	Total:  AH2260 Citrus, Fruit and Vege  iated	table Revolving I	Fund	- - - -	
Fund: Non-Appropri Personal Services Employee Related Subtotal Personal	AH2260 Citrus, Fruit and Vege riated s d Expenditures al Services and ERE	154.2 66.0	Fund 182.0 93.6	- - - - -	182.0 93.6
Fund: Non-Appropri Personal Services Employee Related Subtotal Personal Professional & Ou	AH2260 Citrus, Fruit and Vege riated s d Expenditures al Services and ERE	154.2 66.0	Fund 182.0 93.6	- - - - - - -	182.0 93.6
Fund: Non-Appropri Personal Services Employee Related	AH2260 Citrus, Fruit and Vegeriated s d Expenditures al Services and ERE utside Services	154.2 66.0	182.0 93.6 275.6	- - - - - - -	182.0 93.6 275.6
Fund: Non-Appropri Personal Services Employee Related Subtotal Personal Professional & Out Travel In-State Travel Out-Of-Sta	AH2260 Citrus, Fruit and Vege riated s d Expenditures al Services and ERE utside Services	154.2 66.0 220.3	182.0 93.6 275.6 - 13.3	- - - - - - - -	182.0 93.6 <b>275.6</b> -
Fund:  Non-Appropri Personal Services Employee Related Subtotal Personal Professional & Outlines	AH2260 Citrus, Fruit and Vegeriated s d Expenditures al Services and ERE utside Services ate ions & Individuals	154.2 66.0 220.3	182.0 93.6 275.6 - 13.3	- - - - - - - - -	182.0 93.6 <b>275.6</b> -
Fund:  Non-Appropri Personal Services Employee Related Subtotal Personal Professional & Ou Travel In-State Travel Out-Of-Stat Aid To Organization	AH2260 Citrus, Fruit and Vegeriated s d Expenditures al Services and ERE utside Services ate ions & Individuals	154.2 66.0 220.3 - (1.0)	182.0 93.6 275.6 - 13.3 5.0	- - - - - - - - - -	182.0 93.6 <b>275.6</b> - 13.3 5.0
Fund:  Non-Appropri Personal Services Employee Related Subtotal Personal Professional & Ou Travel In-State Travel Out-Of-Stat Aid To Organization Other Operating E	AH2260 Citrus, Fruit and Vegeriated s d Expenditures al Services and ERE utside Services ate ions & Individuals Expenditures	154.2 66.0 220.3 - (1.0)	182.0 93.6 275.6 - 13.3 5.0	- - - - - - - - - - -	182.0 93.6 <b>275.6</b> - 13.3 5.0
Fund:  Non-Approprion Personal Services Employee Related Subtotal Personal Professional & Ou Travel In-State Travel Out-Of-State Aid To Organizatio Other Operating E	AH2260 Citrus, Fruit and Vegeriated s d Expenditures al Services and ERE utside Services ate ions & Individuals Expenditures	154.2 66.0 220.3 - (1.0)	182.0 93.6 275.6 - 13.3 5.0	- - - - - - - - - - - - -	182.0 93.6 <b>275.6</b> - 13.3 5.0
Fund:  Non-Appropri Personal Services Employee Related Subtotal Personal Professional & Outled Travel In-State Travel Out-Of-State Aid To Organization Other Operating E Capital Outlay Capital Equipmen	AH2260 Citrus, Fruit and Vegeriated s d Expenditures al Services and ERE utside Services ate ions & Individuals Expenditures	154.2 66.0 220.3 - (1.0) - 33.8	182.0 93.6 275.6 - 13.3 5.0 - 38.7 -	- - - - - - - - - - - - - -	182.0 93.6 <b>275.6</b> - 13.3 5.0 - 38.7
Fund:  Non-Appropri Personal Services Employee Related Subtotal Personal Professional & Ou Travel In-State Travel Out-Of-State Aid To Organizatio Other Operating E Capital Outlay Capital Equipment	AH2260 Citrus, Fruit and Vegeriated s d Expenditures al Services and ERE utside Services ate ions & Individuals Expenditures	154.2 66.0 220.3 - (1.0) - 33.8	182.0 93.6 275.6 - 13.3 5.0 - 38.7 -	- - - - - - - - - - - - -	182.0 93.6 <b>275.6</b> - 13.3 5.0 - 38.7

Non-Appropriated

## Program Budget Unit Summary of Expenditure and Budget Request for Selected Funds

Agency:	Arizona Department				
		FY 2024 Actuals	FY 2025 Expenditure Plan	FY 2026 Funding Issue	FY 2020 Total Reques
Program: AH	A-1-0 Food Safety and Qu	ality Assurance			
Fund: AH	2368 Leafy Green Marketi	ing Committee Fun	d		
Personal Services		-	-	-	
Employee Related Ex	penditures	-	-	-	
Subtotal Personal Se	ervices and ERE	-	-	-	
Professional & Outsid	e Services	301.3	403.0	-	403.
Гravel In-State		1.8	3.5	-	3.
Travel Out-Of-State		9.6	10.5	-	10.
Aid To Organizations	& Individuals	-	-	-	
Other Operating Expe	nditures	231.7	106.1	-	106.
Capital Outlay		-	-	-	
Capital Equipment		-	-	-	
Non-Capital Equipme	nt	-	-	-	
Transfers-Out		-	-	-	
Exp	penditure Categories Total:	544.4	523.1	-	523.
Leafy Green	Marketing Committee Fund Total:	544.4	523.1	-	523
Prog	ram Total for Select Funds:	15,284.6	21,373.8	384.3	21,758
	A-1-1 Animal Products Fo	od Safety and Qua	lity Inspection		
Personal Services		1,099.0	1,193.1	67.6	1,260.
Employee Related Ex	penditures	467.0	562.0	29.4	591.
Subtotal Personal Se	ervices and ERE	1,566.0	1,755.1	97.0	1,852.
Professional & Outsid	e Services	-	-	-	
Travel In-State		277.2	284.0	60.0	344.
Γravel Out-Of-State		6.9	10.0	-	10.0
Aid To Organizations	& Individuals	-	-	-	
Other Operating Expe	nditures	165.6	144.9	7.3	152.
Capital Outlay		-	-	-	
Capital Equipment		-	-	-	

PBU Individual

Date Printed:

# Program Budget Unit Summary of Expenditure and Budget Request for Selected Funds

Agency:		Arizona Department o	of Agriculture			
			FY 2024 Actuals	FY 2025 Expenditure Plan	FY 2026 Funding Issue	FY 2026 Total Request
Program:	AHA-1-0	Food Safety and Qual	lity Assurance	_		
Sub Program:	AHA-1-1	Animal Products Foo	d Safety and Qua	lity Inspection		
Fund:	AA1000	General Fund				
Non-Capital Equ	ipment		1.8	-	-	-
Transfers-Out			-	-	-	-
	Expendit	ure Categories Total:	2,017.5	2,194.0	164.3	2,358.3
		General Fund Total:	2,017.5	2,194.0	164.3	2,358.3
Fund:	AH2000	Federal Grants Fund				
Non-Approp						
Personal Service			_	_	_	_
Employee Relate		ıres	-	-	_	-
Subtotal Persor	· ·	<del></del>	-	-	_	-
Professional & C	Outside Servi	ices	-	<u> </u>	-	-
Travel In-State			-	-	-	-
Travel Out-Of-St	tate		-	-	-	-
Aid To Organiza	tions & Indiv	iduals	-	-	-	-
Other Operating	Expenditure	es	-	-	-	-
Capital Outlay			-	-	-	-
Capital Equipme	ent		-	-	-	-
Non-Capital Equ	ipment		-	-	-	-
Transfers-Out			515.9	585.0	-	585.0
	Expendit	ure Categories Total:	515.9	585.0	-	585.0
	Federa	al Grants Fund Total:	515.9	585.0		585.0
Fund:	AH2022	State Egg Inspection	Fund			
Non-Approp	riated					
Personal Service			1,161.8	1,280.0	_	1,280.0
Employee Relate		ıres	443.5	502.0	-	502.0

PBU Individual

Date Printed:

of Agriculture			
FY 2024 Actuals	FY 2025 Expenditure Plan	FY 2026 Funding Issue	FY 2026 Total Request
lity Assurance			
d Safety and Qua	lity Inspection		
Fund			
0.1	150.0	-	150.0
116.6	120.0	-	120.0
11.0	12.0	-	12.0
-	-	-	-
87.5	76.3	-	76.3
-	-	-	-
-	-	-	
11.4	20.0	-	20.0
-	-	-	-
1,831.8	2,160.3		2,160.3
1,831.8	2,160.3		2,160.
4,365.3	4,939.3	164.3	5,103.0
ardization and Ins	spection		
-	-	56.5	56.5
-	-	26.8	26.8
-	-	83.3	83.3
-	-	107.7	107.7
-	-	14.4	14.4
-	-	-	
-	-	-	-
-	-	13.1	13.1
-	-	-	-
-	-	-	-
-	-	1.5	1.5
-	-	-	-
PBU Individual	All	dollars are presented in	thousands (not FTE
	FY 2024 Actuals  lity Assurance  d Safety and Qua  Fund  0.1 116.6 11.0 - 87.5 11.4 - 1,831.8 1,831.8 4,365.3  ardization and Ins	FY 2024   Expenditure   Plan	FY 2024   Expenditure   Plan   FY 2026   Funding Issue

## Program Budget Unit Summary of Expenditure and Budget Request for Selected Funds

		FY 2024 Actuals	FY 2025 Expenditure Plan	FY 2026 Funding Issue	FY 2026 Total Request
Program: Al	HA-1-0 Food Safety and Quali	ity Assurance			
Sub Program: Al	HA-1-2 Fresh Produce Standa	ardization and In	spection		
Fund: A	A1000 General Fund				
E	xpenditure Categories Total:			220.0	220.0
	General Fund Total:			220.0	220.0
Fund: Al	12000 Federal Grants Fund				
Non-Appropriat	ed				
Personal Services		401.3	466.1	-	466.1
Employee Related E	xpenditures	169.2	238.0	-	238.0
Subtotal Personal S	Services and ERE	570.5	704.1	-	704.1
Professional & Outsi	de Services	147.2	61.2	-	61.2
Travel In-State		36.0	63.2	-	63.2
Travel Out-Of-State		6.8	5.5	-	5.5
Aid To Organizations	s & Individuals	45.0	45.2	-	45.2
Other Operating Exp	enditures	67.3	106.5	-	106.5
Capital Outlay		-	-	-	-
Capital Equipment		-	-	-	-
Non-Capital Equipme	ent	2.4	-	-	-
Transfers-Out		4.5	5.0	-	5.0
E	xpenditure Categories Total:	879.6	990.7		990.7
	Federal Grants Fund Total:	879.6	990.7		990.7
Fund: Al	H2113 Arizona Federal-State	Inspection Fund			
Non-Appropriat	ed				
Personal Services		4,757.2	4,281.7	-	4,281.7
Employee Related E	xpenditures	1,521.5	1,814.1	-	1,814.1
Subtotal Personal S	Services and ERE	6,278.7	6,095.8	-	6,095.8
Professional & Outsi	de Services	1,386.9	997.4	-	997.4
Travel In-State		205.4	221.5	_	221.5

PBU Individual

Date Printed:

	izona Department of	7 tgi iouituio			
		FY 2024 Actuals	FY 2025 Expenditure Plan	FY 2026 Funding Issue	FY 2026 Total Request
Program: AHA-1-0 Fo	od Safety and Quali	ty Assurance			
Sub Program: AHA-1-2 Fre	esh Produce Standa	rdization and Ins	spection		
Fund: AH2113 Ari	izona Federal-State	Inspection Fund			
Travel Out-Of-State		13.5	32.5	-	32.5
Aid To Organizations & Individuals	S	-	-	-	-
Other Operating Expenditures		1,149.8	1,503.6	-	1,503.6
Capital Outlay		10.1	5,300.0	-	5,300.0
Capital Equipment		8.6	-	-	-
Non-Capital Equipment		188.1	426.8	-	426.8
Transfers-Out		-	-	-	-
Expenditure C	ategories Total:	9,241.2	14,577.6	-	14,577.6
Arizona Federal-State I	Inspection Fund Total:	9,241.2	14,577.6		14,577.6
	trus, Fruit and Veget	able Revolving	Fund		
Fund: AH2260 Cit  Non-Appropriated  Personal Services	trus, Fruit and Veget	table Revolving	Fund 182.0	_	182.0
Non-Appropriated Personal Services	trus, Fruit and Veget	154.2	182.0	-	
Non-Appropriated  Personal Services  Employee Related Expenditures	]			- -	93.6
Non-Appropriated  Personal Services  Employee Related Expenditures	]	154.2 66.0	182.0 93.6	- - - -	93.6
Non-Appropriated  Personal Services  Employee Related Expenditures  Subtotal Personal Services and  Professional & Outside Services	]	154.2 66.0	182.0 93.6	- - - -	93.6 <b>275.6</b>
Non-Appropriated  Personal Services  Employee Related Expenditures  Subtotal Personal Services and  Professional & Outside Services  Travel In-State	]	154.2 66.0	182.0 93.6 <b>275.6</b>	- - - - - -	93.6 <b>275.6</b> - 13.3
Non-Appropriated  Personal Services  Employee Related Expenditures  Subtotal Personal Services and  Professional & Outside Services  Travel In-State  Travel Out-Of-State	ERE	154.2 66.0 <b>220.3</b>	182.0 93.6 <b>275.6</b> - 13.3	- - - - - -	93.6 <b>275.6</b> - 13.3
Non-Appropriated  Personal Services  Employee Related Expenditures  Subtotal Personal Services and  Professional & Outside Services  Travel In-State  Travel Out-Of-State  Aid To Organizations & Individuals	ERE	154.2 66.0 <b>220.3</b>	182.0 93.6 <b>275.6</b> - 13.3	- - - - - - -	93.6 <b>275.6</b> - 13.3 5.0
Non-Appropriated  Personal Services  Employee Related Expenditures  Subtotal Personal Services and  Professional & Outside Services  Travel In-State  Travel Out-Of-State  Aid To Organizations & Individuals  Other Operating Expenditures	ERE	154.2 66.0 220.3 - (1.0)	182.0 93.6 <b>275.6</b> - 13.3 5.0	- - - - - - - -	93.6 <b>275.6</b> - 13.3 5.0
Non-Appropriated  Personal Services  Employee Related Expenditures  Subtotal Personal Services and  Professional & Outside Services  Travel In-State  Travel Out-Of-State  Aid To Organizations & Individuals  Other Operating Expenditures  Capital Outlay	ERE	154.2 66.0 220.3 - (1.0)	182.0 93.6 <b>275.6</b> - 13.3 5.0	- - - - - - - -	93.6 <b>275.6</b> - 13.3 5.0
Non-Appropriated  Personal Services  Employee Related Expenditures  Subtotal Personal Services and  Professional & Outside Services  Travel In-State  Travel Out-Of-State  Aid To Organizations & Individuals  Other Operating Expenditures  Capital Outlay  Capital Equipment	ERE	154.2 66.0 220.3 - (1.0)	182.0 93.6 <b>275.6</b> - 13.3 5.0	- - - - - - - - - -	182.0 93.6 <b>275.6</b> - 13.3 5.0 - 38.7 - -
Non-Appropriated  Personal Services  Employee Related Expenditures  Subtotal Personal Services and  Professional & Outside Services  Travel In-State  Travel Out-Of-State  Aid To Organizations & Individuals  Other Operating Expenditures  Capital Outlay  Capital Equipment  Non-Capital Equipment	ERE	154.2 66.0 220.3 - (1.0) - 33.8	182.0 93.6 275.6 - 13.3 5.0 - 38.7 -	- - - - - - - - - -	93.6 275.6 - 13.3 5.0 - 38.7
Non-Appropriated  Personal Services  Employee Related Expenditures  Subtotal Personal Services and  Professional & Outside Services  Travel In-State  Travel Out-Of-State  Aid To Organizations & Individuals  Other Operating Expenditures  Capital Outlay  Capital Equipment  Non-Capital Equipment  Transfers-Out	ERE	154.2 66.0 220.3 - (1.0) - 33.8	182.0 93.6 275.6 - 13.3 5.0 - 38.7 -	- - - - - - - - - -	93.6 275.6 - 13.3 5.0 - 38.7

Agency:		Arizona Department o	of Agriculture			
			FY 2024 Actuals	FY 2025 Expenditure Plan	FY 2026 Funding Issue	FY 2026 Total Request
Program:	AHA-1-0	Food Safety and Qua	lity Assurance			
Sub Program:	AHA-1-2	Fresh Produce Stand	ardization and In	spection		
Fund:	AH2368	Leafy Green Marketin	g Committee Fur	nd		
Non-Approp	riated					
Personal Service	es		-	-	-	-
Employee Relate	ed Expenditu	res	-	-	-	-
Subtotal Person	nal Services	and ERE	-	-	-	-
Professional & O	utside Servi	ces	301.3	403.0	-	403.0
Travel In-State			1.8	3.5	-	3.5
Travel Out-Of-Sta	ate		9.6	10.5	-	10.5
Aid To Organizat	tions & Indivi	duals	-	-	-	-
Other Operating	Expenditure	S	231.7	106.1	-	106.1
Capital Outlay			-	-	-	-
Capital Equipmen	nt		-	-	-	-
Non-Capital Equi	ipment		-	-	-	-
Transfers-Out			-	-	-	-
	Expenditu	re Categories Total:	544.4	523.1	-	523.1
Leafy G	reen Market	ing Committee Fund Total:	544.4	523.1	-	523.1
Sub I	Program To	tal for Select Funds:	10,919.4	16,434.5	220.0	16,654.5

Agency:		Arizona Department o	f Agriculture			
			FY 2024 Actuals	FY 2025 Expenditure Plan	FY 2026 Funding Issue	FY 2026 Total Reques
Program: A	HA-2-0	Non-Food Product Qu	ality Assurance			
Fund: A	H2012	Commercial Feed Fun	d			
Non-Appropriat	ted					
Personal Services			134.8	225.0	-	225.0
Employee Related E	Expenditure	es	59.9	90.0	<del>-</del>	90.0
Subtotal Personal	Services a	and ERE	194.7	315.0	-	315.0
Professional & Outs	ide Service	es —	-	-	-	-
Travel In-State			6.5	9.5	-	9.5
Travel Out-Of-State	:		0.6	2.0	-	2.0
Aid To Organization	s & Individ	uals	-	-	-	-
Other Operating Exp	penditures		44.3	47.0	-	47.0
Capital Outlay			-	-	-	-
Capital Equipment			-	0.5	-	0.5
Non-Capital Equipm	nent		-	0.5	-	0.5
Transfers-Out			-	-	-	-
E	Expenditur	e Categories Total:	246.1	374.5		374.5
C	Commercia	al Feed Fund Total:	246.1	374.5		374.5
Fund: A	H2051	Pesticide Fund				
Non-Appropriat	ted					
Personal Services			147.4	215.0	-	215.0
Employee Related E	Expenditure	es	59.2	95.0	-	95.0
Subtotal Personal	Services a	and ERE	206.6	310.0	-	310.0
Professional & Outs	ide Service	es	70.8	140.0	-	140.0
Travel In-State			4.5	10.1	-	10.1
Travel Out-Of-State			10.6	-	-	-
Aid To Organization	s & Individ	uals	-	-	-	-
Other Operating Exp	penditures		42.1	43.0	-	43.0
			_	-	-	-
Capital Outlay						
Capital Outlay Capital Equipment			-	0.5	-	0.5
-	nent		-	0.5 0.5	-	0.5 0.5

## Program Budget Unit Summary of Expenditure and Budget Request for Selected Funds

Agency:	Ar	izona Department o	f Agriculture			
			FY 2024 Actuals	FY 2025 Expenditure Plan	FY 2026 Funding Issue	FY 2026 Total Request
Program:	AHA-2-0 No	on-Food Product Qu	ality Assurance			
Fund:	AH2051 Pe	sticide Fund				
	Expenditure 0	Categories Total:	334.6	504.1	-	504.1
	Pesti	cide Fund Total:	334.6	504.1		504.1
Fund:	AH2064 Se	ed Law Fund				
Non-Appro	opriated					
Personal Serv	rices		37.5	67.0	-	67.0
Employee Rel	ated Expenditures		17.6	34.0	-	34.0
Subtotal Pers	sonal Services and	I ERE	55.0	101.0	_	101.0
Professional 8	& Outside Services		-	-	-	-
Travel In-State	е		-	1.0	-	1.0
Travel Out-Of-	-State		-	-	-	-
Aid To Organi	zations & Individual	S	-	-	-	-
Other Operati	ng Expenditures		24.4	15.3	-	15.3
Capital Outlay	,		-	-	-	-
Capital Equipr	ment		-	10.1	-	10.1
Non-Capital E	quipment		-	0.1	-	0.1
Transfers-Out			-	-	-	-
	Expenditure 0	Categories Total:	79.4	127.5	-	127.5
	Seed	Law Fund Total:	79.4	127.5		127.5
Fund:	AH2081 Fe	ertilizer Materials Fu	nd			
Non-Appro	opriated	1				
Personal Serv	rices		118.5	215.0	-	215.0
Employee Rel	ated Expenditures		45.8	80.0	-	80.0
	sonal Services and	I ERE	164.3	295.0	-	295.0
Professional 8	& Outside Services		-	-	-	-
Travel In-State	е		5.5	8.0	-	8.0
Travel Out-Of	-State		-	1.1	-	1.1
Aid To Organi	zations & Individual	s	-	-	-	-
Other Operation	ng Expenditures		38.8	40.0	-	40.0

PBU Individual

Date Printed:

			FY 2024 Actuals	FY 2025 Expenditure Plan	FY 2026 Funding Issue	FY 2026 Total Request
Program:	AHA-2-0	Non-Food Product Qu	ality Assurance			
Fund:	AH2081	Fertilizer Materials Fu	nd			
Capital Outlay			-	-	-	-
Capital Equipm	ent		-	0.5	-	0.5
Non-Capital Eq	uipment		-	0.5	-	0.5
Transfers-Out			-	-	-	-
	Expenditu	ure Categories Total:	208.6	345.1		345.1
	Fertilizer M	Materials Fund Total:	208.6	345.1		345.
Fund:	AH3011	Agriculture Designate	d/Donations Fun	ıd		
Non-Appro	priated					
Personal Servi	ces		17.7	18.8	-	18.8
Employee Rela	ted Expenditu	ires	8.2	10.7	-	10.7
Subtotal Perso	onal Services	and ERE	25.9	29.5	-	29.5
Professional &	Outside Servi	ces	-	-	-	-
Travel In-State			-	-	-	-
Travel Out-Of-S	State		-	-	-	-
Aid To Organiz	ations & Indivi	iduals	-	-	-	-
Other Operating	g Expenditure	S	-	0.5	-	0.5
Capital Outlay			-	-	-	-
Capital Equipm	ent		-	-	-	-
Non-Capital Eq	uipment		-	-	-	-
Transfers-Out			-	-	-	-
	Expenditu	ure Categories Total:	25.9	30.0	-	30.0
Agricu	Iture Designa	ated/Donations Fund Total:	25.9	30.0		30.0
	Program To	otal for Select Funds:	894.7	1,381.2		1,381.2
	•					

Arizona Department of Agriculture						
FY 2024 Actuals	FY 2025 Expenditure Plan	FY 2026 Funding Issue	FY 2026 Total Request			
Quality Assurance						
Quality Assurance						
und						
134.8	225.0	-	225.0			
59.9	90.0		90.0			
194.7	315.0		315.0			
-	-	-	-			
6.5	9.5	-	9.5			
0.6	2.0	-	2.0			
-	-	-				
44.3	47.0	-	47.0			
-	-	-	-			
-	0.5	-	0.5			
-	0.5	-	0.5			
-	-	-				
246.1	374.5		374.5			
246.1	374.5		374.			
147.4	215.0	-	215.0			
59.2	95.0	_	95.0			
206.6	310.0		310.0			
70.8	140.0	-	140.0			
4.5	10.1	-	10.1			
10.6	_	_				
-	_	_				
42.1	43.0	_	43.0			
-	<u>-</u>	_				
-	0.5	_	0.5			
<del>-</del>		<u>-</u>	0.5			
-	-	-				
PRII Individual	٨١١	dollars are presented in	thousands (not ETE			
	FY 2024 Actuals  Quality Assurance  Quality Assurance  und  134.8 59.9 194.7 - 6.5 0.6 - 44.3 246.1  246.1  147.4 59.2 206.6 70.8 4.5 10.6 - 10.6	FY 2024 Actuals Expenditure Plan  Quality Assurance  Quality Assurance  und  134.8 225.0 59.9 90.0 194.7 315.0	FY 2024 Actuals         Expenditure Plan         FY 2026 Funding Issue           Quality Assurance           Quality Assurance           Jam. Bar. Bar. Bar. Bar. Bar. Bar. Bar. Bar			

## Program Budget Unit Summary of Expenditure and Budget Request for Selected Funds

		FY 2024 Actuals	FY 2025 Expenditure Plan	FY 2026 Funding Issue	FY 2026 Total Request
Program: AHA-	2-0 Non-Food Product Qu	ality Assurance			
Sub Program: AHA-	2-1 Non-Food Product Qu	ality Assurance			
Fund: AH20	51 Pesticide Fund				
Expe	mditure Categories Total:	334.6	504.1		504.1
	Pesticide Fund Total:	334.6	504.1	-	504.1
Fund: AH20	64 Seed Law Fund				
Non-Appropriated					
Personal Services		37.5	67.0	-	67.0
Employee Related Expe	nditures	17.6	34.0	-	34.0
Subtotal Personal Serv	rices and ERE	55.0	101.0	-	101.0
Professional & Outside S	Services	-	-	-	-
Travel In-State		-	1.0	-	1.0
Travel Out-Of-State		-	-	-	-
Aid To Organizations &	ndividuals	-	-	-	-
Other Operating Expend	itures	24.4	15.3	-	15.3
Capital Outlay		-	-	-	-
Capital Equipment		-	10.1	-	10.1
Non-Capital Equipment		-	0.1	-	0.1
Transfers-Out		-	-	-	-
Expe	nditure Categories Total:	79.4	127.5	-	127.5
	Seed Law Fund Total:	79.4	127.5		127.5
Fund: AH20	81 Fertilizer Materials Fur	nd			
Non-Appropriated					
Personal Services		118.5	215.0	-	215.0
Employee Related Expe	nditures	45.8	80.0		80.0
Subtotal Personal Serv	rices and ERE	164.3	295.0	-	295.0
Professional & Outside S	Services	-	-	-	-
Travel In-State		5.5	8.0	-	8.0

PBU Individual

Date Printed:

	Agency: Arizona Department of Agriculture						
		FY 2024 Actuals	FY 2025 Expenditure Plan	FY 2026 Funding Issue	FY 2026 Total Request		
Program: AHA-2-0 N	on-Food Product Qua	ality Assurance					
Sub Program: AHA-2-1 N	on-Food Product Qua	ality Assurance					
Fund: AH2081 Fo	ertilizer Materials Fund						
Travel Out-Of-State		-	1.1	-	1.1		
aid To Organizations & Individuals		-	-	-	-		
Other Operating Expenditures		38.8	40.0	_	40.0		
Capital Outlay		_	-	-	-		
Capital Equipment		_	0.5	-	0.5		
Non-Capital Equipment		_	0.5	_	0.5		
Transfers-Out		-	-	-	-		
Expenditure (	Categories Total:	208.6	345.1		345.1		
reitilizei Mate	erials Fund Total:	208.6	345.1	<u>-</u>	345.1		
Fund: AH3011 A	griculture Designated	d/Donations Fun	d				
Non-Appropriated							
Non-Appropriated							
Personal Services	_	17.7	18.8	-	18.8		
		17.7 8.2	18.8 10.7	- -	18.8 10.7		
Personal Services				- - -	10.7		
Personal Services Employee Related Expenditures		8.2	10.7	- - - -	10.7		
Personal Services Employee Related Expenditures Subtotal Personal Services and		8.2	10.7	- - - -			
Personal Services Employee Related Expenditures Subtotal Personal Services and Professional & Outside Services		8.2	10.7	- - - - -	10.7		
Personal Services Employee Related Expenditures Subtotal Personal Services and Professional & Outside Services Travel In-State	d ERE	8.2	10.7	- - - - - -	10.7		
Personal Services Employee Related Expenditures Subtotal Personal Services and Professional & Outside Services Travel In-State Travel Out-Of-State	d ERE	8.2	10.7	- - - - - - -	10.7		
Personal Services Employee Related Expenditures Subtotal Personal Services and Professional & Outside Services Travel In-State Travel Out-Of-State Aid To Organizations & Individual	d ERE	8.2	10.7 29.5 - - -	- - - - - - -	10.7 29.5 - -		
Personal Services Employee Related Expenditures Subtotal Personal Services and Professional & Outside Services Travel In-State Travel Out-Of-State Aid To Organizations & Individual Other Operating Expenditures	d ERE	8.2	10.7 29.5 - - -	- - - - - - - -	10.7 29.5 - -		
Personal Services Employee Related Expenditures Subtotal Personal Services and Professional & Outside Services Travel In-State Travel Out-Of-State Aid To Organizations & Individual Other Operating Expenditures Capital Outlay	d ERE	8.2	10.7 29.5 - - -	- - - - - - - -	10.7 29.5 - -		
Personal Services Employee Related Expenditures Subtotal Personal Services and Professional & Outside Services Travel In-State Travel Out-Of-State Aid To Organizations & Individual Other Operating Expenditures Capital Outlay Capital Equipment	d ERE	8.2	10.7 29.5 - - -	- - - - - - - - - -	10.7 29.5 - -		
Personal Services Employee Related Expenditures Subtotal Personal Services and Professional & Outside Services Travel In-State Travel Out-Of-State Aid To Organizations & Individual Other Operating Expenditures Capital Outlay Capital Equipment Non-Capital Equipment Transfers-Out	d ERE	8.2	10.7 29.5 - - -	- - - - - - - - - -	10.7 29.5 - -		

Agency:		Arizona Department of Agriculture				
		FY 2024 Actuals	FY 2025 Expenditure Plan	FY 2026 Funding Issue	FY 2026 Total Request	
Program:	AHA-2-0	Non-Food Product Quality Assurance	<b>e</b>			
Sub Program:	AHA-2-1	Non-Food Product Quality Assurance	9			
Sub Program Total for Select Funds:		tal for Select Funds: 894.7	1,381.2	-	1,381.2	

Agency: Arizona Department o	f Agriculture			
	FY 2024 Actuals	FY 2025 Expenditure Plan	FY 2026 Funding Issue	FY 2026 Total Request
Program: AHA-3-0 Animal Disease, Own	ership and Welfa	re Protection		
Fund: AA1000 General Fund				
Appropriated				
Personal Services	1,503.8	1,356.0	182.8	1,538.8
Employee Related Expenditures	606.4	620.8	97.3	718.1
Subtotal Personal Services and ERE	2,110.2	1,976.8	280.1	2,256.9
Professional & Outside Services	74.1	74.0	-	74.0
Travel In-State	620.7	547.8	260.0	807.8
Travel Out-Of-State	18.1	38.1	-	38.1
Aid To Organizations & Individuals	-	-	-	-
Other Operating Expenditures	451.8	210.0	77.2	287.2
Capital Outlay	-	-	<u>-</u>	-
Capital Equipment	28.1	10.0	60.0	70.0
Non-Capital Equipment	1.5	10.0	25.6	35.6
Transfers-Out	9.9	10.0	-	10.0
Expenditure Categories Total:	3,314.4	2,876.7	702.9	3,579.6
General Fund Total:	3,314.4	2,876.7	702.9	3,579.6
Fund: AH2000 Federal Grants Fund				
Non-Appropriated				
Personal Services	93.7	101.9	-	101.9
Employee Related Expenditures	23.2	30.5	_	30.5
Subtotal Personal Services and ERE	116.9	132.4	-	132.4
Professional & Outside Services	57.0	1.7	-	1.7
Travel In-State	9.5	17.2	<u>-</u>	17.2
Travel Out-Of-State	6.5	14.6	-	14.6
Aid To Organizations & Individuals	-	-	-	-
Other Operating Expenditures	4.7	4.1	-	4.1
Capital Outlay	-	-	-	-
Capital Equipment	16.9	-	-	-
Non-Capital Equipment	-	-	-	-
Transfers-Out	-	-	-	-

## Program Budget Unit Summary of Expenditure and Budget Request for Selected Funds

		EV 2024	FY 2025	EV 2020	EV 2000
		FY 2024 Actuals	Expenditure Plan	FY 2026 Funding Issue	FY 2026 Total Request
Program:	AHA-3-0 Animal Disease, Owne	ership and Welfa	re Protection		
Fund:	AH2000 Federal Grants Fund				
	Expenditure Categories Total:	211.6	170.0	-	170.0
	Federal Grants Fund Total:	211.6	170.0		170.0
Fund:	AH2012 Commercial Feed Fun	d			
Non-Appro	priated				
Personal Servi	ices	-	-	-	-
Employee Rela	ated Expenditures	-	-	-	-
Subtotal Pers	onal Services and ERE	-	-	-	-
Professional &	Outside Services	4.7	8.0	-	8.0
Travel In-State	•	-	-	-	-
Travel Out-Of-	State	-	2.0	-	2.0
Aid To Organiz	zations & Individuals	-	25.0	-	25.0
Other Operatin	ng Expenditures	5.7	15.0	-	15.0
Capital Outlay		-	-	-	-
Capital Equipm	nent	-	-	-	-
Non-Capital Ed	quipment	-	-	-	-
Transfers-Out		-	-	-	-
	Expenditure Categories Total:	10.4	50.0	-	50.0
	Commercial Feed Fund Total:	10.4	50.0		50.0
Fund:	AH2065 Livestock Custody Fu	nd			
Non-Appro	priated				
Personal Servi		-	-	-	-
Employee Rela	ated Expenditures	-	-	-	-
	onal Services and ERE	-	-	-	-
Professional &	Outside Services	4.3	30.0	-	30.0
Travel In-State	•	-	-	-	-
Travel Out-Of-	State	-	-	-	-
Aid To Organiz	zations & Individuals	-	-	-	-
Other Operatin	ng Expenditures	1.1	10.0	-	10.0

PBU Individual

Date Printed:

## Program Budget Unit Summary of Expenditure and Budget Request for Selected Funds

			FY 2024 Actuals	FY 2025 Expenditure Plan	FY 2026 Funding Issue	FY 2026 Total Request
Program:	AHA-3-0	Animal Disease, Owne	rship and Welfa	re Protection		
Fund:	AH2065	Livestock Custody Fur	nd			
Capital Outlay			-	-	-	-
Capital Equipm	nent		-	-	-	-
Non-Capital Ed	quipment		-	-	-	-
Transfers-Out			-	-	-	-
	Expenditu	ıre Categories Total:	5.4	40.0		40.0
	Livestock	Custody Fund Total:	5.4	40.0		40.0
Fund:	AH2083	Beef Council Fund				
Non-Appro	priated					
Personal Servi	ices		-	-	-	-
Employee Rela	ated Expenditu	res				
Subtotal Pers		<del></del>	<u> </u>		<u>-</u>	
Professional &		ces	-	-	-	-
Travel In-State			-	-	-	-
Travel Out-Of-			-	-	-	-
Aid To Organiz			-	-	-	-
Other Operation	ig Expenditure	S	410.3	350.0	-	350.0
Capital Outlay	4		-	-	-	-
Capital Equipm Non-Capital Ed			-	-	-	-
Transfers-Out	quipment		-	-	-	-
Transiers-Out			-	-	-	-
	Expenditu	ire Categories Total:	410.3	350.0		350.0
	Beef	Council Fund Total:	410.3	350.0		350.0
Fund:	AH2138	Nuclear Emergency Ma	anagement Fund	<u> </u>		
Appropriat	ed					
Personal Servi	ices		199.9	197.5	-	197.5
Employee Rela	ated Expenditu	res	52.8	83.8		83.8
		·				

PBU Individual

Date Printed:

Agency: Arizona Departme	ent of Agriculture			
	FY 2024 Actuals	FY 2025 Expenditure Plan	FY 2026 Funding Issue	FY 2026 Total Request
Program: AHA-3-0 Animal Disease, 0	Ownership and Welfa	re Protection		
Fund: AH2138 Nuclear Emergen	cy Management Fund	i		
Professional & Outside Services	-	-	-	-
Travel In-State	3.2	10.0	-	10.0
Travel Out-Of-State	3.5	3.2	-	3.2
Aid To Organizations & Individuals	-	-	-	-
Other Operating Expenditures	6.0	14.1	-	14.1
Capital Outlay	-	-	-	-
Capital Equipment	41.2	-	-	-
Non-Capital Equipment	2.4	-	-	-
Transfers-Out	-	-	-	-
Expenditure Categories Total:	309.0	308.6		308.6
Nuclear Emergency Management Fund Total:	309.0	308.6		308.6
Fund: AH2297 Aquaculture Fund  Non-Appropriated	<u> </u>			
Personal Services	<u>-</u>	<u>-</u>	_	_
Employee Related Expenditures	-	_	_	
Subtotal Personal Services and ERE				_
OUDIOIAI FEISOIIAI DEI VICES AIIU ENE			_	
	<u> </u>	<u> </u>	-	
Professional & Outside Services		<u> </u>	- - -	- - -
Professional & Outside Services Travel In-State	- - - -	- - -	- - -	- - - -
Professional & Outside Services Travel In-State Travel Out-Of-State	- - - -	- - - -	- - - -	
Professional & Outside Services Travel In-State Travel Out-Of-State Aid To Organizations & Individuals	- - - - 3.3	- - - - 8.0	- - - - -	- - - - - 8.0
Professional & Outside Services Travel In-State Travel Out-Of-State Aid To Organizations & Individuals Other Operating Expenditures	- - - - - 3.3	- - - - 8.0	- - - - - -	- - - - - 8.0
Professional & Outside Services Travel In-State Travel Out-Of-State Aid To Organizations & Individuals Other Operating Expenditures Capital Outlay	- - - - 3.3	- - - - 8.0	- - - - - -	- - - - 8.0
Professional & Outside Services Travel In-State Travel Out-Of-State Aid To Organizations & Individuals Other Operating Expenditures Capital Outlay Capital Equipment	- - - - 3.3 - - 0.6	- - - 8.0 - - 7.0	- - - - - - -	-
Professional & Outside Services Travel In-State Travel Out-Of-State Aid To Organizations & Individuals Other Operating Expenditures Capital Outlay Capital Equipment Non-Capital Equipment	-	-	- - - - - - - -	- - - - 8.0 - - 7.0
Professional & Outside Services Travel In-State Travel Out-Of-State Aid To Organizations & Individuals Other Operating Expenditures Capital Outlay Capital Equipment Non-Capital Equipment Transfers-Out  Expenditure Categories Total:	-	-	- - - - - - - -	-

Agency:		Arizona Department o	f Agriculture			
			FY 2024 Actuals	FY 2025 Expenditure Plan	FY 2026 Funding Issue	FY 2026 Total Request
Program:	AHA-3-0	Animal Disease, Owne	ership and Welfa	re Protection		
Fund:	AH2298	Arizona Protected Nat	ive Plant Fund			
Non-Appro	priated					
Personal Servi	ces		-	-	-	-
Employee Rela	ated Expenditu	ıres	-	-	-	-
Subtotal Pers	ubtotal Personal Services and ERE			-	-	
Professional &	Outside Servi	ces	_	-	-	-
Travel In-State	:		-	-	-	-
Travel Out-Of-S	State		_	-	-	-
Aid To Organiz	zations & Indiv	iduals	-	-	-	-
Other Operatin	ıg Expenditure	es	-	-	-	-
Capital Outlay			-	-	-	-
Capital Equipm	nent		-	-	-	
Non-Capital Ed	quipment		-	-	-	-
Transfers-Out			-	-	-	-
	Expendit	ure Categories Total:		-		
Arizona F	Protected Nat	ive Plant Fund Total:	-	-		
Fund:	AH3011	Agriculture Designate	d/Donations Fun	nd		
Non-Appro	priated					
Personal Servi	ces		-	15.4	-	15.4
Employee Rela	ated Expenditu	ıres		6.4	-	6.4
Subtotal Perse	onal Services	and ERE	-	21.8	-	21.8
Professional &	Outside Servi	ces	-	-	-	-
Travel In-State			-	3.5	-	3.5
Travel Out-Of-S	State		-	-	-	-
Aid To Organiz	zations & Indiv	iduals	-	-	-	-
Other Operatin	ıg Expenditure	es	0.4	2.0	-	2.0
Capital Outlay			-	-	-	-
Capital Equipm	nent		-	-	-	-
			0.7	_	_	_
Non-Capital Ed	quipment		0.7		_	

All dollars are presented in thousands (not FTE)

# Program Budget Unit Summary of Expenditure and Budget Request for Selected Funds

Agency: Arizona Departr	ment of Agriculture			
	FY 2024 Actuals	FY 2025 Expenditure Plan	FY 2026 Funding Issue	FY 2026 Total Request
Program: AHA-3-0 Animal Disease	, Ownership and Welfa	re Protection		
Fund: AH3011 Agriculture Des	ignated/Donations Fur	nd		
Expenditure Categories Tota	l: 1.1	27.3	-	27.3
Agriculture Designated/Donations Fun Tota		27.3	-	27.3
Program Total for Select Funds	4,266.0	3,837.6	702.9	4,540.5
Sub Program: AHA-3-1 Animal Disease	, Ownership and Welfa	re Protection		
Fund: AA1000 General Fund				
Appropriated				
Personal Services	1,503.8	1,356.0	182.8	1,538.8
Employee Related Expenditures	606.4	620.8	97.3	718.1
Subtotal Personal Services and ERE	2,110.2	1,976.8	280.1	2,256.9
Professional & Outside Services	9.1	9.0	-	9.0
Travel In-State	620.7	547.8	260.0	807.8
Travel Out-Of-State	18.1	38.1	-	38.1
Aid To Organizations & Individuals	-	-	-	-
Other Operating Expenditures	451.8	210.0	77.2	287.2
Capital Outlay	-	-	-	-
Capital Equipment	28.1	10.0	60.0	70.0
Non-Capital Equipment	1.5	10.0	25.6	35.6
Transfers-Out	9.9	10.0	-	10.0
Expenditure Categories Tota	I: 3,249.4	2,811.7	702.9	3,514.6
General Fund Tota	1: 3,249.4	2,811.7	702.9	3,514.6
Fund: AH2000 Federal Grants	Fund			
Non-Appropriated				
Personal Services	93.7	101.9	_	101.9
Employee Related Expenditures	23.2	30.5	- -	30.5
Subtotal Personal Services and ERE	116.9	132.4		132.4
Professional & Outside Services	57.0	1.7		1.7
c. c	J	•••		

PBU Individual

Date Printed:

9/3/2024 9:52:44 AM

Agency: Arizona Depa	rtment of Agriculture			
	FY 2024 Actuals	FY 2025 Expenditure Plan	FY 2026 Funding Issue	FY 2026 Total Request
Program: AHA-3-0 Animal Disea	se, Ownership and Welfa	re Protection		
Sub Program: AHA-3-1 Animal Disea	se, Ownership and Welfa	re Protection		
Fund: AH2000 Federal Gran	ts Fund			
Travel In-State	9.5	17.2	-	17.2
Travel Out-Of-State	6.5	14.6	-	14.6
Aid To Organizations & Individuals	-	-	-	-
Other Operating Expenditures	4.7	4.1	-	4.1
Capital Outlay	-	-	-	-
Capital Equipment	16.9	-	-	-
Non-Capital Equipment	-	-	-	-
Transfers-Out	-	-	-	-
Expenditure Categories To	otal: 211.6	170.0	-	170.0
Federal Grants Fund To	otal: 211.6	170.0		170.0
Fund: AH2012 Commercial F	Feed Fund			
Non-Appropriated				
Personal Services	-	-	-	-
Employee Related Expenditures	<u> </u>		<u>-</u>	
Subtotal Personal Services and ERE Professional & Outside Services		-	<u> </u>	
Travel In-State	4.7	8.0	-	8.0
Travel Out-Of-State	-	2.0	-	2.0
Aid To Organizations & Individuals	_	25.0	_	25.0
Other Operating Expenditures	5.7	15.0	_	15.0
Capital Outlay	-	-	_	-
Capital Equipment	<u>-</u>	_	_	_
Non-Capital Equipment	-	-	_	-
Transfers-Out	-	-	-	-
Expenditure Categories To	otal: 10.4	50.0		50.0
Commercial Feed Fund To		50.0		50.0
Commercial Feed Fully 10	otar. 10.4	50.0	-	50.

				FY 2025		
			FY 2024 Actuals	Expenditure Plan	FY 2026 Funding Issue	FY 2026 Total Request
Program: A	HA-3-0	Animal Disease, Owr	nership and Welfa	re Protection		
Sub Program: A	HA-3-1	Animal Disease, Owr	nership and Welfa	re Protection		
Fund: A	H2065	Livestock Custody F	und			
Non-Appropriat	ed					
Personal Services		<del></del>	-	-	-	-
Employee Related E	xpenditure	es	-	-	-	-
Subtotal Personal	Services a	and ERE	-	-	-	-
Professional & Outsi	ide Service	es	4.3	30.0	-	30.0
Travel In-State			-	-	-	-
Travel Out-Of-State			-	-	-	-
Aid To Organization	s & Individ	uals	-	-	-	-
Other Operating Exp	enditures		1.1	10.0	-	10.0
Capital Outlay			-	-	-	-
Capital Equipment			-	-	-	-
Non-Capital Equipm	ent		-	-	-	-
Transfers-Out			-	-	-	-
E	xpenditur	re Categories Total:	5.4	40.0	-	40.0
Liv	vestock C	ustody Fund Total:	5.4	40.0	-	40.0
Fund: A	H2083	Beef Council Fund				
Non-Appropriat						
Personal Services	eu		_	_	_	_
Employee Related E	xnenditure	29	_	_	_	_
Subtotal Personal S	•					
Professional & Outsi						
Γravel In-State			-	_	-	_
Fravel Out-Of-State			_	_	_	-
Aid To Organization	s & Individ	uals	-	_	-	_
Other Operating Exp			410.3	350.0	-	350.0
Capital Outlay			-	-	-	-
Capital Equipment			-	-	-	-
Non-Capital Equipm	ent		-	-	-	-
Date Printed: 9/	3/2024 9:52		PBU Individual		dollars are presented in	

All dollars are presented in thousands (not FTE)

## Program Budget Unit Summary of Expenditure and Budget Request for Selected Funds

		FY 2024 Actuals	FY 2025 Expenditure Plan	FY 2026 Funding Issue	FY 2026 Total Request
Program:	AHA-3-0 Animal Disease, Ov	vnership and Welfa	re Protection		
Sub Prograr	m: AHA-3-1 Animal Disease, Ov	vnership and Welfa	re Protection		
Fund:	AH2083 Beef Council Fund				
Transfers-Out		-	-	-	-
	Expenditure Categories Total:	410.3	350.0		350.0
	Beef Council Fund Total:	410.3	350.0		350.0
Fund:	AH2297 Aquaculture Fund				
Non-Appro	ppriated				
Personal Serv	ices	-	-	-	-
Employee Rel	ated Expenditures	-	-	-	-
Subtotal Pers	sonal Services and ERE	-	-	-	-
Professional 8	Outside Services	-	-	-	-
Travel In-State	9	-	-	-	-
Travel Out-Of-	State	-	-	-	-
Aid To Organi	zations & Individuals	-	-	-	-
Other Operatir	ng Expenditures	3.3	8.0	-	8.0
Capital Outlay		-	-	-	-
Capital Equipr		-	-	-	-
Non-Capital E		0.6	7.0	-	7.0
Transfers-Out		-	-	-	-
	Expenditure Categories Total:	4.0	15.0	-	15.0
	Aquaculture Fund Total:	4.0	15.0	-	15.0
Fund:	AH2298 Arizona Protected I	Native Plant Fund			
Non-Appro	ppriated				
Personal Serv		-	-	-	-
Employee Rel	ated Expenditures	-	-	-	-
Subtotal Pers	onal Services and ERE	-	-	-	-
D ( ) 10	o Outside Services				

PBU Individual

Date Printed:

9/3/2024 9:52:44 AM

			FY 2024 Actuals	FY 2025 Expenditure Plan	FY 2026 Funding Issue	FY 2026 Total Request
Program: A	AHA-3-0 A	Animal Disease, Owner	rship and Welfa	re Protection		
Sub Program: <i>A</i>	AHA-3-1 <i>A</i>	Animal Disease, Owne	rship and Welfa	re Protection		
Fund: A	AH2298 A	Arizona Protected Nati	ve Plant Fund			
Travel In-State			-	-	-	
Travel Out-Of-State	e		-	-	-	-
Aid To Organization	ns & Individu	ıals	-	-	-	-
Other Operating Ex	xpenditures		-	-	-	-
Capital Outlay			-	-	-	-
Capital Equipment			-	-	-	
Non-Capital Equipr	ment		-	-	-	
Transfers-Out			-	-	-	-
	Expenditure	Categories Total:	-	-	-	
			<u> </u>	<u> </u>		-
		Plant Fund Total:	-	-		-
Arizona Prote	ected Native	Plant Fund Total:	- - I/Donations Fun	- -		
Arizona Prote	ected Native		- - l/Donations Fun	- -	-	
Arizona Prote Fund: A	ected Native	Plant Fund Total:	- - l/Donations Fun		-	
Arizona Prote  Fund:  Non-Appropria  Personal Services	ected Native	Plant Fund Total:  Agriculture Designated	I/Donations Fun	15.4	-	15.4
Arizona Prote  Fund:  Non-Appropria  Personal Services  Employee Related	ected Native  AH3011 A  ated  Expenditures	Plant Fund Total:  Agriculture Designated	- I/Donations Fun - -	15.4 6.4	- - -	6.4
Arizona Prote  Fund:  Non-Appropria  Personal Services  Employee Related  Subtotal Personal	AH3011 Aated  Expenditures	Plant Fund Total:  Agriculture Designated  s  nd ERE	- I/Donations Fun - - -	15.4	- - - - - -	
Arizona Prote  Fund:  Non-Appropria  Personal Services  Employee Related  Subtotal Personal  Professional & Out	AH3011 Aated  Expenditures	Plant Fund Total:  Agriculture Designated  s  nd ERE	- I/Donations Fun - - -	15.4 6.4 <b>21.8</b>	- - - - -	6.4 21.8
Arizona Prote  Fund:  Non-Appropria  Personal Services  Employee Related  Subtotal Personal  Professional & Out	AH3011 A  ated  Expenditures I Services artside Services	Plant Fund Total:  Agriculture Designated  s  nd ERE	-  -  /Donations Fun  -  -  -  -  -	15.4 6.4	- - - - - - - -	6.4
Arizona Prote  Fund:  Non-Appropria  Personal Services  Employee Related  Subtotal Personal  Professional & Out  Travel In-State  Travel Out-Of-State	ected Native  AH3011 A  ated  Expenditures I Services artside Services	Plant Fund Total:  Agriculture Designated  s and ERE	- I/Donations Fun - - - -	15.4 6.4 <b>21.8</b>	- - - - - - -	6.4 21.8
Arizona Prote  Fund:  Non-Appropria  Personal Services  Employee Related  Subtotal Personal  Professional & Out  Travel In-State  Travel Out-Of-State  Aid To Organization	AH3011 A  ated  Expenditures I Services artside Services e	Plant Fund Total:  Agriculture Designated  s and ERE	- - - - - -	15.4 6.4 21.8 - 3.5 -	- - - - - - - - -	6.4 21.8 - 3.5
Arizona Prote  Fund:  Non-Appropria  Personal Services  Employee Related  Subtotal Personal  Professional & Out  Travel In-State  Travel Out-Of-State  Aid To Organization  Other Operating Ex	AH3011 A  ated  Expenditures I Services artside Services e	Plant Fund Total:  Agriculture Designated  s and ERE	- I/Donations Fun - - - - - - - - - 0.4	15.4 6.4 <b>21.8</b>	- - - - - - - - - -	3.5
Arizona Prote  Fund:  Non-Appropria  Personal Services  Employee Related  Subtotal Personal  Professional & Out  Travel In-State  Travel Out-Of-State  Aid To Organization  Other Operating Ex	AH3011 A  ated  Expenditures I Services artside Services e ins & Individua	Plant Fund Total:  Agriculture Designated  s and ERE	- - - - - -	15.4 6.4 21.8 - 3.5 -	- - - - - - - - -	6.4 21.8
Arizona Prote  Fund:  Non-Appropria  Personal Services  Employee Related  Subtotal Personal  Professional & Out  Travel In-State  Travel Out-Of-State  Aid To Organization  Other Operating Ex  Capital Outlay  Capital Equipment	AH3011 A  ated  Expenditures I Services are side Services e ons & Individual expenditures	Plant Fund Total:  Agriculture Designated  s and ERE	- - - - - - 0.4	15.4 6.4 21.8 - 3.5 -	- - - - - - - - - - - -	3.5
Arizona Prote  Fund:  Non-Appropria  Personal Services  Employee Related  Subtotal Personal  Professional & Out  Travel In-State  Travel Out-Of-State  Aid To Organization  Other Operating Ex  Capital Outlay  Capital Equipment  Non-Capital Equipr	AH3011 A  ated  Expenditures I Services are side Services e ons & Individual expenditures	Plant Fund Total:  Agriculture Designated  s and ERE	- - - - - -	15.4 6.4 21.8 - 3.5 -	- - - - - - - - - - -	6.4 21.8 3.5
Arizona Prote  Fund:  Non-Appropria  Personal Services  Employee Related  Subtotal Personal  Professional & Out  Travel In-State  Travel Out-Of-State  Aid To Organization  Other Operating Ex  Capital Outlay  Capital Equipment  Non-Capital Equipr	AH3011 A  ated  Expenditures I Services are side Services e ons & Individual expenditures	Plant Fund Total:  Agriculture Designated  s and ERE	- - - - - - 0.4	15.4 6.4 21.8 - 3.5 -	- - - - - - - - - - - - - -	6.4 21.8 3.5
Arizona Prote  Fund:  Non-Appropria  Personal Services  Employee Related  Subtotal Personal  Professional & Out  Travel In-State  Travel Out-Of-State  Aid To Organization  Other Operating Ex  Capital Outlay  Capital Equipment  Non-Capital Equipr  Transfers-Out	AH3011 A  ated  Expenditures I Services artside Services e ans & Individuation expenditures  ment	Plant Fund Total:  Agriculture Designated  s and ERE	- - - - - - 0.4	15.4 6.4 21.8 - 3.5 -	- - - - - - - - - - - - -	6.4 21.8 3.5

Agency:		Arizona Department	of Agriculture			
			FY 2024 Actuals	FY 2025 Expenditure Plan	FY 2026 Funding Issue	FY 2026 Total Request
Program:	AHA-3-0	Animal Disease, Ow	nership and Welfa	re Protection		
Sub Program:	AHA-3-1	Animal Disease, Ow	nership and Welfa	re Protection		
Fund:	AH3011	Agriculture Designat	ted/Donations Fun	ıd		
Sub	Program To	tal for Select Funds:	3,892.0	3,464.0	702.9	4,166.9
Sub Program:	AHA-3-2	SLI Animal Damage	Control			
Fund:	AA1000	General Fund				
Appropriated	d	1				
Personal Service			-	_	_	_
Employee Relate		res	_	_	-	_
Subtotal Persor	-					-
Professional & O	utside Servi	ces —	65.0	65.0	-	65.0
Travel In-State			-	-	-	-
Travel Out-Of-Sta	ate		-	-	-	-
Aid To Organizat	tions & Indivi	duals	-	-	-	-
Other Operating	Expenditures	s	-	-	-	-
Capital Outlay			-	-	-	-
Capital Equipme	nt		-	-	-	-
Non-Capital Equi	ipment		-	-	-	-
Transfers-Out			-	-	-	-
	Expenditu	re Categories Total:	65.0	65.0	-	65.0
		General Fund Total:	65.0	65.0		65.0
Fund:	AH3011	Agriculture Designat	ted/Donations Fun	nd		
Non-Appropr						
Personal Service			-	-	-	-
Employee Relate	-			<u>-</u> ,		-
Subtotal Persor			<del>-</del> -	<u> </u>	-	-
Professional & O	utside Servi	ces	-	-	-	-
Travel In-State			-	-	-	-
Travel Out-Of-Sta	ate		-	-	-	-

		f Agriculture			
		FY 2024 Actuals	FY 2025 Expenditure Plan	FY 2026 Funding Issue	FY 2026 Total Request
Program: AHA-3-0 An	nimal Disease, Owne	rship and Welfa	re Protection		
Sub Program: AHA-3-2 SL	₋I Animal Damage Co	ontrol			
Fund: AH3011 Ag	griculture Designated	d/Donations Fun	d		
Aid To Organizations & Individual	ls	-	-	-	-
Other Operating Expenditures		-	-	-	-
Capital Outlay		-	-	-	-
Capital Equipment		-	-	-	
Non-Capital Equipment		-	-	-	
Transfers-Out		-	-	-	
	_				
Expenditure C	Categories Total:				
Agriculture Designated/	/Donations Fund Total:		-		
Cub Duamana Tatal f					0.5
Sub Program Total fo	or Select Funds:	65.0	65.0	<u> </u>	65.
Sub Program: AHA-3-3 SL		y Management			65.
Sub Program: AHA-3-3 SL	₋I Nuclear Emergenc	y Management			65.
Sub Program: AHA-3-3 SL Fund: AH2138 Nu	₋I Nuclear Emergenc	y Management			197.5
Sub Program: AHA-3-3 SL Fund: AH2138 Nu Appropriated	₋I Nuclear Emergenc	y Management anagement Func	l .	- - - -	197.5
Sub Program: AHA-3-3 SL  Fund: AH2138 Nu  Appropriated  Personal Services  Employee Related Expenditures	LI Nuclear Emergencuclear Emergency Ma	y Management anagement Func	<b>1</b>	- - - - -	197.5 83.6
Sub Program: AHA-3-3 SL  Fund: AH2138 Nu  Appropriated  Personal Services  Employee Related Expenditures  Subtotal Personal Services and	LI Nuclear Emergencuclear Emergency Ma	y Management anagement Func 199.9 52.8	197.5 83.8	- - - - - -	197.5 83.6
Sub Program: AHA-3-3 SL  Fund: AH2138 Nu  Appropriated  Personal Services  Employee Related Expenditures  Subtotal Personal Services and  Professional & Outside Services	LI Nuclear Emergencuclear Emergency Ma	y Management anagement Func 199.9 52.8	197.5 83.8	- - - - - -	197.5 83.6 <b>281</b> .3
Sub Program: AHA-3-3 SL  Fund: AH2138 Nu  Appropriated  Personal Services	LI Nuclear Emergencuclear Emergency Ma	y Management  anagement Func  199.9  52.8  252.7	197.5 83.8 281.3	- - - - - - -	197.5 83.6 <b>281.</b> 5
Sub Program: AHA-3-3 SL  Fund: AH2138 Nu  Appropriated  Personal Services  Employee Related Expenditures  Subtotal Personal Services and  Professional & Outside Services  Travel In-State  Travel Out-Of-State	LI Nuclear Emergency Ma	199.9 52.8 252.7	197.5 83.8 281.3 -	- - - - - -	
Sub Program: AHA-3-3 SL  Fund: AH2138 Nu  Appropriated  Personal Services  Employee Related Expenditures  Subtotal Personal Services and  Professional & Outside Services  Travel In-State  Travel Out-Of-State  Aid To Organizations & Individuals	LI Nuclear Emergency Ma	199.9 52.8 252.7	197.5 83.8 281.3 -	- - - - - - - - -	197.5 83.6 <b>281.</b> 3
Sub Program: AHA-3-3 SL  Fund: AH2138 Nu  Appropriated  Personal Services  Employee Related Expenditures  Subtotal Personal Services and  Professional & Outside Services  Travel In-State	LI Nuclear Emergency Ma	199.9 52.8 252.7 - 3.2 3.5 -	197.5 83.8 281.3 - 10.0 3.2	- - - - - - - - -	197.5 83.6 <b>281.</b> 3 10.0
Sub Program: AHA-3-3 SL  Fund: AH2138 Nu  Appropriated  Personal Services  Employee Related Expenditures  Subtotal Personal Services and  Professional & Outside Services  Travel In-State  Travel Out-Of-State  Aid To Organizations & Individuals  Other Operating Expenditures	LI Nuclear Emergency Ma	199.9 52.8 252.7 - 3.2 3.5 -	197.5 83.8 281.3 - 10.0 3.2	- - - - - - - - - - -	197.5 83.6 <b>281.</b> 3 10.0
Sub Program: AHA-3-3 SL  Fund: AH2138 Nu  Appropriated  Personal Services  Employee Related Expenditures  Subtotal Personal Services and  Professional & Outside Services  Travel In-State  Travel Out-Of-State  Aid To Organizations & Individuals  Other Operating Expenditures  Capital Outlay  Capital Equipment	LI Nuclear Emergency Ma	199.9 52.8 252.7 - 3.2 3.5 - 6.0	197.5 83.8 281.3 - 10.0 3.2	- - - - - - - - - - - -	197.5 83.6 <b>281.</b> 3 10.0
Sub Program: AHA-3-3 SL  Fund: AH2138 Nu  Appropriated  Personal Services  Employee Related Expenditures  Subtotal Personal Services and  Professional & Outside Services  Travel In-State  Travel Out-Of-State  Aid To Organizations & Individuals  Other Operating Expenditures  Capital Outlay	LI Nuclear Emergency Ma	199.9 52.8 252.7 - 3.2 3.5 - 6.0 - 41.2	197.5 83.8 281.3 - 10.0 3.2	- - - - - - - - - - - - - -	197.8 83.6 <b>281.</b> 3

Date Printed:

Agency:		Arizona Department of	f Agriculture			
			FY 2024 Actuals	FY 2025 Expenditure Plan	FY 2026 Funding Issue	FY 2026 Total Request
Program:	AHA-3-0	Animal Disease, Owne	ership and Welfa	re Protection		
Sub Progra	am: AHA-3-3	SLI Nuclear Emergenc	y Management			
Fund:	AH2138	Nuclear Emergency Ma	anagement Fund	b		
Nuc	clear Emergenc	y Management Fund	309.0	308.6		
		Total:				308.6

Agency: Ar	rizona Department o	f Agriculture			
		FY 2024 Actuals	FY 2025 Expenditure Plan	FY 2026 Funding Issue	FY 2026 Total Request
Program: AHA-4-0 Pe	est Exclusion and Ex	port Services			
Fund: AA1000 Ge	eneral Fund				
Appropriated					
Personal Services		2,170.8	2,230.0	-	2,230.0
Employee Related Expenditures		932.2	874.2	-	874.2
Subtotal Personal Services and	I ERE	3,103.0	3,104.2	-	3,104.2
Professional & Outside Services		-	25.0	-	25.0
Travel In-State		439.9	343.2	-	343.2
Travel Out-Of-State		8.3	5.0	-	5.0
Aid To Organizations & Individual	ls	-	-	-	-
Other Operating Expenditures		558.3	461.2	-	461.2
Capital Outlay		-	-	-	-
Capital Equipment		-	5.0	-	5.0
Non-Capital Equipment		41.0	-	-	-
Transfers-Out		-	-	-	-
Expenditure C	Categories Total:	4,150.5	3,943.6		3,943.6
Ger	neral Fund Total:	4,150.5	3,943.6		3,943.6
Fund: AH2000 Fe	ederal Grants Fund				
Non-Appropriated					
Personal Services		449.0	432.6	-	432.6
Employee Related Expenditures		191.3	259.5	-	259.5
Subtotal Personal Services and	ERE	640.3	692.1	-	692.1
Professional & Outside Services		78.9	120.0	-	120.0
Travel In-State		75.8	78.6	-	78.6
Travel Out-Of-State		-	8.2	-	8.2
Travel Out-Of-State					
	s	-	-	-	-
Aid To Organizations & Individual	İs	- 51.5	- 87.5	<del>-</del> -	87.5
Aid To Organizations & Individual Other Operating Expenditures	s	- 51.5 -	- 87.5 -	- -	87.5 -
Travel Out-Of-State  Aid To Organizations & Individual  Other Operating Expenditures  Capital Outlay  Capital Equipment	s	- 51.5 - -	- 87.5 - -	- - -	87.5 - -
Aid To Organizations & Individual Other Operating Expenditures Capital Outlay	is .	- 51.5 - -	- 87.5 - - -	- - - -	- 87.5 - -

		FY 2024 Actuals	FY 2025 Expenditure Plan	FY 2026 Funding Issue	FY 2026 Total Request
Program:	AHA-4-0 Pest Exclusion and Ex	port Services			
Fund:	AH2000 Federal Grants Fund				
	Expenditure Categories Total:	846.5	986.4	-	986.4
	Federal Grants Fund Total:	846.5	986.4		986.4
Fund:	AH2054 Dangerous Plants, Pes	sts and Diseases	Fund		
Non-Appro	ppriated				
Personal Serv	ices	16.3	30.0	-	30.0
Employee Rela	ated Expenditures	6.5	15.0	-	15.0
Subtotal Pers	onal Services and ERE	22.7	45.0	-	45.0
Professional &	Outside Services	17.7	21.0	-	21.0
Travel In-State	9	3.1	25.2	-	25.2
Travel Out-Of-	State	-	2.0	-	2.0
Aid To Organiz	zations & Individuals	-	-	-	-
Other Operatir	ng Expenditures	10.7	20.0	-	20.0
Capital Outlay		-	-	<u>-</u>	_
Capital Equipn	nent	-	0.5	<u>-</u>	0.5
Non-Capital E	quipment	2.4	0.5	-	0.5
Transfers-Out		-	-	-	-
	Expenditure Categories Total:	56.6	114.2	-	114.2
Dang	gerous Plants, Pests and Diseases Fund Total:	56.6	114.2	-	114.2
Fund:	AH2372 Industrial Hemp Trust	Fund			
Non-Appro	ppriated				
Personal Serv	ices	97.6	122.6	-	122.6
Employee Rela	ated Expenditures	33.9	50.0	-	50.0
Subtotal Pers	onal Services and ERE	131.4	172.6	-	172.6
Professional &	Outside Services	5.2	10.0	-	10.0
Travel In-State		28.1	27.1	-	27.1
Travel Out-Of-	State	-	5.0	-	5.0
	zations & Individuals				

			FY 2024 Actuals	FY 2025 Expenditure Plan	FY 2026 Funding Issue	FY 2026 Total Reques
Program:	AHA-4-0	Pest Exclusion and Ex	port Services			
Fund:	AH2372	Industrial Hemp Trust	Fund			
Other Operating	g Expenditures		107.7	16.0	-	16.0
Capital Outlay			-	-	<u>-</u>	
Capital Equipme	ent		_	0.5	-	0.5
Non-Capital Eq	uipment		-	0.5	<u>-</u>	0.5
Transfers-Out			-	-	-	
	Expenditur	re Categories Total:	272.4	231.7	-	231.7
li	ndustrial Hem	p Trust Fund Total:	272.4	231.7		231.
Fund:		Agriculture Designated	d/Donations Fun	d		
Non-Approp						
Personal Servic			-	-	-	
Emplovee Relat						
•	ted Expenditure		<u> </u>	<u>-</u>	-	
Subtotal Perso	onal Services	and ERE	-	-	-	
Subtotal Perso Professional & 0	onal Services	and ERE		-		
Subtotal Perso Professional & 0 Travel In-State	onal Services a	and ERE	- - - -	- - -	- - -	
Subtotal Perso Professional & ( Travel In-State Travel Out-Of-S	onal Services a Outside Service State	es	- - - -	- - - -	- - - -	
Subtotal Perso Professional & 0 Travel In-State Travel Out-Of-S Aid To Organiza	onal Services a Outside Service State ations & Individ	es	- - - - -	- - - - - - 54	- - - - -	5.
Subtotal Person Professional & Control In-State Travel Out-Of-Solid To Organization Other Operating	onal Services a Outside Service State ations & Individ	es	- - - - - 4.2	- - - - - 5.4	- - - - - -	5.4
Subtotal Person Professional & Control In-State Travel Out-Of-Solid To Organization Other Operating Capital Outlay	Onal Services a Outside Service State ations & Individ	es	- - - - - 4.2	- - - - - 5.4	- - - - - - -	5.4
Subtotal Person Professional & Contravel In-State Travel Out-Of-Solid To Organization Other Operating Capital Outlay Capital Equipment	Outside Services a Outside Service State ations & Individ g Expenditures ent	es	- - - - - 4.2 -	- - - - 5.4 -	- - - - - - -	5.4
Subtotal Person Professional & Control In-State Travel Out-Of-Solid To Organiza Other Operating Capital Outlay Capital Equipment Non-Capital Equipment Non-Capital Equipment Professional Equipment Non-Capital Equipment No	Outside Services a Outside Service State ations & Individ g Expenditures ent	es	- - - - - 4.2 - -	- - - - 5.4 - -	- - - - - - - - -	5.4
Subtotal Person Professional & Control In-State Travel Out-Of-Solid To Organiza Other Operating Capital Outlay Capital Equipment Non-Capital Equipment Non-Capital Equipment Professional Equipment Non-Capital Equipment No	Outside Service State ations & Individ g Expenditures ent uipment	es	- - - - 4.2 - - - -	- - - - 5.4 - - -	- - - - - - - - -	
Subtotal Person Professional & Control In-State Travel Out-Of-Souther Operating Capital Outlay Capital Equipment Non-Capital Equipment Transfers-Out	Outside Service State ations & Individ g Expenditures ent uipment  Expenditur	es luals	- - - -	- - -	- - - - - - - - - -	5.4
Subtotal Person Professional & Control In-State Travel Out-Of-Solid To Organization Other Operating Capital Outlay Capital Equipment Non-Capital Equipment Transfers-Out	Outside Services a Outside Service State ations & Individ g Expenditures ent uipment  Expenditur Iture Designat	re Categories Total:	4.2	5.4	- - - - - - - - - -	5.4

All dollars are presented in thousands (not FTE)

## Program Budget Unit Summary of Expenditure and Budget Request for Selected Funds

Agency: Arizona Departmen	t of Agriculture			
	FY 2024 Actuals	FY 2025 Expenditure Plan	FY 2026 Funding Issue	FY 2026 Total Request
Program: AHA-4-0 Pest Exclusion and	Export Services			
Sub Program: AHA-4-1 Pest Exclusion and	Export Services			
Fund: AA1000 General Fund				
Appropriated				
Personal Services	2,170.8	2,230.0		2,230.0
			-	
Employee Related Expenditures  Subtotal Personal Services and ERE	932.2 3,103.0	3,104.2	<u> </u>	874.2 3,104.2
Professional & Outside Services	3,103.0	25.0	<u>-</u> _	25.0
Travel In-State	416.7	320.0	_	320.0
Travel Out-Of-State	8.3	5.0	_	5.0
Aid To Organizations & Individuals	-	-	_	-
Other Operating Expenditures	558.3	461.2	_	461.2
Capital Outlay	-	-	_	.01.2
Capital Equipment	_	5.0	_	5.0
Non-Capital Equipment	41.0	-	_	-
Transfers-Out	-	-	-	-
Expenditure Categories Total:	4,127.3	3,920.4	-	3,920.4
General Fund Total:	4,127.3	3,920.4		3,920.4
Fund: AH2000 Federal Grants Fun	d			
Non-Appropriated	<u>-</u>			
	440.0	400.0		400.0
Personal Services	449.0	432.6	-	432.6
Employee Related Expenditures  Subtotal Personal Services and ERE	191.3 <b>640.3</b>	259.5 <b>692.1</b>	-	259.5 <b>692.1</b>
Professional & Outside Services	78.9	120.0	<u>-</u> _	120.0
Travel In-State	75.8	78.6	<b>-</b>	78.6
Travel Out-Of-State	7 3.0	8.2	<u>-</u>	8.2
Aid To Organizations & Individuals	- -	-	<u>-</u>	0.2
Other Operating Expenditures	- 51.5	- 87.5	<u>-</u>	87.5
Capital Outlay	-	-	<u>-</u>	07.0
Capital Equipment	- -	-	<u>-</u>	·
Non-Capital Equipment	<u>-</u>	_	_	
топ барка Едартоп	-	_		

PBU Individual

Date Printed:

9/3/2024 9:52:44 AM

Agency:		Arizona Department of	f Agriculture			
			FY 2024 Actuals	FY 2025 Expenditure Plan	FY 2026 Funding Issue	FY 2026 Total Request
Program:	AHA-4-0	Pest Exclusion and Ex	port Services			
Sub Program: /	AHA-4-1	Pest Exclusion and Ex	port Services			
Fund:	AH2000	Federal Grants Fund				
Transfers-Out			-	-	-	-
	Expenditu	re Categories Total:	846.5	986.4		986.4
	Federa	I Grants Fund Total:	846.5	986.4	-	986.4
Fund:	AH2054	Dangerous Plants, Pes	sts and Diseases	Fund		
Non-Appropria						
Personal Services		_	16.3	30.0	_	30.0
Employee Related	Expenditu	res	6.5	15.0	_	15.0
Subtotal Persona	-		22.7	45.0		45.0
Professional & Out		-	17.7	21.0		21.0
Travel In-State			3.1	25.2	-	25.2
Travel Out-Of-State	e		-	2.0	-	2.0
Aid To Organizatio	ns & Indivi	duals	_	_	-	_
Other Operating Ex			10.7	20.0	-	20.0
Capital Outlay			-	-	-	-
Capital Equipment			-	0.5	-	0.5
Non-Capital Equip	ment		2.4	0.5	-	0.5
Transfers-Out			-	-	-	-
	Expenditu	re Categories Total:	56.6	114.2		114.2
Dangero	us Plants,	Pests and Diseases Fund Total:	56.6	114.2		114.2
Fund:	AH2372	Industrial Hemp Trust	Fund			
Non-Appropria	ated					
Personal Services			97.6	122.6	-	122.6
Employee Related	Expenditu	res	33.9	50.0	-	50.0
Subtotal Persona	I Services	and ERE	131.4	172.6	-	172.6

Date Printed:

Agency: Arizona Department	of Agriculture			
	FY 2024 Actuals	FY 2025 Expenditure Plan	FY 2026 Funding Issue	FY 2026 Total Request
Program: AHA-4-0 Pest Exclusion and E	Export Services			
Sub Program: AHA-4-1 Pest Exclusion and E	Export Services			
Fund: AH2372 Industrial Hemp Trus	t Fund			
Professional & Outside Services	5.2	10.0	-	10.0
Travel In-State	28.1	27.1	-	27.1
Travel Out-Of-State	-	5.0	-	5.0
Aid To Organizations & Individuals	-	-	-	-
Other Operating Expenditures	107.7	16.0	-	16.0
Capital Outlay	-	-	-	-
Capital Equipment	-	0.5	-	0.5
Non-Capital Equipment	-	0.5	-	0.5
Transfers-Out	-	-	-	-
Expenditure Categories Total:	272.4	231.7	-	231.7
Industrial Hemp Trust Fund Total:	272.4	231.7		231.7
Fund: AH3011 Agriculture Designat	ed/Donations Fun	d		
Non-Appropriated				
Personal Services	-	-	-	-
Employee Related Expenditures	-	-	-	-
Subtotal Personal Services and ERE	-	-	-	-
Professional & Outside Services	-	-	-	-
Travel In-State	-	-	-	-
Travel Out-Of-State	-	-	-	-
Aid To Organizations & Individuals	-	-	-	-
Other Operating Expenditures	4.2	5.4	-	5.4
Capital Outlay	-	-	-	-
Capital Equipment	-	-	-	-
Non-Capital Equipment	-	-	-	-
Transfers-Out	-	-	-	-
Expenditure Categories Total:	4.2	5.4	-	5.4

_		ioi Selecteu i			
Agency:	Arizona Department of	f Agriculture			
		FY 2024 Actuals	FY 2025 Expenditure Plan	FY 2026 Funding Issue	FY 2026 Total Request
Program: AHA-4-0 F	Pest Exclusion and Ex	port Services			
Sub Program: AHA-4-1 F	Pest Exclusion and Ex	port Services			
Fund: AH3011 A	Agriculture Designated	d/Donations Fun	d		
Agriculture Designate	d/Donations Fund Total:	4.2	5.4		5.4
Sub Program Total	for Select Funds:	5,307.0	5,258.1		5,258.1
Sub Program: AHA-4-2	SLI Red Imported Fire	Ant			
Fund: AA1000 (	General Fund				
Appropriated	$\overline{}$				
Personal Services		-	-	_	-
Employee Related Expenditures	S	-	-	-	-
Subtotal Personal Services ar	nd ERE	-	-	-	-
Professional & Outside Services	 S	-	-	-	-
Travel In-State		23.2	23.2	-	23.2
Travel Out-Of-State		-	-	-	-
Aid To Organizations & Individu	als	-	-	-	-
Other Operating Expenditures		-	-	-	-
Capital Outlay		-	-	-	-
Capital Equipment		-	-	-	-
Non-Capital Equipment		-	-	-	-
Transfers-Out		-	-	-	-
Expenditure	Categories Total:	23.2	23.2	-	23.2
G	eneral Fund Total:	23.2	23.2	-	23.2
Sub Program Total	for Select Funds:	23.2	23.2	-	23.2

Agency: Arizona Department	of Agriculture			
	FY 2024 Actuals	FY 2025 Expenditure Plan	FY 2026 Funding Issue	FY 2026 Total Reques
Program: AHA-5-0 Native Plant and Cult	tural Resources P	rotection		
Fund: AH2000 Federal Grants Fund				
Non-Appropriated				
Personal Services	7.7	8.6	-	8.6
Employee Related Expenditures	3.6	3.7	<u>-</u>	3.7
Subtotal Personal Services and ERE	11.3	12.3		12.3
Professional & Outside Services	141.8	187.8	-	187.8
Travel In-State	-	-	_	-
Travel Out-Of-State	-	_	-	_
Aid To Organizations & Individuals	-	_	_	-
Other Operating Expenditures	-	-	-	-
Capital Outlay	-	-	-	-
Capital Equipment	-	-	-	-
Non-Capital Equipment	-	-	-	-
Transfers-Out	25.1	6.5	-	6.5
Expenditure Categories Total:	178.2	206.6	-	206.6
Federal Grants Fund Total:	178.2	206.6	-	206.6
Fund: AH2298 Arizona Protected Na	ative Plant Fund			
Non-Appropriated				
Personal Services	-	-	-	-
Employee Related Expenditures	-	-	-	-
Subtotal Personal Services and ERE	-	-	-	-
Professional & Outside Services	-	-	-	-
Travel In-State	15.3	18.0	-	18.0
Travel Out-Of-State	-	-	-	-
Aid To Organizations & Individuals	-	-	-	-
Other Operating Expenditures	2.2	10.0	-	10.0
Capital Outlay	-	-	-	-
Capital Equipment	_	-	-	-
Non-Capital Equipment	-	-	-	-

Agency: Arizona Dep	artment of Agriculture			
	FY 2024 Actuals	FY 2025 Expenditure Plan	FY 2026 Funding Issue	FY 2026 Total Request
Program: AHA-5-0 Native Plant	and Cultural Resources P	rotection		
Fund: AH2298 Arizona Pro	tected Native Plant Fund			
Expenditure Categories	Total: 17.6	28.0	-	28.0
Arizona Protected Native Plant Fund	Total: 17.6	28.0		28.0
Program Total for Select Fo	unds: 195.8	234.6		234.6
Sub Program: AHA-5-1 Native Plant	and Cultural Resources P	rotection		
Fund: AH2000 Federal Gra	nts Fund			
Non-Appropriated				
Personal Services	7.7	8.6	-	8.6
Employee Related Expenditures	3.6	3.7	-	3.7
Subtotal Personal Services and ERE	11.3	12.3	-	12.3
Professional & Outside Services	141.8	187.8	-	187.8
Travel In-State	-	-	-	-
Travel Out-Of-State	-	-	-	-
Aid To Organizations & Individuals	-	-	-	-
Other Operating Expenditures	-	-	-	-
Capital Outlay	-	-	-	-
Capital Equipment	-	-	-	-
Non-Capital Equipment	-	-	-	-
Transfers-Out	25.1	6.5	-	6.5
Expenditure Categories	Total: 178.2	206.6	-	206.6
Federal Grants Fund	Total: 178.2	206.6		206.6
Fund: AH2298 Arizona Pro	tected Native Plant Fund			
Non-Appropriated				
Personal Services				
	<u>-</u>	-	<del>-</del>	-
Employee Related Expenditures  Subtotal Personal Services and ERE	<del></del>	<del>-</del>		
Professional & Outside Services				

Agency:		Arizona Department	of Agriculture			
			FY 2024 Actuals	FY 2025 Expenditure Plan	FY 2026 Funding Issue	FY 2026 Total Request
Program:	AHA-5-0	Native Plant and Cul	tural Resources Pr	rotection		
Sub Program:	AHA-5-1	Native Plant and Cul	tural Resources Pr	rotection		
Fund:	AH2298	Arizona Protected N	ative Plant Fund			
Travel In-State			15.3	18.0	-	18.0
Travel Out-Of-Sta	ate		-	-	-	-
Aid To Organizati	ions & Indivi	duals	-	-	-	-
Other Operating B	Expenditure	S	2.2	10.0	-	10.0
Capital Outlay			-	-	-	-
Capital Equipmen	nt		-	-	-	-
Non-Capital Equip	pment		-	-	-	-
Transfers-Out			-	-	-	-
	Expenditu	re Categories Total:	17.6	28.0	-	28.0
Arizona Pro	tected Nati	ve Plant Fund Total:	17.6	28.0		28.0
Sub F	Program To	tal for Select Funds:	195.8	234.6		234.6

	FY 2024 Actuals	FY 2025 Expenditure Plan	FY 2026 Funding Issue	FY 2026 Total Reques
Program: AHA-6-0 Pesticide Complian	ce and Worker Safe	ety		
Fund: AA1000 General Fund				
Appropriated				
Personal Services	241.3	183.6	-	183.6
Employee Related Expenditures	105.0	85.1	-	85.1
Subtotal Personal Services and ERE	346.4	268.7	-	268.7
Professional & Outside Services	-	-	-	-
Travel In-State	16.9	20.7	-	20.7
Travel Out-Of-State	-	-	-	-
Aid To Organizations & Individuals	-	-	-	-
Other Operating Expenditures	46.4	45.1	-	45.1
Capital Outlay	-	-	-	
Capital Equipment	-	0.5	-	0.5
Non-Capital Equipment	1.4	0.5	-	0.5
Transfers-Out	-	-	-	-
Expenditure Categories Total:	411.1	335.5	-	335.5
General Fund Total:	411.1	335.5		335.
Fund: AH2000 Federal Grants Fun	d			
Non-Appropriated				
Personal Services	163.2	198.1	-	198.1
Employee Related Expenditures	72.1	74.4	<u>-</u>	74.4
Subtotal Personal Services and ERE	235.3	272.5	-	272.5
Professional & Outside Services	-	-	-	-
Travel In-State	13.0	15.2	-	15.2
Travel Out-Of-State	(1.4)	-	-	-
Aid To Organizations & Individuals	-	-	-	
Other Operating Expenditures	29.9	35.1	-	35.1
Capital Outlay	-	-	-	
Capital Equipment	-	-	-	
Non-Capital Equipment	4.0	-	-	-
Transfers-Out				

Agency:		Arizona Department of	Agriculture			
			FY 2024 Actuals	FY 2025 Expenditure Plan	FY 2026 Funding Issue	FY 2026 Total Request
Program:	AHA-6-0	Pesticide Compliance	and Worker Safe	ety		
Fund:	AH2000	Federal Grants Fund				
	Expenditu	re Categories Total:	299.8	387.0	-	387.0
	Federa	I Grants Fund Total:	299.8	387.0		387.0
Pr	ogram To	tal for Select Funds:	710.9	722.5		722.5
Sub Program: /	AHA-6-1	Pesticide Compliance	and Worker Safe	ety		
Fund:	<b>AA</b> 1000	General Fund				
Appropriated						
Personal Services			241.3	183.6	-	183.6
Employee Related	Expenditu	res	105.0	85.1	-	85.1
Subtotal Persona	l Services	and ERE	346.4	268.7	-	268.7
Professional & Out	tside Servi	ces	-	-	-	-
Travel In-State			16.9	20.7	-	20.7
Travel Out-Of-State	е		-	-	-	-
Aid To Organizatio	ns & Indivi	duals	-	-	-	-
Other Operating Ex	xpenditures	3	46.4	45.1	-	45.1
Capital Outlay			-	-	-	-
Capital Equipment			-	0.5	-	0.5
Non-Capital Equip	ment		1.4	0.5	-	0.5
Transfers-Out			-	-	-	-
	Expenditu	re Categories Total:	411.1	335.5	-	335.5
		General Fund Total:	411.1	335.5		335.5
Fund:	AH2000	Federal Grants Fund				
Non-Appropria	ated					
Personal Services			163.2	198.1	<del>-</del>	198.1
Employee Related	Expenditu	res	72.1	74.4	_	74.4
Subtotal Persona			235.3	272.5		272.5
Professional & Out			<u> </u>			

Agency:		Arizona Department o	f Agriculture			
			FY 2024 Actuals	FY 2025 Expenditure Plan	FY 2026 Funding Issue	FY 2026 Total Request
Program:	AHA-6-0	Pesticide Compliance	and Worker Safe	ety		
Sub Program:	AHA-6-1	Pesticide Compliance	and Worker Safe	ety		
Fund:	AH2000	Federal Grants Fund				
Travel In-State			13.0	15.2	-	15.2
Travel Out-Of-Sta	ate		(1.4)	-	-	-
Aid To Organizat	ions & Indivi	duals	-	-	-	-
Other Operating	Expenditure	S	29.9	35.1	-	35.1
Capital Outlay			-	-	-	-
Capital Equipmen	nt		-	-	-	-
Non-Capital Equi	ipment		4.0	-	-	-
Transfers-Out			18.9	64.2	-	64.2
	Expenditu	ıre Categories Total:	299.8	387.0	-	387.0
	Federa	Il Grants Fund Total:	299.8	387.0		387.0
Sub I	Program To	tal for Select Funds:	710.9	722.5		722.5

Agency:		Arizona Department of	f Agriculture			
			FY 2024 Actuals	FY 2025 Expenditure Plan	FY 2026 Funding Issue	FY 2020 Total Reques
Program:	AHA-7-0	Administrative Service	es			
Fund:	AA1000	General Fund				
Appropriat	ted					
Personal Servi	rices		1,604.7	1,269.1	299.0	1,568.1
Employee Rela	ated Expenditure	es	552.3	456.0	124.3	580.3
	sonal Services a		2,157.0	1,725.1	423.3	2,148.4
Professional &	& Outside Service	es —	498.5	-	242.7	242.7
Travel In-State	е		3.4	5.0	-	5.0
Travel Out-Of-	-State		4.9	5.0	-	5.0
Aid To Organiz	zations & Individu	uals	-	-	-	-
Other Operatir	ng Expenditures		671.2	172.0	4,542.3	4,714.3
Capital Outlay	,		-	-	-	-
Capital Equipn	ment		6.2	-	-	-
Non-Capital E	quipment		17.8	15.0	-	15.0
Transfers-Out			0.3	-	-	-
	Expenditure	e Categories Total:	3,359.3	1,922.1	5,208.3	7,130.4
	G	General Fund Total:	3,359.3	1,922.1	5,208.3	7,130.4
Fund:	AH3011	Agriculture Designate	d/Donations Fun	d		
Non-Appro	opriated					
Personal Servi	vices	-	200.8	504.1	-	504.1
Employee Rela	ated Expenditure	es	75.2	197.8		197.8
Subtotal Pers	sonal Services a	and ERE	276.0	701.9	-	701.9
Professional &	& Outside Service	es	-	116.5	-	116.5
Travel In-State	е		249.5	-	-	-
Travel Out-Of-	-State		-	-	-	-
Aid To Organiz	zations & Individu	uals	-	-	-	-
Other Operatir	ng Expenditures		6.7	341.6	-	341.6
Capital Outlay	1		-	-	-	-
- 1 - 7			_	-	-	-
Capital Equipn	ment					
•			-	70.0	-	70.0

All dollars are presented in thousands (not FTE)

# Program Budget Unit Summary of Expenditure and Budget Request for Selected Funds

Actuals						f Agriculture	Arizona Department o		Agency:
Expenditure   Categories   Total:   S40.7   1,230.0   -	FY 2026 Request	Total		ure	Expenditure				
Expenditure Categories Total:   540.7   1,230.0   -						es	Administrative Servic	AHA-7-0	Program:
Agriculture Designated/Donations Fund Total:   540.7   1,230.0   -					d	d/Donations Fur	Agriculture Designate	AH3011	Fund:
Non-Appropriated   Personal Services   61.9   62.0   -	1,230.0		-	0.0	1,230.0	540.7	ure Categories Total:	Expenditu	
Non-Appropriated	1,230.0		<u> </u>	0.0	1,230.0	540.7		lture Designat	Agricu
Personal Services						y Fund	Indirect Cost Recover	AH9000	Fund:
Employee Related Expenditures 24.2 24.0 -  Subtotal Personal Services and ERE 86.1 86.0 -  Professional & Outside Services								priated	Non-Appro
Subtotal Personal Services and ERE         86.1         86.0         -           Professional & Outside Services         -         -         -           Travel In-State         157.6         -         -           Travel Out-Of-State         1.8         -         -           Aid To Organizations & Individuals         -         -         -           Other Operating Expenditures         18.7         20.0         -           Capital Outlay         -         -         -           Capital Equipment         -         -         -           Non-Capital Equipment         -         -         -           Transfers-Out         -         -         -           Expenditure Categories Total:         264.2         106.0         -           Indirect Cost Recovery Fund Total:         264.2         106.0         -           Program Total for Select Funds:         4,164.2         3,258.1         5,208.3           Sub Program:         AHA-7-1         Administrative Services	62.0		-	2.0	62.0	61.9		ces	Personal Servi
Professional & Outside Services	24.0		-	1.0	24.0	24.2	ires	ted Expenditure	Employee Rela
Travel In-State         157.6         -         -           Travel Out-Of-State         1.8         -         -           Aid To Organizations & Individuals         -         -         -           Other Operating Expenditures         18.7         20.0         -           Capital Outlay         -         -         -           Capital Equipment         -         -         -           Non-Capital Equipment         -         -         -           Transfers-Out         -         -         -           Expenditure Categories Total:         264.2         106.0         -           Indirect Cost Recovery Fund Total:         264.2         106.0         -           Program Total for Select Funds:         4,164.2         3,258.1         5,208.3    Sub Program: AHA-7-1 Administrative Services  Fund:  AA1000 General Fund	86.0			5.0	86.0	86.1	and ERE	onal Services	Subtotal Pers
Travel Out-Of-State       1.8       -       -         Aid To Organizations & Individuals       -       -       -         Other Operating Expenditures       18.7       20.0       -         Capital Outlay       -       -       -         Capital Equipment       -       -       -         Non-Capital Equipment       -       -       -         Transfers-Out       -       -       -         Expenditure Categories Total:       264.2       106.0       -         Indirect Cost Recovery Fund Total:       264.2       106.0       -         Program Total for Select Funds:       4,164.2       3,258.1       5,208.3     Sub Program: AHA-7-1 Administrative Services  Fund:  AA1000 General Fund	-		-	-	-	-	ces	Outside Service	Professional &
Aid To Organizations & Individuals  Other Operating Expenditures  18.7  20.0  - Capital Outlay  - Capital Equipment  - Non-Capital Equipment  - Transfers-Out  Expenditure Categories Total:  Expenditure Categories Total:  264.2  106.0  - Indirect Cost Recovery Fund Total:  264.2  106.0  - Program Total for Select Funds:  4,164.2  3,258.1  5,208.3  Sub Program: AHA-7-1 Administrative Services  Fund:  AA1000 General Fund	-		-	-	-	157.6			Travel In-State
Other Operating Expenditures         18.7         20.0         -           Capital Outlay         -         -         -           Capital Equipment         -         -         -           Non-Capital Equipment         -         -         -           Transfers-Out         -         -         -           Expenditure Categories Total:         264.2         106.0         -           Indirect Cost Recovery Fund Total:         264.2         106.0         -           Program Total for Select Funds:         4,164.2         3,258.1         5,208.3           Sub Program:         AHA-7-1         Administrative Services    Fund:  AA1000 General Fund	-		-	-	-	1.8		State	Travel Out-Of-
Capital Outlay	-		-	-	-	-	iduals	ations & Individ	Aid To Organiz
Capital Equipment         -         -         -           Non-Capital Equipment         -         -         -           Transfers-Out         -         -         -           Expenditure Categories Total:         264.2         106.0         -           Indirect Cost Recovery Fund Total:         264.2         106.0         -           Program Total for Select Funds:         4,164.2         3,258.1         5,208.3    Sub Program: AHA-7-1 Administrative Services  Fund:  AA1000 General Fund	20.0		-	0.0	20.0	18.7	s	g Expenditures	Other Operatin
Non-Capital Equipment	-		-	-	-	<del>-</del>			Capital Outlay
Expenditure Categories Total: 264.2 106.0 - Indirect Cost Recovery Fund Total: 264.2 106.0 - Program Total for Select Funds: 4,164.2 3,258.1 5,208.3  Sub Program: AHA-7-1 Administrative Services  Fund: AA1000 General Fund  Appropriated	-		-	-	-	-		ent	Capital Equipm
Expenditure Categories Total: 264.2 106.0 - Indirect Cost Recovery Fund Total: 264.2 106.0 -  Program Total for Select Funds: 4,164.2 3,258.1 5,208.3  Sub Program: AHA-7-1 Administrative Services  Fund: AA1000 General Fund  Appropriated	-		-	-	-	-		uipment	Non-Capital Ed
Indirect Cost Recovery Fund Total: 264.2 106.0 -  Program Total for Select Funds: 4,164.2 3,258.1 5,208.3  Sub Program: AHA-7-1 Administrative Services  Fund: AA1000 General Fund  Appropriated	-		-	-	-	-			Transfers-Out
Program Total for Select Funds: 4,164.2 3,258.1 5,208.3  Sub Program: AHA-7-1 Administrative Services  Fund: AA1000 General Fund  Appropriated	106.0		<u> </u>	6.0	106.0	264.2	ure Categories Total:	Expenditu	
Sub Program: AHA-7-1 Administrative Services  Fund: AA1000 General Fund  Appropriated	106.0			6.0	106.0	264.2	Recovery Fund Total:	direct Cost Re	lr
Fund: AA1000 General Fund  Appropriated	8,466.4		5,208.3	8.1	3,258.1	4,164.2	tal for Select Funds:	Program Total	
Appropriated						es	Administrative Servic	n: AHA-7-1	Sub Progran
							General Fund	AA1000	Fund:
Personal Services 1.604.7 1.269.1 299.0								ed	Appropriat
	1,568.1		299.0	9.1	1,269.1	1,604.7		ces	Personal Servi
Employee Related Expenditures 552.3 456.0 124.3	580.3						ıres		
Subtotal Personal Services and ERE 2,157.0 1,725.1 423.3	2,148.4							-	
Professional & Outside Services 498.5 - 242.7	242.7		<del></del>		-				

PBU Individual

Date Printed:

9/3/2024 9:52:44 AM

			FY 2024 Actuals	FY 2025 Expenditure Plan	FY 2026 Funding Issue	FY 2020 Total Reques
Program: A	AHA-7-0	Administrative Service	es			
Sub Program: A	AHA-7-1	Administrative Service	es			
Fund: A	AA1000	General Fund				
Travel In-State			3.4	5.0	-	5.0
Travel Out-Of-State	e		4.9	5.0	-	5.0
Aid To Organization	ns & Indivi	duals	-	-	-	
Other Operating Ex			671.2	172.0	4,542.3	4,714.3
Capital Outlay			-	-	-	
Capital Equipment			6.2	-	-	
Non-Capital Equipr	ment		17.8	15.0	-	15.0
Transfers-Out			0.3	-	-	
1	Expenditu	re Categories Total:	3,359.3	1,922.1	5,208.3	7,130.
		General Fund Total:	3,359.3	1,922.1	5,208.3	7,130.
	A 1 100 4 4	A ! ! B ! .	10 0 -	•		
Fund: A	AH3011 ated	Agriculture Designate	ed/Donations Fun	d		
Non-Appropria	ated	Agriculture Designate	ed/Donations Fun 200.8	504.1	_	504.
Non-Appropria Personal Services	ated				- -	
Non-Appropria Personal Services Employee Related	<b>ated</b> Expenditui	res	200.8	504.1	- - -	197.
Non-Appropria Personal Services Employee Related Subtotal Personal	ated  Expenditui	res and ERE	200.8 75.2	504.1 197.8	- - - -	197.: <b>701</b> .:
Non-Appropria Personal Services Employee Related Subtotal Personal Professional & Out	ated  Expenditui	res and ERE	200.8 75.2	504.1 197.8 <b>701.9</b>	- - - -	504. 197. <b>701</b> . 116.
Non-Appropria Personal Services Employee Related Subtotal Personal Professional & Out	ated  Expenditui I Services tside Servic	res and ERE	200.8 75.2 <b>276.0</b>	504.1 197.8 <b>701.9</b>	- - - - - -	197.: <b>701</b> .:
Non-Appropria Personal Services Employee Related Subtotal Personal Professional & Out Travel In-State Travel Out-Of-State	Expenditur I Services tside Service	res and ERE	200.8 75.2 <b>276.0</b>	504.1 197.8 <b>701.9</b>	- - - - - -	197.8 <b>701</b> .9
Non-Appropria Personal Services Employee Related Subtotal Personal Professional & Out Travel In-State Travel Out-Of-State Aid To Organization	Expenditural Services tside Service	res and ERE ces	200.8 75.2 <b>276.0</b>	504.1 197.8 <b>701.9</b>	- - - - - - -	197. <b>701.</b> 116.
Non-Appropria Personal Services Employee Related Subtotal Personal Professional & Out Travel In-State Travel Out-Of-State Aid To Organization Other Operating Ex	Expenditural Services tside Service	res and ERE ces	200.8 75.2 276.0 - 249.5	504.1 197.8 <b>701.9</b> 116.5	- - - - - - - - -	197. <b>701.</b> 116.
Non-Appropria Personal Services Employee Related Subtotal Personal Professional & Out Travel In-State Travel Out-Of-State Aid To Organization Other Operating Ex	Expenditures I Services Itside Service Individual Services Individual Services	res and ERE ces	200.8 75.2 276.0 - 249.5	504.1 197.8 <b>701.9</b> 116.5	- - - - - - - -	197.8 <b>701</b> .9
Non-Appropria Personal Services Employee Related Subtotal Personal Professional & Out Travel In-State Travel Out-Of-State Aid To Organization Other Operating Ex Capital Outlay Capital Equipment	Expenditures  tside Services  tside Service  e  ons & Individ	res and ERE ces	200.8 75.2 276.0 - 249.5	504.1 197.8 <b>701.9</b> 116.5	- - - - - - - - - -	197. <b>701.</b> 116.
Non-Appropria Personal Services Employee Related Subtotal Personal Professional & Out Travel In-State Travel Out-Of-State Aid To Organization Other Operating Ex Capital Outlay Capital Equipment Non-Capital Equipr	Expenditures  tside Services  tside Service  e  ons & Individ	res and ERE ces	200.8 75.2 276.0 - 249.5	504.1 197.8 701.9 116.5 - - - 341.6	- - - - - - - - - - -	197.4 <b>701</b> .4 116.4
Non-Appropria Personal Services Employee Related Subtotal Personal Professional & Out Travel In-State Travel Out-Of-State Aid To Organization Other Operating Ex Capital Outlay Capital Equipment Non-Capital Equipr Transfers-Out	Expenditures I Services Itside Service Individes Expenditures Expenditures Expenditures	res and ERE ces	200.8 75.2 276.0 - 249.5 - - 6.7 -	504.1 197.8 701.9 116.5 - - - 341.6	- - - - - - - - - - -	197.6 <b>701.</b> 9 116.9

Date Printed:

Agency:		Arizona Department	t of Agriculture			
		_	FY 2024 Actuals	FY 2025 Expenditure Plan	FY 2026 Funding Issue	FY 2026 Total Request
Program:	AHA-7-0	Administrative Serv	rices			
Sub Program:	AHA-7-1	Administrative Serv	rices			
Fund:	AH3011	Agriculture Designa	ited/Donations Fun	d		
Fund:	AH9000	Indirect Cost Recov	ery Fund			
Non-Appropr	riated					
Personal Service	es		61.9	62.0	-	62.0
Employee Relate	ed Expenditu	res	24.2	24.0	-	24.0
Subtotal Person	nal Services	and ERE	86.1	86.0	-	86.0
Professional & O	utside Servi	ces	-	-	-	-
Travel In-State			157.6	-	-	-
Travel Out-Of-Sta	ate		1.8	-	-	-
Aid To Organizat	ions & Indivi	duals	-	-	-	-
Other Operating	Expenditures	S	18.7	20.0	-	20.0
Capital Outlay			-	-	-	-
Capital Equipmen	nt		-	-	-	-
Non-Capital Equi	ipment		-	-	-	-
Transfers-Out			-	-	-	-
	Expenditu	re Categories Total:	264.2	106.0	-	106.0
Ind	irect Cost R	ecovery Fund Total:	264.2	106.0		106.0
Sub I	Program To	tal for Select Funds:	4,164.2	3,258.1	5,208.3	8,466.4

Agency: Ari	izona Department o	f Agriculture			
		FY 2024 Actuals	FY 2025 Expenditure Plan	FY 2026 Funding Issue	FY 2026 Total Reques
Program: AHA-8-0 Sta	ate Agricultural Lab	oratory			
Fund: AA1000 Ge	neral Fund				
Appropriated	]				
Personal Services		739.7	700.0	74.0	774.0
Employee Related Expenditures		272.2	294.4	30.9	325.3
Subtotal Personal Services and	ERE	1,011.9	994.4	104.9	1,099.3
Professional & Outside Services		45.9	4.0	-	4.0
Travel In-State		7.6	7.0	-	7.0
Travel Out-Of-State		0.6	-	-	-
Aid To Organizations & Individuals	3	-	-	-	-
Other Operating Expenditures		702.6	741.5	22.1	763.6
Capital Outlay		-	-	-	-
Capital Equipment		67.7	-	-	-
Non-Capital Equipment		0.9	-	-	-
Transfers-Out		-	-	-	-
Expenditure C	ategories Total:	1,837.2	1,746.9	127.0	1,873.9
Gen	eral Fund Total:	1,837.2	1,746.9	127.0	1,873.9
Fund: AH2012 Co	mmercial Feed Fun	d			
Non-Appropriated	]				
Personal Services		19.1	35.2	-	35.2
Employee Related Expenditures		6.4	16.0		16.0
Subtotal Personal Services and	ERE	25.5	51.2	-	51.2
Professional & Outside Services		-	-	-	-
Travel In-State		-	-	-	-
Travel In-State Travel Out-Of-State		-	-	-	-
	S	- - -	- - -	- -	- - -
Travel Out-Of-State	5	- - - 12.4	- - - 88.8	- - -	88.8
Travel Out-Of-State Aid To Organizations & Individuals Other Operating Expenditures	6	- - - 12.4 -	- - - 88.8 -	- - - -	- - - 88.8
Travel Out-Of-State Aid To Organizations & Individuals	5	- - - 12.4 -	- - 88.8 - 400.0	- - - -	-
Travel Out-Of-State Aid To Organizations & Individuals Other Operating Expenditures Capital Outlay	5	- - 12.4 - -	-	- - - - -	- - 88.8 - 400.0

All dollars are presented in thousands (not FTE)

## Program Budget Unit Summary of Expenditure and Budget Request for Selected Funds

Agency:		Arizona Department	of Agriculture			
			FY 2024 Actuals	FY 2025 Expenditure Plan	FY 2026 Funding Issue	FY 2026 Total Request
Program:	AHA-8-0	State Agricultural La	boratory			
Fund:	AH2012	Commercial Feed Fu	ınd			
	Expenditu	ure Categories Total:	37.9	540.0	-	540.0
	Commerc	cial Feed Fund Total:	37.9	540.0		540.0
Fund:	AH2051	Pesticide Fund				
Non-Appropr	iated					
Personal Services	<u> </u>	<u> </u>	19.1	19.5	-	19.5
Employee Relate	d Expenditu	ires	6.4	7.0	-	7.0
Subtotal Person	al Services	and ERE	25.5	26.5	-	26.5
Professional & Ou	utside Servi	ces	-	-	-	-
Travel In-State			-	-	-	-
Travel Out-Of-Sta	nte		-	-	-	-
Aid To Organizati	ons & Indivi	iduals	-	-	-	-
Other Operating E	Expenditure	s	12.4	28.5	-	28.5
Capital Outlay			-	-	-	-
Capital Equipmen	nt		22.4	475.0	-	475.0
Non-Capital Equiր	pment		-	-	-	-
Transfers-Out			-	-	-	-
	Expenditu	ure Categories Total:	60.3	530.0	-	530.0
	P	Pesticide Fund Total:	60.3	530.0		530.0
Fund:	AH2081	Fertilizer Materials F	und			
Non-Appropr	iated					
Personal Services	S		102.2	119.0	-	119.0
Employee Related	d Expenditu	res	46.7	59.5	-	59.5
Subtotal Person	al Services	and ERE	149.0	178.5	-	178.5
Professional & O	utside Servi	ces	-	<u> </u>	-	-
Travel In-State			-	-	-	-
Travel Out-Of-Sta	ite		-	-	-	-
Aid To Organizati	ons & Indivi	iduals	-	-	-	-
Other Operating E	Expenditure	S	12.8	56.5	-	56.5

PBU Individual

Date Printed:

9/3/2024 9:52:44 AM

			FY 2024 Actuals	FY 2025 Expenditure Plan	FY 2026 Funding Issue	FY 2026 Total Request
Program:	AHA-8-0	State Agricultural Labo	oratory	_		
Fund:	AH2081	Fertilizer Materials Fur	nd			
Capital Outlay			-	-	-	-
Capital Equipm	ent		-	200.0	-	200.0
Non-Capital Eq	uipment		-	-	-	-
Transfers-Out			-	-	-	
	Expenditu	ure Categories Total:	161.8	435.0	-	435.0
	Fertilizer N	Materials Fund Total:	161.8	435.0		435.0
Fund:	AH3011	Agriculture Designated	d/Donations Fun	nd		
Non-Appro	priated					
Personal Servic	ces		64.0	66.0	-	66.0
Employee Rela	ted Expenditu	ires	33.9	16.0	-	16.0
Subtotal Perso	onal Services	and ERE	97.9	82.0	-	82.0
Professional &	Outside Servi	ces	-	-	-	-
Travel In-State			0.7	-	-	-
Travel Out-Of-S	State		10.5	2.5	-	2.5
Aid To Organiz	ations & Indivi	iduals	-	-	-	•
Other Operating	g Expenditure	S	22.0	2.5	-	2.5
Capital Outlay			-	-	-	-
Capital Equipm			-	-	-	•
Non-Capital Eq	uipment		4.1	-	-	-
Transfers-Out			-	-	-	-
	Expenditu	ure Categories Total:	135.3	87.0	-	87.0
Agricu	Iture Designa	ated/Donations Fund Total:	135.3	87.0	-	87.0
	Program To	otal for Select Funds:	2,232.5	3,338.9	127.0	3,465.9

Agency: Ari	zona Department	of Agriculture			
		FY 2024 Actuals	FY 2025 Expenditure Plan	FY 2026 Funding Issue	FY 2026 Total Request
Program: AHA-8-0 Sta	ite Agricultural La	boratory	_		
Sub Program: AHA-8-1 Sta	ite Agricultural La	boratory			
Fund: AA1000 Ge	neral Fund				
Appropriated	J				
Personal Services	_	739.7	700.0	74.0	774.0
Employee Related Expenditures		272.2	294.4	30.9	325.3
Subtotal Personal Services and	ERE	1,011.9	994.4	104.9	1,099.3
Professional & Outside Services		45.9	4.0	-	4.0
ravel In-State		7.6	7.0	-	7.0
Fravel Out-Of-State		0.6	-	-	-
Aid To Organizations & Individuals	<b>;</b>	-	-	-	-
Other Operating Expenditures		702.6	741.5	22.1	763.6
Capital Outlay		-	-	-	-
Capital Equipment		67.7	-	-	-
Non-Capital Equipment		0.9	-	-	-
ransfers-Out		-	-	-	-
Expenditure C	ategories Total:	1,837.2	1,746.9	127.0	1,873.9
Gen	eral Fund Total:	1,837.2	1,746.9	127.0	1,873.9
Fund: AH2012 Co	mmercial Feed Fu	nd			
Non-Appropriated					
Personal Services	_	19.1	35.2	-	35.2
Employee Related Expenditures		6.4	16.0	-	16.0
Subtotal Personal Services and	ERE	25.5	51.2		51.2
Professional & Outside Services		-		-	-
ravel In-State		-	-	-	-
ravel Out-Of-State		-	-	-	-
Aid To Organizations & Individuals	<b>3</b>	-	-	-	-
Other Operating Expenditures		12.4	88.8	-	88.8
Capital Outlay		_	<u>-</u>	_	-
Capital Equipment		_	400.0	<u>-</u>	400.0
Non-Capital Equipment		_	-	<u>-</u>	.55.6
Fransfers-Out		<u>-</u>	<u>-</u>	<u>-</u>	<u>-</u>
Date Printed: 9/3/2024 9:52:44		PBU Individual		dollars are presented in	

All dollars are presented in thousands (not FTE)

# Program Budget Unit Summary of Expenditure and Budget Request for Selected Funds

Agency:	Arizona Department	of Agriculture			
		FY 2024 Actuals	FY 2025 Expenditure Plan	FY 2026 Funding Issue	FY 2026 Total Request
Program: A	HA-8-0 State Agricultural La	boratory			
Sub Program: A	HA-8-1 State Agricultural La	boratory			
Fund: A	H2012 Commercial Feed Fu	nd			
_			540.0		
-	xpenditure Categories Total:	37.9	540.0		540.0
C	commercial Feed Fund Total:	37.9	540.0		540.0
Fund: A	H2051 Pesticide Fund				
Non-Appropriat	ed				
Personal Services		19.1	19.5	-	19.5
Employee Related E	xpenditures	6.4	7.0	-	7.0
Subtotal Personal	Services and ERE	25.5	26.5	-	26.5
Professional & Outs	de Services	-	-	-	-
Travel In-State		-	-	-	-
Travel Out-Of-State		-	-	-	-
Aid To Organization	s & Individuals	-	-	-	-
Other Operating Exp	penditures	12.4	28.5	-	28.5
Capital Outlay		-	-	-	-
Capital Equipment		22.4	475.0	-	475.0
Non-Capital Equipm	ent	-	-	-	-
Transfers-Out		-	-	-	-
E	xpenditure Categories Total:	60.3	530.0	-	530.0
	Pesticide Fund Total:	60.3	530.0		530.0
Fund: A	H2081 Fertilizer Materials F	und			
Non-Appropriat	ed				
Personal Services		102.2	119.0	-	119.0
Employee Related E	xpenditures	46.7	59.5	_	59.5
Subtotal Personal	· —	149.0	178.5		178.5
Professional & Outs	de Services	-	-	-	-
Travel In-State		-	-	-	-

PBU Individual

Date Printed:

9/3/2024 9:52:44 AM

		Agriculture			
		FY 2024 Actuals	FY 2025 Expenditure Plan	FY 2026 Funding Issue	FY 2026 Total Request
Program: AHA-8-0 St	tate Agricultural Labo	oratory			
Sub Program: AHA-8-1 St	tate Agricultural Labo	oratory			
Fund: AH2081 Fe	ertilizer Materials Fun	d			
Travel Out-Of-State		-	-	-	-
Aid To Organizations & Individua	ls	-	-	-	-
Other Operating Expenditures		12.8	56.5	_	56.5
Capital Outlay		_	_	-	-
Capital Equipment		_	200.0	-	200.0
Non-Capital Equipment		-	_	_	-
Transfers-Out		-	-	-	-
Evpanditura	Categories Total:	161.8	435.0		435.0
Fertilizer Mate	erials Fund Total:	161.8	435.0		435.0
Fund: AH3011 A	griculture Designated	I/Donations Fun	d		
	griculture Designated	I/Donations Fun	d		
Non-Appropriated	griculture Designated				66.0
Non-Appropriated Personal Services	griculture Designated	64.0	66.0	-	66.0
Non-Appropriated  Personal Services  Employee Related Expenditures		64.0 33.9	66.0 16.0	- -	16.0
Non-Appropriated  Personal Services  Employee Related Expenditures  Subtotal Personal Services and		64.0	66.0	- - - -	
Non-Appropriated  Personal Services  Employee Related Expenditures  Subtotal Personal Services and  Professional & Outside Services		64.0 33.9 <b>97.9</b>	66.0 16.0	- - - -	16.0
Non-Appropriated  Personal Services  Employee Related Expenditures  Subtotal Personal Services and  Professional & Outside Services  Travel In-State		64.0 33.9 <b>97.9</b> -	66.0 16.0 <b>82.0</b>	- - - - -	16.0 <b>82.0</b>
Non-Appropriated  Personal Services  Employee Related Expenditures  Subtotal Personal Services and  Professional & Outside Services  Travel In-State  Travel Out-Of-State	d ERE	64.0 33.9 <b>97.9</b>	66.0 16.0	- - - - - -	16.0
Non-Appropriated  Personal Services  Employee Related Expenditures  Subtotal Personal Services and  Professional & Outside Services  Travel In-State  Travel Out-Of-State  Aid To Organizations & Individua	d ERE	64.0 33.9 <b>97.9</b> - 0.7 10.5	66.0 16.0 <b>82.0</b> - - 2.5	- - - - - -	16.0 82.0 - - 2.5
Non-Appropriated  Personal Services  Employee Related Expenditures  Subtotal Personal Services and  Professional & Outside Services  Travel In-State  Travel Out-Of-State  Aid To Organizations & Individual  Other Operating Expenditures	d ERE	64.0 33.9 <b>97.9</b> -	66.0 16.0 <b>82.0</b>	- - - - - - -	16.0 <b>82.0</b>
Non-Appropriated  Personal Services  Employee Related Expenditures  Subtotal Personal Services and  Professional & Outside Services  Travel In-State  Travel Out-Of-State  Aid To Organizations & Individua  Other Operating Expenditures  Capital Outlay	d ERE	64.0 33.9 <b>97.9</b> - 0.7 10.5	66.0 16.0 <b>82.0</b> - - 2.5	- - - - - - - -	16.0 82.0 - - 2.5
Non-Appropriated  Personal Services  Employee Related Expenditures  Subtotal Personal Services and  Professional & Outside Services  Travel In-State  Travel Out-Of-State  Aid To Organizations & Individua  Other Operating Expenditures  Capital Outlay  Capital Equipment	d ERE	64.0 33.9 <b>97.9</b> - 0.7 10.5	66.0 16.0 <b>82.0</b> - - 2.5	- - - - - - - - -	16.0 82.0 - - 2.5
Non-Appropriated  Personal Services  Employee Related Expenditures  Subtotal Personal Services and  Professional & Outside Services  Travel In-State  Travel Out-Of-State  Aid To Organizations & Individua  Other Operating Expenditures  Capital Outlay  Capital Equipment  Non-Capital Equipment	d ERE	64.0 33.9 97.9 - 0.7 10.5 - 22.0	66.0 16.0 <b>82.0</b> - - 2.5	- - - - - - - - - -	16.0 82.0 - - 2.5
Non-Appropriated  Personal Services  Employee Related Expenditures  Subtotal Personal Services and  Professional & Outside Services  Travel In-State  Travel Out-Of-State  Aid To Organizations & Individua  Other Operating Expenditures  Capital Outlay  Capital Equipment  Non-Capital Equipment  Transfers-Out	d ERE	64.0 33.9 97.9 - 0.7 10.5 - 22.0	66.0 16.0 <b>82.0</b> - - 2.5	- - - - - - - - - - -	16.0 82.0 - - 2.5

Agency:		Arizona Department of	Agriculture			
Program:	AHA-8-0	State Agricultural Labo	FY 2024 Actuals	FY 2025 Expenditure Plan	FY 2026 Funding Issue	FY 2026 Total Request
Sub Program:		State Agricultural Labo				
Sub I	Program To	tal for Select Funds:	2,232.5	3,338.9	127.0	3,465.9

		FY 2024	FY 2025 Expenditure	FY 2026	FY 2026
		Actuals	Plan	Funding Issue	Total Request
Program:	AHA-9-0 Agricultural Consulta	ntion and Training			
Fund:	AA1000 General Fund				
Appropriated					
Personal Services	· · · · · · · · · · · · · · · · · · ·	153.4	144.7	-	144.7
Employee Related	d Expenditures	55.3	57.3	<del>-</del>	57.3
Subtotal Persona	al Services and ERE	208.7	202.0	-	202.0
Professional & Ou	tside Services	0.0	-	-	-
Travel In-State		13.9	16.7	-	16.7
Travel Out-Of-Sta	te	0.4	3.3	-	3.3
Aid To Organizatio	ons & Individuals	-	-	-	-
Other Operating E	expenditures	71.5	66.1	-	66.1
Capital Outlay		-	-	-	-
Capital Equipmen	t	-	-	-	-
Non-Capital Equip	oment	3.7	12.1	-	12.1
Transfers-Out		-	-	-	-
	Expenditure Categories Total:	298.2	300.2	-	300.2
	General Fund Total:	298.2	300.2		300.2
Fund:	AH1239 Agricultural Consulti	ng and Training F	und		
Non-Appropri	ated				
Personal Services		_	_	-	_
Employee Related		-	-	_	-
-	al Services and ERE				
Professional & Ou	itside Services	-	-	-	-
Travel In-State		-	-	_	-
Travel Out-Of-Sta	te	-	1.4	-	1.4
Aid To Organizatio	ons & Individuals	-	-	-	-
Other Operating E		0.0	3.0	-	3.0
Capital Outlay		-	-	-	-
Capital Equipmen	t	-	-	-	-
Non-Capital Equip	oment	-	=	-	-

	FY 2024 Actuals	FY 2025 Expenditure Plan	FY 2026 Funding Issue	FY 2026 Total Request
Program: AHA-9-0 Agricultural Consultati	on and Training	l		
Fund: AH1239 Agricultural Consulting	g and Training F	und		
Expenditure Categories Total:	0.0	4.4		4.4
Agricultural Consulting and Training Fund Total:	0.0	4.4		4.4
Fund: AH2000 Federal Grants Fund				
Non-Appropriated				
Personal Services	66.2	100.2	-	100.2
Employee Related Expenditures	41.5	58.7	-	58.7
Subtotal Personal Services and ERE	107.7	158.9	-	158.9
Professional & Outside Services	95.1	270.0	-	270.0
Travel In-State	0.6	5.4	-	5.4
Travel Out-Of-State	2.0	2.6	-	2.6
Aid To Organizations & Individuals	2,046.7	3,685.4	-	3,685.4
Other Operating Expenditures	45.4	142.2	-	142.2
Capital Outlay	-	-	-	-
Capital Equipment	-	-	-	-
Non-Capital Equipment	0.4	-	-	-
Transfers-Out	186.3	187.5	-	187.5
Expenditure Categories Total:	2,484.3	4,452.0		4,452.0
Federal Grants Fund Total:	2,484.3	4,452.0	-	4,452.0
Fund: AH2201 Arizona Grain Researc	h Fund			
Non-Appropriated				
Personal Services	-	-	-	-
Employee Related Expenditures  Subtotal Personal Services and ERE	<del>-</del>	<del>-</del>	<del>-</del> _	
Professional & Outside Services		48.5	<u> </u>	48.5
Froiessional & Outside Services  Fravel In-State	55.6	40.0	-	40.0
Travel In-State  Travel Out-Of-State	-	-	-	-

All dollars are presented in thousands (not FTE)

#### Program Budget Unit Summary of Expenditure and Budget Request for Selected Funds

Agency:		Arizona Department o	Agriculture			
			FY 2024 Actuals	FY 2025 Expenditure Plan	FY 2026 Funding Issue	FY 2026 Total Request
Program:	AHA-9-0	Agricultural Consultat	tion and Training			
Fund:	AH2201	Arizona Grain Resear	ch Fund			
Other Operatin	g Expenditures	·	7.5	7.5	-	7.5
Capital Outlay			-	-	-	-
Capital Equipm	nent		<del>-</del>	-	-	
Non-Capital Ed	quipment		<del>-</del>	-	-	
Transfers-Out			-	-	-	
	Expenditu	re Categories Total:	112.1	96.0		96.0
Ar	izona Grain Re	esearch Fund Total:	112.1	96.0		96.
Fund:	AH2259	Iceberg Lettuce Fund				
Non-Appro	priated					
Personal Servi	ces		-	-	-	
Employee Rela	ated Expenditur	res	<del>-</del>	-	-	
Subtotal Pers	onal Services	and ERE	-	-	-	
Professional &	Outside Servic	es	-	-	-	
Travel In-State			-	-	-	
Travel Out-Of-	State		-	-	-	
Aid To Organiz	ations & Individ	duals	59.8	65.8	-	65.8
Other Operatin	g Expenditures	;	9.2	9.2	-	9.2
Capital Outlay			-	-	-	
Capital Equipm	nent		-	-	-	
Non-Capital Ed	quipment		-	-	-	
Transfers-Out			-	-	-	
	Expenditu	re Categories Total:	69.0	75.0	-	75.0
	Iceberg	Lettuce Fund Total:	69.0	75.0		75.
Fund:	AH2299	Arizona Citrus Resear	rch Council Fund	<u> </u>		
		1	on obtained Fully			
Non-Appro	priated					
Personal Servi						

**PBU** Individual

Date Printed:

9/3/2024 9:52:44 AM

	FY 2024 Actuals	FY 2025 Expenditure Plan	FY 2026 Funding Issue	FY 2026 Total Reques
Program: AHA-9-0 Agricultural	Consultation and Training	g		
Fund: AH2299 Arizona Citr	us Research Council Fund	d		
Subtotal Personal Services and ERE		-	-	
Professional & Outside Services	-	-	-	-
Travel In-State	-	-	-	-
Travel Out-Of-State	-	-	-	-
Aid To Organizations & Individuals	29.9	73.2	-	73.2
Other Operating Expenditures	6.8	6.8	-	6.8
Capital Outlay	-	-	-	
Capital Equipment	-	-	-	
Non-Capital Equipment	-	-	-	
Transfers-Out	-	-	-	
Expenditure Categories	Fotal: 36.7	80.0	-	80.0
Arizona Citrus Research Council	36 /	80.0		80.
	Fotal:			
Fund: AH2374 Livestock O	perator Fire and Flood As	sistance Fund		
Fund: AH2374 Livestock O  Non-Appropriated	<del></del> -	sistance Fund		
Non-Appropriated	<del></del> -	sistance Fund		102.1
Non-Appropriated Personal Services	perator Fire and Flood As			
Non-Appropriated Personal Services Employee Related Expenditures	perator Fire and Flood Ass	102.1	- - -	47.8
Non-Appropriated  Personal Services  Employee Related Expenditures  Subtotal Personal Services and ERE	perator Fire and Flood As 86.3 38.6	102.1 47.8	- - - -	47.8
Non-Appropriated  Personal Services  Employee Related Expenditures  Subtotal Personal Services and ERE  Professional & Outside Services	perator Fire and Flood As 86.3 38.6	102.1 47.8	- - - -	47.8 <b>149.</b> 9
Non-Appropriated  Personal Services  Employee Related Expenditures  Subtotal Personal Services and ERE  Professional & Outside Services  Travel In-State	86.3 38.6 124.9	102.1 47.8 149.9	- - - -	47.8 149.9
Non-Appropriated  Personal Services  Employee Related Expenditures  Subtotal Personal Services and ERE  Professional & Outside Services  Travel In-State  Travel Out-Of-State	86.3 38.6 124.9	102.1 47.8 149.9	- - - - - -	47.8 149.9 9.9
Non-Appropriated Personal Services Employee Related Expenditures Subtotal Personal Services and ERE Professional & Outside Services Travel In-State Travel Out-Of-State Aid To Organizations & Individuals	86.3 38.6 124.9	102.1 47.8 149.9 - 9.9	- - - - - - -	47.8 149.9 9.9 3,000.0
Non-Appropriated  Personal Services  Employee Related Expenditures  Subtotal Personal Services and ERE  Professional & Outside Services  Travel In-State  Travel Out-Of-State  Aid To Organizations & Individuals  Other Operating Expenditures	86.3 38.6 124.9 - 1.7	102.1 47.8 149.9 - 9.9 - 3,000.0	- - - - - - - -	47.8 149.9 9.9 3,000.0
Non-Appropriated  Personal Services  Employee Related Expenditures  Subtotal Personal Services and ERE  Professional & Outside Services  Travel In-State  Travel Out-Of-State  Aid To Organizations & Individuals  Other Operating Expenditures  Capital Outlay	86.3 38.6 124.9 - 1.7	102.1 47.8 149.9 - 9.9 - 3,000.0	- - - - - - - -	102.1 47.8 149.9 9.9 3,000.0
Non-Appropriated  Personal Services  Employee Related Expenditures  Subtotal Personal Services and ERE  Professional & Outside Services  Travel In-State  Travel Out-Of-State  Aid To Organizations & Individuals  Other Operating Expenditures  Capital Outlay  Capital Equipment	86.3 38.6 124.9 - 1.7	102.1 47.8 149.9 - 9.9 - 3,000.0	- - - - - - - - - -	47.8 149.9 9.9 3,000.0
Non-Appropriated  Personal Services  Employee Related Expenditures  Subtotal Personal Services and ERE  Professional & Outside Services  Travel In-State  Travel Out-Of-State  Aid To Organizations & Individuals  Other Operating Expenditures  Capital Outlay  Capital Equipment  Non-Capital Equipment	86.3 38.6 124.9 - 1.7 - 3.5	102.1 47.8 149.9 - 9.9 - 3,000.0	- - - - - - - - - -	47.8 149.9 9.9 3,000.0
Non-Appropriated  Personal Services  Employee Related Expenditures  Subtotal Personal Services and ERE  Professional & Outside Services  Travel In-State  Travel Out-Of-State  Aid To Organizations & Individuals  Other Operating Expenditures  Capital Outlay  Capital Equipment  Non-Capital Equipment	86.3 38.6 124.9 - 1.7 - - 3.5 - - 4.3	102.1 47.8 149.9 - 9.9 - 3,000.0	- - - - - - - - - -	47.8 149.9 9.9 3,000.0
Non-Appropriated  Personal Services  Employee Related Expenditures  Subtotal Personal Services and ERE  Professional & Outside Services  Travel In-State  Travel Out-Of-State  Aid To Organizations & Individuals  Other Operating Expenditures  Capital Outlay  Capital Equipment  Non-Capital Equipment  Transfers-Out	86.3 38.6 124.9 - 1.7 - 3.5 - 4.3 -	102.1 47.8 149.9 - 9.9 - 3,000.0 14.2 - -	- - - - - - - - - - - -	47.8 149.9 9.9 3,000.0 14.2

Agency: Arizona Departme	nt of Agriculture			
	FY 2024 Actuals	FY 2025 Expenditure Plan	FY 2026 Funding Issue	FY 2026 Total Request
Program: AHA-9-0 Agricultural Consu	ultation and Training			
Fund: AH2374 Livestock Operato	r Fire and Flood Ass	sistance Fund		
Fund: AH2378 Livestock and Cro	p Conservation Fun	d		
Non-Appropriated				
Personal Services	0.7	0.8	-	0.8
Employee Related Expenditures	0.2	0.3	-	0.3
Subtotal Personal Services and ERE	0.9	1.1	-	1.1
Professional & Outside Services		0.1	-	0.1
Гravel In-State	-	2.0	-	2.0
Гravel Out-Of-State	<u>-</u>	-	-	-
Aid To Organizations & Individuals	<u>-</u>	105.0	-	105.0
Other Operating Expenditures	1.5	3.9	-	3.9
Capital Outlay	<del>-</del>	-	-	
Capital Equipment	<u>-</u>	-	-	
Non-Capital Equipment	<del>-</del>	-	-	
Fransfers-Out	-	-	-	
Expenditure Categories Total:	2.5	112.1	_	112.1
Livestock and Crop Conservation Fund Total:	2.5	112.1		112.
Fund: AH2436 Agriculture Admin	istrative Support Fu	nd		
Non-Appropriated				
Personal Services	27.9	30.6	-	30.6
Employee Related Expenditures	8.7	10.1	-	10.1
Subtotal Personal Services and ERE	36.7	40.7	-	40.7
Professional & Outside Services	-	-	-	-
Fravel In-State	1.7	3.5	-	3.5
Fravel Out-Of-State	-	-	-	
Aid To Organizations & Individuals	-	-	-	
Other Operating Expenditures	3.3	4.8	-	4.8
Capital Outlay	-	-	-	
Capital Equipment	-	-	-	

	FY 2024 Actuals	FY 2025 Expenditure Plan	FY 2026 Funding Issue	FY 2026 Total Request
Program: AHA-9-0 Agricultural Consult	ation and Training	l		
Fund: AH2436 Agriculture Adminis	trative Support Fu	nd		
Non-Capital Equipment	-	-	-	-
Transfers-Out	-	-	-	-
Expenditure Categories Total:	41.7	49.0	-	49.0
Agriculture Administrative Support Fund Total:	41.7	49.0	-	49.0
Fund: AH3011 Agriculture Designa	ted/Donations Fun	nd		
Non-Appropriated				
Personal Services	173.3	193.7	-	193.7
Employee Related Expenditures	72.7	84.0	-	84.0
Subtotal Personal Services and ERE	246.0	277.7	-	277.7
Professional & Outside Services	-	0.6	-	0.6
Travel In-State	6.2	11.8	-	11.8
Travel Out-Of-State	4.1	5.2	-	5.2
Aid To Organizations & Individuals	-	-	-	-
Other Operating Expenditures	8.9	23.4	-	23.4
Capital Outlay	-	-	-	-
Capital Equipment	-	-	-	-
Non-Capital Equipment	0.4	5.0	-	5.0
Transfers-Out	47.1	49.9	-	49.9
Expenditure Categories Total:	312.6	373.6		373.6
Agriculture Designated/Donations Fund Total:	312.6	373.6	-	373.6
Program Total for Select Funds:	3,491.4	8,716.3		8,716.3
Sub Program: AHA-9-1 Agricultural Consult	ation and Training	 I		
Fund: AA1000 General Fund				

Agency: Arizona Department o	of Agriculture			
	FY 2024 Actuals	FY 2025 Expenditure Plan	FY 2026 Funding Issue	FY 2026 Total Request
Program: AHA-9-0 Agricultural Consultat	tion and Training	I		
Sub Program: AHA-9-1 Agricultural Consultat	tion and Training	I		
Fund: AA1000 General Fund				
Personal Services	75.7	67.1	-	67.1
Employee Related Expenditures	27.6	29.5	-	29.5
Subtotal Personal Services and ERE	103.3	96.6	-	96.6
Professional & Outside Services	0.0	-	-	-
Travel In-State	2.8	8.6	-	8.6
Travel Out-Of-State	0.2	3.3	-	3.3
Aid To Organizations & Individuals	-	-	-	-
Other Operating Expenditures	33.2	27.8	-	27.8
Capital Outlay	-	-	-	-
Capital Equipment	-	-	-	-
Non-Capital Equipment	1.9	4.9	-	4.9
Transfers-Out	-	-	-	-
Expenditure Categories Total:	141.5	141.2		141.2
General Fund Total:	141.5	141.2		141.2
Fund: AH1239 Agricultural Consultin	ng and Training F	und		
Non-Appropriated				
Personal Services	<u>-</u>	_	<u>-</u>	<u>-</u>
Employee Related Expenditures	-	_	<u>-</u>	_
Subtotal Personal Services and ERE			-	
Professional & Outside Services		-	_	_
Travel In-State	_	_	_	_
Travel Out-Of-State	_	1.4	-	1.4
Aid To Organizations & Individuals	-	-	-	-
Other Operating Expenditures	0.0	3.0	_	3.0
Capital Outlay	-	-	-	-
Capital Equipment	-	-	-	-
Non-Capital Equipment	-	-	-	-
Transfers-Out	_	_	_	-

Agency:	Arizona Department o	of Agriculture			
		FY 2024 Actuals	FY 2025 Expenditure Plan	FY 2026 Funding Issue	FY 2026 Total Request
Program: A	AHA-9-0 Agricultural Consulta	tion and Training			
Sub Program: A	\HA-9-1 Agricultural Consulta	tion and Training			
Fund: A	AH1239 Agricultural Consultin	ng and Training F	und		
	Expenditure Categories Total:	0.0	4.4	-	4.4
Agricultural	Consulting and Training Fund Total:	0.0	4.4		4.4
Fund:	AH2000 Federal Grants Fund				
Non-Appropria	ated				
Personal Services		66.2	100.2	-	100.2
Employee Related	Expenditures	41.5	58.7	-	58.7
Subtotal Personal	Services and ERE	107.7	158.9	-	158.9
Professional & Out	side Services	95.1	270.0	-	270.0
Travel In-State		0.6	5.4	-	5.4
Travel Out-Of-State	e	2.0	2.6	-	2.6
Aid To Organization	ns & Individuals	2,046.7	3,685.4	-	3,685.4
Other Operating Ex	rpenditures	45.4	142.2	-	142.2
Capital Outlay		-	-	-	-
Capital Equipment		-	-	-	-
Non-Capital Equipr	ment	0.4	-	-	-
Transfers-Out		186.3	187.5	-	187.5
1	Expenditure Categories Total:	2,484.3	4,452.0	-	4,452.0
	Federal Grants Fund Total:	2,484.3	4,452.0		4,452.0
Fund:	AH2374 Livestock Operator Fi	re and Flood Ass	sistance Fund		
Non-Appropria	ated				
Personal Services		86.3	102.1	-	102.1
Employee Related	Expenditures	38.6	47.8	_	47.8
	Services and ERE	124.9	149.9		149.9
Professional & Out		-	-		-
Travel In-State		1.7	9.9		9.9

Agency: Arizo	ona Department of	Agriculture			
		FY 2024 Actuals	FY 2025 Expenditure Plan	FY 2026 Funding Issue	FY 2026 Total Request
Program: AHA-9-0 Agric	cultural Consultation	on and Training			
Sub Program: AHA-9-1 Agric	cultural Consultation	on and Training			
Fund: AH2374 Lives	stock Operator Fire	and Flood Ass	sistance Fund		
Travel Out-Of-State		-	-	-	-
Aid To Organizations & Individuals		-	3,000.0	-	3,000.0
Other Operating Expenditures		3.5	14.2	-	14.2
Capital Outlay		-	-	-	-
Capital Equipment		-	-	-	-
Non-Capital Equipment		4.3	-	-	-
Transfers-Out		-	-	-	-
Expenditure Cate	egories Total:	134.3	3,174.0	-	3,174.0
Livestock Operator F	ire and Flood e Fund Total:	134.3	3,174.0		3,174.0
Fund: AH2378 Lives  Non-Appropriated	stock and Crop Coi				
Personal Services					
Employee Related Expenditures		0.7	0.8	-	0.8
=:::-:::-::-: =:::-: =:::-::-:		0.7 0.2	0.8 0.3	-	
				<u>-</u>	0.3
Subtotal Personal Services and El	RE	0.2	0.3	- - -	0.3
Subtotal Personal Services and El Professional & Outside Services	RE	0.2	0.3	- - - - -	0.3 1.1 0.1
Subtotal Personal Services and Ef Professional & Outside Services Travel In-State	RE	0.2	0.3 1.1 0.1	- - - - -	0.3 1.1 0.1
Subtotal Personal Services and Ef Professional & Outside Services Travel In-State Travel Out-Of-State	<b>Ξ</b>	0.2	0.3 1.1 0.1	- - - - - -	0.3 1.1 0.1 2.0
Subtotal Personal Services and Electric Professional & Outside Services Travel In-State Travel Out-Of-State Aid To Organizations & Individuals	RE	0.2	0.3 1.1 0.1 2.0	- - - - - - -	0.3 1.1 0.1 2.0 - 105.0
Subtotal Personal Services and Ef Professional & Outside Services Travel In-State Travel Out-Of-State Aid To Organizations & Individuals Other Operating Expenditures	RE	0.2 0.9	0.3 1.1 0.1 2.0 - 105.0	- - - - - - -	0.3 1.1 0.1 2.0 - 105.0
Subtotal Personal Services and Eff Professional & Outside Services Travel In-State Travel Out-Of-State Aid To Organizations & Individuals Other Operating Expenditures Capital Outlay	RE	0.2 0.9	0.3 1.1 0.1 2.0 - 105.0	- - - - - - - -	0.3 1.1 0.1 2.0 - 105.0
Subtotal Personal Services and Electric Professional & Outside Services Travel In-State Travel Out-Of-State Aid To Organizations & Individuals Other Operating Expenditures Capital Outlay Capital Equipment	RE	0.2 0.9	0.3 1.1 0.1 2.0 - 105.0	- - - - - - - - -	0.3 1.1 0.1 2.0 - 105.0
Subtotal Personal Services and Ef Professional & Outside Services Travel In-State Travel Out-Of-State Aid To Organizations & Individuals Other Operating Expenditures Capital Outlay Capital Equipment Non-Capital Equipment		0.2 0.9	0.3 1.1 0.1 2.0 - 105.0	- - - - - - - - - -	0.8 0.3 1.1 0.1 2.0 - 105.0 3.9 -
Subtotal Personal Services and Element Professional & Outside Services Travel In-State Travel Out-Of-State Aid To Organizations & Individuals Other Operating Expenditures Capital Outlay Capital Equipment Non-Capital Equipment Transfers-Out  Expenditure Cate		0.2 0.9	0.3 1.1 0.1 2.0 - 105.0	- - - - - - - - - -	0.3 1.1 0.1 2.0 - 105.0

Agoney:		Arizona Department o	f Agriculture	<u> </u>		
Agency:		Anzona Department O	FY 2024 Actuals	FY 2025 Expenditure Plan	FY 2026 Funding Issue	FY 2026 Total Request
Program: Al	HA-9-0	Agricultural Consultat	tion and Training			<u> </u>
	UA Q 1	Agricultural Consultat				
Sub Program: Al						
Fund: Al	H2436	Agriculture Administr	ative Support Fu	nd		
Non-Appropriat	ed					
Personal Services			-	-	-	-
Employee Related E	xpenditur	es	-	-	-	-
Subtotal Personal S	Services	and ERE	-	-	-	
Professional & Outsi	ide Servic	es	-	-	-	-
Travel In-State			-	-	-	-
Travel Out-Of-State			-	-	-	-
Aid To Organizations	s & Individ	luals	-	-	-	-
Other Operating Exp	enditures		-	-	-	-
Capital Outlay			-	-	-	-
Capital Equipment			-	-	-	-
Non-Capital Equipm	ent		-	-	-	•
Transfers-Out			-	-	-	-
E	xpenditu	re Categories Total:	-		-	
Agriculture /	Administ	rative Support Fund Total:	-	-		
Fund: Al	H3011	Agriculture Designate	d/Donations Fun	d		
Non-Appropriat	ed					
Personal Services			173.3	193.7	-	193.7
Employee Related E	xpenditur	es	72.7	84.0	-	84.0
Subtotal Personal	-		246.0	277.7	-	277.7
Professional & Outsi	ide Servic	es	-	0.6	-	0.6
Travel In-State			6.2	11.8	-	11.8
Travel Out-Of-State			4.1	5.2	-	5.2
Aid To Organizations	s & Individ	duals	-	-	-	
Other Operating Exp	enditures	·	8.9	23.4	-	23.4
Capital Outlay			-	-	-	
Capital Equipment			-	-	-	

Agency: Arizo	ona Department of				
		FY 2024 Actuals	FY 2025 Expenditure Plan	FY 2026 Funding Issue	FY 2026 Total Request
Program: AHA-9-0 Agric	cultural Consultat	ion and Training			
Sub Program: AHA-9-1 Agric	cultural Consultat	ion and Training			
Fund: AH3011 Agric	culture Designate	d/Donations Fun	d		
Non-Capital Equipment		0.4	5.0	-	5.0
Transfers-Out		47.1	49.9	-	49.9
Expenditure Cate	egories Total:	312.6	373.6	-	373.6
Agriculture Designated/Do	onations Fund Total:	312.6	373.6	-	373.6
Sub Program Total for	Select Funds:	3,075.1	8,257.3		8,257.3
	Agricultural Consu	ultation and Trai	ning		
		ultation and Trai	ning		
Fund: AA1000 Gene		ultation and Train	77.6		77.6
Fund: AA1000 Gene Appropriated					77.6 27.8
Fund: AA1000 Gene Appropriated Personal Services	eral Fund	77.7	77.6	- - -	
Fund: AA1000 Gene Appropriated  Personal Services Employee Related Expenditures	eral Fund	77.7 27.7	77.6 27.8	- - - - -	27.8
Fund: AA1000 Gene Appropriated  Personal Services Employee Related Expenditures Subtotal Personal Services and Elements	eral Fund	77.7 27.7	77.6 27.8	- - - -	27.8
Fund: AA1000 Gene Appropriated  Personal Services Employee Related Expenditures Subtotal Personal Services and El Professional & Outside Services	eral Fund	77.7 27.7 105.4	77.6 27.8 105.4	- - - - -	27.8 105.4
Fund: AA1000 Gene Appropriated  Personal Services Employee Related Expenditures Subtotal Personal Services and El Professional & Outside Services Travel In-State	eral Fund	77.7 27.7 105.4 -	77.6 27.8 105.4	- - - - - -	27.8 105.4
Fund: AA1000 Gene Appropriated  Personal Services Employee Related Expenditures Subtotal Personal Services and El Professional & Outside Services Travel In-State Travel Out-Of-State	eral Fund	77.7 27.7 105.4 -	77.6 27.8 105.4	- - - - - - -	27.8 105.4
Fund: AA1000 Gene Appropriated  Personal Services Employee Related Expenditures Subtotal Personal Services and El Professional & Outside Services Travel In-State Travel Out-Of-State Aid To Organizations & Individuals	eral Fund	77.7 27.7 105.4 - 11.1 0.2	77.6 27.8 105.4 - 8.1 -	- - - - - - - -	27.8 105.4 - 8.1 -
Fund: AA1000 Gene Appropriated  Personal Services Employee Related Expenditures Subtotal Personal Services and El Professional & Outside Services Travel In-State Travel Out-Of-State Aid To Organizations & Individuals Other Operating Expenditures	eral Fund	77.7 27.7 105.4 - 11.1 0.2	77.6 27.8 105.4 - 8.1 -	- - - - - - - - -	27.8 105.4 - 8.1 -
Fund: AA1000 Gene Appropriated  Personal Services Employee Related Expenditures Subtotal Personal Services and El Professional & Outside Services Travel In-State Travel Out-Of-State Aid To Organizations & Individuals Other Operating Expenditures Capital Outlay	eral Fund	77.7 27.7 105.4 - 11.1 0.2	77.6 27.8 105.4 - 8.1 -	- - - - - - - - - -	27.8 105.4 - 8.1 -
Fund: AA1000 Gene Appropriated  Personal Services Employee Related Expenditures Subtotal Personal Services and El Professional & Outside Services Travel In-State Travel Out-Of-State Aid To Organizations & Individuals Other Operating Expenditures Capital Outlay Capital Equipment	eral Fund	77.7 27.7 105.4 - 11.1 0.2 - 15.0	77.6 27.8 105.4 - 8.1 - - 15.0	- - - - - - - - - - -	27.8 105.4 - 8.1 - - 15.0
Fund: AA1000 Gene Appropriated  Personal Services Employee Related Expenditures Subtotal Personal Services and El Professional & Outside Services Travel In-State Travel Out-Of-State Aid To Organizations & Individuals Other Operating Expenditures Capital Outlay Capital Equipment Non-Capital Equipment	eral Fund	77.7 27.7 105.4 - 11.1 0.2 - 15.0	77.6 27.8 105.4 - 8.1 - - 15.0	- - - - - - - - - -	27.8 105.4 - 8.1 - - 15.0
Fund: AA1000 Gene Appropriated  Personal Services Employee Related Expenditures Subtotal Personal Services and El Professional & Outside Services Travel In-State Travel Out-Of-State Aid To Organizations & Individuals Other Operating Expenditures Capital Outlay Capital Equipment Non-Capital Equipment Transfers-Out  Expenditure Cate	eral Fund	77.7 27.7 105.4 - 11.1 0.2 - 15.0 - - 1.8	77.6 27.8 105.4 - 8.1 - - 15.0 - - 7.2	- - - - - - - - - - - - -	27.8 105.4 - 8.1 - 15.0 - 7.2

All dollars are presented in thousands (not FTE)

## Program Budget Unit Summary of Expenditure and Budget Request for Selected Funds

			FY 2024 Actuals	FY 2025 Expenditure Plan	FY 2026 Funding Issue	FY 2026 Total Request
Program: Al	HA-9-0	Agricultural Consultat	ion and Training	l		
Sub Program: Al	HA-9-3	SLI Agricultural Emplo	yment Relations	s Board		
Fund: A/	<b>A</b> 1000	General Fund				
Appropriated						
Personal Services			-	-	-	-
Employee Related E	xpenditure	es	-	-	_	-
Subtotal Personal S	Services a	and ERE	-	-	-	
Professional & Outsi	de Servic	es —	-	-	-	
Travel In-State			-	-	-	
Travel Out-Of-State			-	-	-	
Aid To Organizations	& Individ	uals	-	-	-	
Other Operating Exp	enditures		23.3	23.3	-	23.3
Capital Outlay			-	-	-	
Capital Equipment			-	-	-	-
Non-Capital Equipme	ent		-	-	-	-
Transfers-Out			-	-	-	-
E	<b>xpenditur</b>	re Categories Total:	23.3	23.3	-	23.3
	(	General Fund Total:	23.3	23.3		23.5
Sub Pro	gram Tota	al for Select Funds:	23.3	23.3		23.3
Sub Program: Al	HA-9-4	Commodity Councils a	and Board and C	ommission Supp	oort	
Fund: Al	12201	Arizona Grain Researc	h Fund			
Non-Appropriat	ed					
Personal Services			-	-	-	-
Employee Related E	xpenditure	es	-	-	-	-
Subtotal Personal S	Services a	and ERE				
Professional & Outsi	de Servic	es —	55.8	48.5	-	48.5
Travel In-State			-	-	-	
Travel Out-Of-State			-	-	-	
Aid To Organizations	. & Individ	uolo	48.8	40.0		40.0

PBU Individual

Date Printed:

9/3/2024 9:52:44 AM

Agency:	Arizona Department of	f Agriculture			
		FY 2024 Actuals	FY 2025 Expenditure Plan	FY 2026 Funding Issue	FY 2026 Total Request
Program:	AHA-9-0 Agricultural Consultat	ion and Training			
Sub Program:	AHA-9-4 Commodity Councils a	and Board and C	ommission Supp	ort	
Fund:	AH2201 Arizona Grain Researc	h Fund			
Other Operating	Expenditures	7.5	7.5	-	7.5
Capital Outlay		-	-	-	-
Capital Equipme	nt	-	-	-	-
Non-Capital Equi	ipment	-	-	-	-
Transfers-Out		-	-	-	-
	Expenditure Categories Total:	112.1	96.0	-	96.0
Ariz	ona Grain Research Fund Total:	112.1	96.0		96.0
Fund:	AH2259 Iceberg Lettuce Fund				
Non-Approp	riated				
Personal Service	es	-	-	-	-
Employee Relate	ed Expenditures	-	-	-	-
Subtotal Person	nal Services and ERE	-	-	-	-
Professional & O	utside Services	-	-	-	-
Travel In-State		-	-	-	-
Travel Out-Of-Sta	ate	-	-	-	-
Aid To Organizat	ions & Individuals	59.8	65.8	-	65.8
Other Operating	Expenditures	9.2	9.2	-	9.2
Capital Outlay		-	-	-	-
Capital Equipme	nt	-	-	-	-
Non-Capital Equi	ipment	-	-	-	-
Transfers-Out		-	-	-	-
	Expenditure Categories Total:	69.0	75.0	-	75.0

#### Non-Appropriated

FY 2024 Actuals FY 2025 Expenditure Plan FY 202 Funding Issu  Program: AHA-9-0 Agricultural Consultation and Training  Sub Program: AHA-9-4 Commodity Councils and Board and Commission Support  Fund: AH2299 Arizona Citrus Research Council Fund  Personal Services	
Sub Program: AHA-9-4 Commodity Councils and Board and Commission Support  Fund: AH2299 Arizona Citrus Research Council Fund	
Fund: AH2299 Arizona Citrus Research Council Fund	
Personal Services	
	-
Employee Related Expenditures	-
Subtotal Personal Services and ERE	-
Professional & Outside Services	-
Fravel In-State	-
Fravel Out-Of-State	-
Aid To Organizations & Individuals 29.9 73.2	- 73.2
Other Operating Expenditures 6.8 6.8	- 6.8
Capital Outlay	-
Capital Equipment	-
Non-Capital Equipment	-
Fransfers-Out	-
Expenditure Categories Total: 36.7 80.0	- 80.0
Arizona Citrus Research Council Fund Total:  36.7  80.0	- 80.
Fund: AH2436 Agriculture Administrative Support Fund	
Non-Appropriated	
Personal Services 27.9 30.6	- 30.6
Employee Related Expenditures 8.7 10.1	- 10.
Subtotal Personal Services and ERE 36.7 40.7	- 40.7
Professional & Outside Services	-
Fravel In-State 1.7 3.5	- 3.5
ravel Out-Of-State	-
Aid To Organizations & Individuals	-
Other Operating Expenditures 3.3 4.8	- 4.8
Capital Outlay	-
Capital Equipment	-
Non-Capital Equipment	-
Transfers-Out	-
Date Printed: 9/3/2024 9:52:44 AM PBU Individual All dollars are present	ted in thousands (not FTE

Agency:		Arizona Department o	f Agriculture			
			FY 2024 Actuals	FY 2025 Expenditure Plan	FY 2026 Funding Issue	FY 2026 Total Request
Program:	AHA-9-0	Agricultural Consultat	tion and Training			
Sub Program:	AHA-9-4	Commodity Councils	and Board and C	ommission Supp	oort	
Fund:	AH2436	Agriculture Administra	ative Support Fu	nd		
	Expenditu	ure Categories Total:	41.7	49.0		49.0
Agricultu	re Administ	trative Support Fund Total:	41.7	49.0	-	49.0
Sub	Program To	tal for Select Funds:	259.5	300.0		300.0

Agency: Arizon	a Department of A	griculture			
		FY 2024 Actuals	FY 2025 Expenditure Plan	FY 2026 Funding Issue	FY 2026 Total Reques
Program: AHA-10-0 Comm	odity Developmen	t and Promoti	on		
Fund: AH2458 Comm	odity Promotion F	und			
Non-Appropriated					
Personal Services		-	-	-	
Employee Related Expenditures		-	-	-	
Subtotal Personal Services and ERE	<u></u>	-	-	-	
Professional & Outside Services		-	-	-	
Travel In-State		-	-	-	
Travel Out-Of-State		-	-	-	
Aid To Organizations & Individuals		-	-	-	
Other Operating Expenditures		5.0	5.0	-	5.0
Capital Outlay		-	-	-	
Capital Equipment		-	-	-	
Non-Capital Equipment		-	-	-	
Transfers-Out		-	-	-	
Expenditure Categ	ories Total:	5.0	5.0		5.0
<b>Commodity Promotion</b>	Fund Total:	5.0	5.0		5.0
Fund: CR2000 Federa	al Grants Fund				
Non-Appropriated					
Personal Services		362.6	125.0	-	125.0
Employee Related Expenditures		134.4	62.3		62.3
Subtotal Personal Services and ERE	<u></u>	497.1	187.3	-	187.3
Professional & Outside Services		-	-	-	-
Travel In-State		-	9.7	-	9.7
Travel Out-Of-State		-	-	-	
Aid To Organizations & Individuals		-	-	-	
Other Operating Expenditures		-	15.5	-	15.5
Capital Outlay		-	-	-	
Capital Equipment		<u>-</u>	_	-	
Capital Equipment					
Non-Capital Equipment		-	-	-	

Agency:	Arizona Department of	. , , , , , , , , , , , , , , , , , , ,	<b>-</b> W-2225		
		FY 2024 Actuals	FY 2025 Expenditure Plan	FY 2026 Funding Issue	FY 2026 Total Request
Program: Al	HA-10-0 Commodity Developm	ent and Promoti	on		
Fund: CF	R2000 Federal Grants Fund				
Ex	kpenditure Categories Total:	497.1	212.5	-	212.5
	Federal Grants Fund Total:	497.1	212.5		212.5
Fund: CF	R2013 Cotton Research and I	Protection Coun	cil Fund		
Non-Appropriate	ed				
Personal Services		1,323.9	1,695.0	_	1,695.0
Employee Related E	xpenditures	483.9	640.0	_	640.0
Subtotal Personal S	Services and ERE	1,807.8	2,335.0	-	2,335.0
Professional & Outsi	de Services	5.0	168.8	-	168.8
Travel In-State		3.2	9.0	-	9.0
Travel Out-Of-State		15.9	30.0	-	30.0
Aid To Organizations	s & Individuals	-	-	-	
Other Operating Exp	enditures	1,253.3	1,740.3	-	1,740.3
Capital Outlay		53.3	500.0	-	500.0
Capital Equipment		24.2	227.5	-	227.5
Non-Capital Equipme	ent	29.2	48.5	-	48.5
Transfers-Out		-	-	-	-
Ex	xpenditure Categories Total:	3,191.8	5,059.1		5,059.1
Cotton Rese	arch and Protection Council Fund Total:	3,191.8	5,059.1		5,059.
Prog	gram Total for Select Funds:	3,693.9	5,276.6		5,276.6
Sub Program: Al	HA-10-1 Commodity Developm	ent and Promoti	on		
Fund: Al	H2458 Commodity Promotion	n Fund			
Non-Appropriate	eu				
Personal Services		-	-	-	-
Employee Related E	·	<u> </u>	<u>-</u>		
Subtotal Personal S	<del></del>	<u> </u>	<u> </u>	<u> </u>	
Professional & Outsi	ae Services	-	-	-	

	Arizona Department o	f Agriculture			
		FY 2024 Actuals	FY 2025 Expenditure Plan	FY 2026 Funding Issue	FY 2026 Total Request
Program: AHA-10	0-0 Commodity Developm	ent and Promoti	on		
Sub Program: AHA-1	0-1 Commodity Developm	ent and Promoti	on		
Fund: AH245	8 Commodity Promotion	n Fund			
Travel In-State		-	-	-	-
Travel Out-Of-State		-	-	-	-
Aid To Organizations & Ind	dividuals	-	-	-	-
Other Operating Expenditu	ures	5.0	5.0	-	5.0
Capital Outlay		<del>-</del>	-	-	-
Capital Equipment		<del>-</del>	-	-	-
Non-Capital Equipment		-	-	-	-
Transfers-Out		-	-	-	-
Expend	diture Categories Total:	5.0	5.0		5.0
Commodity	Promotion Fund Total:	5.0	5.0		5.0
Fund: CR200	0 Federal Grants Fund				
Non-Appropriated					
Non-Appropriated Personal Services		362.6	125.0	_	125.0
Personal Services	ditures	362.6 134.4	125.0 62.3	- -	
				- - -	125.0 62.3 187.3
Personal Services Employee Related Expend	ces and ERE	134.4	62.3	- - - -	62.3
Personal Services Employee Related Expend Subtotal Personal Service	ces and ERE	134.4	62.3	- - - - - -	62.3
Personal Services Employee Related Expend Subtotal Personal Service Professional & Outside Se	ces and ERE	134.4	62.3 187.3	- - - - -	62.3 187.3
Personal Services Employee Related Expend Subtotal Personal Service Professional & Outside Se Travel In-State	ces and ERE ervices	134.4	62.3 187.3	- - - - - - -	62.3 187.3
Personal Services Employee Related Expend Subtotal Personal Service Professional & Outside Service Travel In-State Travel Out-Of-State	ces and ERE ervices dividuals	134.4	62.3 187.3	- - - - - - -	62.3 187.3 - 9.7 -
Personal Services Employee Related Expend Subtotal Personal Service Professional & Outside Set Travel In-State Travel Out-Of-State Aid To Organizations & Inc.	ces and ERE ervices dividuals	134.4	62.3 187.3 - 9.7 -	- - - - - - - -	62.3 187.3
Personal Services Employee Related Expend Subtotal Personal Service Professional & Outside Set Travel In-State Travel Out-Of-State Aid To Organizations & Inc Other Operating Expenditu	ces and ERE ervices dividuals	134.4	62.3 187.3 - 9.7 -	- - - - - - - - -	62.3 187.3 - 9.7 -
Personal Services Employee Related Expend Subtotal Personal Service Professional & Outside Set Travel In-State Travel Out-Of-State Aid To Organizations & Inc Other Operating Expenditut Capital Outlay	ces and ERE ervices dividuals	134.4	62.3 187.3 - 9.7 -	- - - - - - - - -	62.3 187.3 - 9.7 -
Personal Services Employee Related Expend Subtotal Personal Service Professional & Outside Set Travel In-State Travel Out-Of-State Aid To Organizations & Inc Other Operating Expenditut Capital Outlay Capital Equipment	ces and ERE ervices dividuals	134.4	62.3 187.3 - 9.7 -	- - - - - - - - - -	62.3 187.3 - 9.7 -
Personal Services Employee Related Expend Subtotal Personal Service Professional & Outside Service Travel In-State Travel Out-Of-State Aid To Organizations & Incomplete Capital Outlay Capital Outlay Capital Equipment Non-Capital Equipment Transfers-Out	ces and ERE ervices dividuals	134.4	62.3 187.3 - 9.7 -	- - - - - - - - - - -	62.3 187.3 - 9.7 -

Agency: Arizona Departme	nt of Agriculture			
	FY 2024 Actuals	FY 2025 Expenditure Plan	FY 2026 Funding Issue	FY 2026 Total Request
Program: AHA-10-0 Commodity Develo	opment and Promoti	ion		
Sub Program: AHA-10-1 Commodity Develo	opment and Promoti	ion		
Fund: CR2013 Cotton Research a	and Protection Coun	cil Fund		
Non-Appropriated				
Personal Services	1,323.9	1,695.0	<u>-</u>	1,695.0
Employee Related Expenditures	483.9	640.0	-	640.0
Subtotal Personal Services and ERE	1,807.8	2,335.0	-	2,335.0
Professional & Outside Services	5.0	168.8	-	168.8
Travel In-State	3.2	9.0	-	9.0
Travel Out-Of-State	15.9	30.0	-	30.0
Aid To Organizations & Individuals	-	-	-	-
Other Operating Expenditures	1,253.3	1,740.3	-	1,740.3
Capital Outlay	53.3	500.0	-	500.0
Capital Equipment	24.2	227.5	-	227.5
Non-Capital Equipment	29.2	48.5	-	48.5
Transfers-Out	-	-	-	-
Expenditure Categories Total:	3,191.8	5,059.1		5,059.1
Cotton Research and Protection Council Fund Total:	3,191.8	5,059.1	-	5,059.1
Sub Program Total for Select Funds:	3,693.9	5,276.6		5,276.6

Agency: Arizona Depa	rtment of Agriculture			
	FY 2024 Actuals	FY 2025 Expenditure Plan	FY 2026 Funding Issue	FY 2026 Total Request
Program: AHA-11-0 Weights and	Measures			
Fund: AA1000 General Fund	l			
Appropriated				
Personal Services	502.0	622.1	-	622.1
Employee Related Expenditures	221.5	311.0	-	311.0
Subtotal Personal Services and ERE	723.5	933.1	-	933.1
Professional & Outside Services	29.7	-	-	-
Travel In-State	130.4	280.6	-	280.6
Travel Out-Of-State	-	-	-	-
Aid To Organizations & Individuals	-	-	-	-
Other Operating Expenditures	46.3	39.5	-	39.5
Capital Outlay	-	-	-	-
Capital Equipment	-	30.0	-	30.0
Non-Capital Equipment	2.7	37.6	-	37.6
Transfers-Out	-	-	-	-
Expenditure Categories To	otal: 932.6	1,320.8	-	1,320.8
General Fund To	otal: 932.6	1,320.8	-	1,320.8
Fund: AH2050 Pest Manage	ment Trust Fund			
Non-Appropriated				
Personal Services	-	-	-	-
Employee Related Expenditures	<u> </u>		-	
Subtotal Personal Services and ERE	-	-	-	-
Professional & Outside Services	-	-	-	-
Travel In-State	-	-	-	-
Travel Out-Of-State	-	-	-	-
Traver Out-Or-State				_
Aid To Organizations & Individuals	-	-	-	
	- -	-	-	-
Aid To Organizations & Individuals	- - -	- - -	- -	-
Aid To Organizations & Individuals Other Operating Expenditures	- - -	- - -	- - -	- - -
Aid To Organizations & Individuals Other Operating Expenditures Capital Outlay	- - - -	- - - -	- - - -	- - -

Agency:	Arizona Department o	f Agriculture			
		FY 2024 Actuals	FY 2025 Expenditure Plan	FY 2026 Funding Issue	FY 2026 Total Request
Program:	AHA-11-0 Weights and Measure	s			
Fund:	AH2050 Pest Management Tru	st Fund			
	Expenditure Categories Total:		-	-	-
Pest	t Management Trust Fund Total:	-	-	-	-
Fund:	AH2226 Air Quality Fund				
Appropriated	1				
Personal Service		745.9	785.2	_	785.2
Employee Relate	ed Expenditures	339.6	358.5	_	358.5
	nal Services and ERE	1,085.6	1,143.7		1,143.7
Professional & O	utside Services	160.2	275.3	_	275.3
Travel In-State		125.5	-	-	-
Travel Out-Of-Sta	ate	14.2	22.8	_	22.8
Aid To Organizat	ions & Individuals	-	-	-	-
Other Operating	Expenditures	189.4	170.4	-	170.4
Capital Outlay		-	-	-	-
Capital Equipme	nt	-	-	-	-
Non-Capital Equi	ipment	8.5	3.5	-	3.5
Transfers-Out		-	-	-	-
	Expenditure Categories Total:	1,583.3	1,615.7	-	1,615.7
	Air Quality Fund Total:	1,583.3	1,615.7		1,615.7
ı	Program Total for Select Funds:	2,515.9	2,936.5		2,936.5
Sub Program:	AHA-11-1 Weights and Measure	s			
Fund:	AA1000 General Fund				
Appropriated					
Personal Service		502.0	622.1		622.1
Employee Relate		221.5	311.0	-	311.0
	nal Services and ERE	723.5	933.1	<u> </u>	933.1
Captotal I 61301		1 20.0	300.1		333.1

Program: AHA-11-0 Weights and Measures  Sub Program: AHA-11-1 Weights and Measures  Fund: AA1000 General Fund		FY 2025 Expenditure Plan	FY 2026 Funding Issue	FY 2026 Total Request
Sub Program: AHA-11-1 Weights and Measures  Fund: AA1000 General Fund				
Fund: AA1000 General Fund				
Travel In-State	130.4	280.6	-	280.6
Travel Out-Of-State	-	-	-	_
Aid To Organizations & Individuals	-	-	-	_
Other Operating Expenditures	46.3	39.5	-	39.5
Capital Outlay	-	-	-	-
Capital Equipment	-	30.0	-	30.0
Non-Capital Equipment	2.7	37.6	-	37.6
Transfers-Out	-	-	-	-
Expenditure Categories Total:	932.6	1,320.8	-	1,320.8
General Fund Total:	932.6	1,320.8		1,320.8
Fund: AH2050 Pest Management Trus  Non-Appropriated	st Fund			
Personal Services	<u>-</u>	_	_	_
Employee Related Expenditures	_	_	_	_
Subtotal Personal Services and ERE			-	
Professional & Outside Services	_			_
Travel In-State	-	-	-	-
Travel Out-Of-State	-	-	-	_
Aid To Organizations & Individuals	-	-	-	-
Other Operating Expenditures	-	-	-	-
Capital Outlay	-	-	-	-
Capital Equipment	-	-	-	-
Non-Capital Equipment	-	-	-	-
Transfers-Out	-	-	-	-
Expenditure Categories Total:		-	-	-
Pest Management Trust Fund Total:				

Agency: Arizona Department o	f Agriculture			
	FY 2024 Actuals	FY 2025 Expenditure Plan	FY 2026 Funding Issue	FY 2026 Total Request
Program: AHA-11-0 Weights and Measure	s			
Sub Program: AHA-11-1 Weights and Measure	s			
Fund: AH2226 Air Quality Fund				
Appropriated				
Personal Services	745.9	785.2	<del>-</del>	785.2
Employee Related Expenditures	339.6	358.5	-	358.5
Subtotal Personal Services and ERE	1,085.6	1,143.7	-	1,143.7
Professional & Outside Services	160.2	275.3	-	275.3
Travel In-State	125.5	-	-	-
Travel Out-Of-State	14.2	22.8	-	22.8
Aid To Organizations & Individuals	-	-	-	-
Other Operating Expenditures	189.4	170.4	-	170.4
Capital Outlay	-	-	-	-
Capital Equipment	-	-	-	-
Non-Capital Equipment	8.5	3.5	-	3.5
Transfers-Out	-	-	-	-
Expenditure Categories Total:	1,583.3	1,615.7	-	1,615.7
Air Quality Fund Total:	1,583.3	1,615.7		1,615.7
Sub Program Total for Select Funds:	2,515.9	2,936.5		2,936.5

**Arizona Department of Agriculture** Agency: **FY 2025 FY 2024** FY 2026 **FY 2026 Expenditure Actuals Funding Issue Total Request** Plan **Program:** AHA-12-0 Pest Management Fund: AH2000 **Federal Grants Fund Appropriated** Personal Services **Employee Related Expenditures Subtotal Personal Services and ERE** Professional & Outside Services Travel In-State Travel Out-Of-State Aid To Organizations & Individuals Other Operating Expenditures Capital Outlay Capital Equipment Non-Capital Equipment Transfers-Out **Expenditure Categories Total: Non-Appropriated** Personal Services **Employee Related Expenditures Subtotal Personal Services and ERE** Professional & Outside Services Travel In-State 30.0 20.0 20.0 Travel Out-Of-State 2.6 Aid To Organizations & Individuals Other Operating Expenditures 22.5 13.9 13.9 Capital Outlay Capital Equipment Non-Capital Equipment Transfers-Out **Expenditure Categories Total:** 55.1 33.9 33.9 **Federal Grants Fund Total:** 55.1 33.9 33.9

All dollars are presented in thousands (not FTE)

## Program Budget Unit Summary of Expenditure and Budget Request for Selected Funds

Agency: Arizona Department	of Agriculture			
	FY 2024 Actuals	FY 2025 Expenditure Plan	FY 2026 Funding Issue	FY 2026 Total Request
Program: AHA-12-0 Pest Management				
Fund: AH2050 Pest Management Tr	ust Fund			
Non-Appropriated				
Personal Services	813.1	950.0	-	950.0
Employee Related Expenditures	334.8	360.0	-	360.0
Subtotal Personal Services and ERE	1,147.9	1,310.0		1,310.0
Professional & Outside Services	<u> </u>	40.0	_	40.0
Travel In-State	33.0	40.0	-	40.0
Travel Out-Of-State	2.7	3.0	-	3.0
Aid To Organizations & Individuals	-	-	-	-
Other Operating Expenditures	95.3	97.0	-	97.0
Capital Outlay	-	-	_	_
Capital Equipment	-	-	_	-
Non-Capital Equipment	10.3	10.0	_	10.0
Transfers-Out	-	-	-	-
Expenditure Categories Total:	1,289.1	1,500.0		1,500.0
Pest Management Trust Fund Total:	1,289.1	1,500.0		1,500.0
Program Total for Select Funds:	1,344.2	1,533.9		1,533.9
Sub Program: AHA-12-1 Pest Management				
Fund: AH2000 Federal Grants Fund				
Appropriated				
Personal Services	-	-	-	-
Employee Related Expenditures  Subtotal Personal Services and ERE	<del>-</del> -	<u>-</u>		
Professional & Outside Services	<u>-</u>	<u>-</u> _	<u>-</u> _	
Travel In-State	-	-	-	-
Travel Out-Of-State	-	-	-	-
	-	-	-	-
Aid To Organizations & Individuals	-	-	-	-
Other Operating Expenditures	-	-	-	<del>-</del>
Capital Outlay	-	-	-	-

PBU Individual

Date Printed:

9/3/2024 9:52:44 AM

Agency:	Arizona Department o	ot Agriculture			
		FY 2024 Actuals	FY 2025 Expenditure Plan	FY 2026 Funding Issue	FY 2026 Total Request
Program: AHA	-12-0 Pest Management				
Sub Program: AHA	-12-1 Pest Management				
Fund: AH20	000 Federal Grants Fund				
Capital Equipment		-	-	-	-
Non-Capital Equipment		-	-	-	-
Fransfers-Out		-	-	-	-
Expe	enditure Categories Total:		-	-	
Non-Appropriated					
Personal Services	-	-	-	-	-
Employee Related Expe	enditures	-	-	-	-
Subtotal Personal Ser	vices and ERE	-	-	-	
Professional & Outside	Services	-	-	-	
Γravel In-State		30.0	20.0	-	20.0
Γravel Out-Of-State		2.6	-	-	-
Aid To Organizations &	Individuals	-	-	-	-
Other Operating Expend	ditures	22.5	13.9	-	13.9
Capital Outlay		-	-	-	-
Capital Equipment		-	-	-	-
Non-Capital Equipment		-	-	-	
Fransfers-Out		-	-	-	-
Expe	enditure Categories Total:	55.1	33.9	-	33.9
F	ederal Grants Fund Total:	55.1	33.9		33.9
Fund: AH20	050 Pest Management Tro	ust Fund			
Non-Appropriated					
Personal Services		813.1	950.0	-	950.0
Employee Related Expe	enditures	334.8	360.0	_	360.0
Subtotal Personal Ser		1,147.9	1,310.0	_	1,310.0
Professional & Outside		-	40.0	_	40.0
Гravel In-State		33.0	40.0	_	40.0
Travel Out-Of-State		2.7	3.0	-	3.0
Date Printed: 9/3/20	024 9:52:44 AM	PBU Individual	ΔΙΙ	dollars are presented in	thousands (not ETE

Agency:		Arizona Department of	Agriculture			
			FY 2024 Actuals	FY 2025 Expenditure Plan	FY 2026 Funding Issue	FY 2026 Total Request
Program:	AHA-12-0	Pest Management				
Sub Program:	AHA-12-1	Pest Management				
Fund:	AH2050	Pest Management Trus	st Fund			
Aid To Organizat	ions & Individ	duals	-	-	-	-
Other Operating	Expenditures	•	95.3	97.0	-	97.0
Capital Outlay			-	-	-	-
Capital Equipmen	nt		-	-	-	-
Non-Capital Equi	pment		10.3	10.0	-	10.0
Transfers-Out			-	-	-	-
	Expenditu	re Categories Total:	1,289.1	1,500.0		1,500.0
Pest	Manageme	nt Trust Fund Total:	1,289.1	1,500.0		1,500.0
Sub I	Program Tot	al for Select Funds:	1,344.2	1,533.9		1,533.9

Agency: Arizona Department of Agriculture

**Program:** Food Safety and Quality Assurance

Progr	am Summary	FY 2024 Actuals	FY 2025 Expenditure Plan	FY 2026 Funding Issue	FY 2026 Total Request
AHA-1-1	Animal Products Food Safety and Quality Inspection	4,365.3	4,939.3	164.3	5,103.6
AHA-1-2	Fresh Produce Standardization and Inspection	10,919.4	16,434.5	220.0	16,654.5
	Food Safety and Quality Assurance Summary Total:	15,284.6	21,373.8	384.3	21,758.1
Exper	nditure Categories				
FTE	FTE	133.2	133.2	2.0	135.2
6000	Personal Services	7,573.6	7,402.9	124.1	7,527.0
6100	Employee Related Expenditures	2,667.2	3,209.7	56.2	3,265.9
	Subtotal Personal Services and ERE	10,240.7	10,612.6	180.3	10,792.9
6200	Professional & Outside Services	1,835.5	1,611.6	107.7	1,719.3
6500	Travel In-State	636.9	705.5	74.4	779.9
6600	Travel Out-Of-State	46.8	75.5	-	75.5
6800	Aid To Organizations & Individuals	45.0	45.2	-	45.2
7000	Other Operating Expenditures	1,735.7	1,976.1	20.4	1,996.5
8100	Capital Outlay	10.1	5,300.0	-	5,300.0
8400	Capital Equipment	8.6	-	-	-
8500	Non-Capital Equipment	204.8	457.3	1.5	458.8
9100	Transfers-Out	520.4	590.0	-	590.0
-	Expenditure Categories Total:	15,284.6	21,373.8	384.3	21,758.1
Fund	Source				
Appropi	riated Funds				
AA1000	General Fund (Appropriated)	2,017.5	2,194.0	384.3	2,578.3
	Appropriated Funds Total:	2,017.5	2,194.0	384.3	2,578.3
Non-Ap	propriated Funds				
AH2000	Federal Grants Fund (Non-Appropriated)	1,395.5	1,575.7	-	1,575.7
AH2022	State Egg Inspection Fund (Non-Appropriated)	1,831.8	2,160.3	-	2,160.3
AH2113	Arizona Federal-State Inspection Fund (Non-Appropriated)	9,241.2	14,577.6	-	14,577.6
AH2260	Citrus, Fruit and Vegetable Revolving Fund (Non-Appropriated)	254.2	343.1	-	343.1
AH2368	Leafy Green Marketing Committee Fund (Non-Appropriated)	544.4	523.1	-	523.1

Agency:	Arizona Department of Agriculture
Program:	Food Safety and Quality Assurance

	FY 2024 Actuals	FY 2025 Expenditure Plan	FY 2026 Funding Issue	FY 2026 Total Request
Non-Appropriated Funds				
Non-Appropriated Funds Total:	13,267.1	19,179.8		19,179.8
Food Safety and Quality Assurance Summary Total:	15,284.6	21,373.8	384.3	21,758.1

Agency: Arizona Department of Agriculture

Program: Non-Food Product Quality Assurance

Prog	ram Summary	FY 2024 Actuals	FY 2025 Expenditure Plan	FY 2026 Funding Issue	FY 2026 Total Request
AHA-2-1	Non-Food Product Quality Assurance	894.7	1,381.2	_	1,381.2
ı	Non-Food Product Quality Assurance Summary Total:	894.7	1,381.2	-	1,381.2
Expe	nditure Categories				
FTE	FTE	14.8	14.8	-	14.8
6000	Personal Services	455.9	740.8	-	740.8
6100	Employee Related Expenditures	190.6	309.7	-	309.7
	Subtotal Personal Services and ERE	646.6	1,050.5	-	1,050.5
6200	Professional & Outside Services	70.8	140.0	-	140.0
6500	Travel In-State	16.5	28.6	-	28.6
6600	Travel Out-Of-State	11.3	3.1	-	3.1
6800	Aid To Organizations & Individuals	-	-	-	-
7000	Other Operating Expenditures	149.5	145.8	-	145.8
8100	Capital Outlay	-	-	-	-
8400	Capital Equipment	-	11.6	-	11.6
8500	Non-Capital Equipment	-	1.6	-	1.6
9100	Transfers-Out	-	-	-	-
	Expenditure Categories Total:	894.7	1,381.2		1,381.2
	Source ppropriated Funds				
AH2012	Commercial Feed Fund (Non- Appropriated)	246.1	374.5	-	374.5
AH2051	Pesticide Fund (Non-Appropriated)	334.6	504.1	-	504.1
AH2064	Seed Law Fund (Non-Appropriated)	79.4	127.5	-	127.5
AH2081	Fertilizer Materials Fund (Non- Appropriated)	208.6	345.1	-	345.1
AH3011	Agriculture Designated/Donations Fund (Non-Appropriated)	25.9	30.0	-	30.0
	Non-Appropriated Funds Total:	894.7	1,381.2		1,381.2
	Non-Food Product Quality Assurance Summary Total:	894.7	1,381.2	-	1,381.2

Agency: Arizona Department of Agriculture

Program: Animal Disease, Ownership and Welfare Protection

Progra	am Summary	FY 2024 Actuals	FY 2025 Expenditure Plan	FY 2026 Funding Issue	FY 2026 Total Request
AHA-3-1	Animal Disease, Ownership and Welfare Protection	3,892.0	3,464.0	702.9	4,166.9
AHA-3-2	SLI Animal Damage Control	65.0	65.0	<del>-</del>	65.0
AHA-3-3	SLI Nuclear Emergency Management	309.0	308.6	<u>-</u>	308.6
	Animal Disease, Ownership and Welfare Protection Summary Total:	4,266.0	3,837.6	702.9	4,540.5
Expen	nditure Categories				
FTE	FTE	29.0	29.0	4.0	33.0
6000	Personal Services	1,797.5	1,670.8	182.8	1,853.6
6100	Employee Related Expenditures	682.4	741.5	97.3	838.8
	Subtotal Personal Services and ERE	2,479.8	2,412.3	280.1	2,692.4
6200	Professional & Outside Services	140.0	113.7	-	113.7
6500	Travel In-State	633.4	578.5	260.0	838.5
6600	Travel Out-Of-State	28.1	57.9	-	57.9
6800	Aid To Organizations & Individuals	-	25.0	-	25.0
7000	Other Operating Expenditures	883.3	613.2	77.2	690.4
8100	Capital Outlay	-	-	-	-
8400	Capital Equipment	86.2	10.0	60.0	70.0
8500	Non-Capital Equipment	5.2	17.0	25.6	42.6
9100	Transfers-Out	9.9	10.0	-	10.0
	Expenditure Categories Total:	4,266.0	3,837.6	702.9	4,540.5
	Source riated Funds				
AA1000	General Fund (Appropriated)	3,314.4	2,876.7	702.9	3,579.6
AH2138	Nuclear Emergency Management Fund (Appropriated)	309.0	308.6	-	308.6
Non-App	Appropriated Funds Total: propriated Funds	3,623.3	3,185.3	702.9	3,888.2
AH2000	Federal Grants Fund (Non-Appropriated)	211.6	170.0	-	170.0
AH2012	Commercial Feed Fund (Non- Appropriated)	10.4	50.0	-	50.0
AH2065	Livestock Custody Fund (Non- Appropriated)	5.4	40.0	-	40.0
AH2083	Beef Council Fund (Non-Appropriated)	410.3	350.0	-	350.0

Agency:	Arizona Department of Agriculture
Program:	Animal Disease, Ownership and Welfare Protection

		FY 2024 Actuals	FY 2025 Expenditure Plan	FY 2026 Funding Issue	FY 2026 Total Request
Non-App	propriated Funds				
AH2297	Aquaculture Fund (Non-Appropriated)	4.0	15.0	-	15.0
AH2298	Arizona Protected Native Plant Fund (Non-Appropriated)	-	-	-	-
AH3011	Agriculture Designated/Donations Fund (Non-Appropriated)	1.1	27.3	-	27.3
	Non-Appropriated Funds Total:	642.6	652.3	-	652.3
	Animal Disease, Ownership and Welfare Protection Summary Total:	4,266.0	3,837.6	702.9	4,540.5

Agency: Arizona Department of Agriculture

Program: Pest Exclusion and Export Services

Progra	am Summary	FY 2024 Actuals	FY 2025 Expenditure Plan	FY 2026 Funding Issue	FY 2026 Total Request
AHA-4-1	Pest Exclusion and Export Services	5,307.0	5,258.1		5,258.1
AHA-4-2	SLI Red Imported Fire Ant	23.2	23.2	-	23.2
	Pest Exclusion and Export Services Summary Total:	5,330.2	5,281.3	-	5,281.3
Expen	nditure Categories				
FTE	FTE	51.5	51.5	-	51.5
6000	Personal Services	2,733.6	2,815.2	-	2,815.2
6100	Employee Related Expenditures	1,163.9	1,198.7	-	1,198.7
	Subtotal Personal Services and ERE	3,897.5	4,013.9	-	4,013.9
6200	Professional & Outside Services	101.8	176.0	-	176.0
6500	Travel In-State	546.8	474.1	-	474.1
6600	Travel Out-Of-State	8.3	20.2	-	20.2
6800	Aid To Organizations & Individuals	-	-	-	-
7000	Other Operating Expenditures	732.4	590.1	-	590.1
8100	Capital Outlay	-	-	-	-
8400	Capital Equipment	-	6.0	-	6.0
8500	Non-Capital Equipment	43.4	1.0	-	1.0
9100	Transfers-Out	-	-	-	-
	Expenditure Categories Total:	5,330.2	5,281.3		5,281.3
Fund	Source				
Appropr	iated Funds				
AA1000	General Fund (Appropriated)	4,150.5	3,943.6	-	3,943.6
Non-App	Appropriated Funds Total: propriated Funds	4,150.5	3,943.6	-	3,943.6
AH2000	Federal Grants Fund (Non-Appropriated)	846.5	986.4	_	986.4
AH2054	Dangerous Plants, Pests and Diseases Fund (Non-Appropriated)	56.6	114.2	-	114.2
AH2372	Industrial Hemp Trust Fund (Non- Appropriated)	272.4	231.7	-	231.7
AH3011	Agriculture Designated/Donations Fund (Non-Appropriated)	4.2	5.4	-	5.4
	Non-Appropriated Funds Total:	1,179.7	1,337.7		1,337.7
	Pest Exclusion and Export Services Summary Total:	5,330.2	5,281.3	-	5,281.3

Agency: Arizona Department of Agriculture

Program: Native Plant and Cultural Resources Protection

Progr	ram Summary	FY 2024 Actuals	FY 2025 Expenditure Plan	FY 2026 Funding Issue	FY 2026 Total Request
AHA-5-1	Native Plant and Cultural Resources Protection	195.8	234.6	-	234.6
N	lative Plant and Cultural Resources Protection Summary Total:	195.8	234.6	-	234.6
Exper	nditure Categories				
FTE	FTE	0.1	0.1	-	0.1
6000	Personal Services	7.7	8.6	-	8.6
6100	Employee Related Expenditures	3.6	3.7	-	3.7
	Subtotal Personal Services and ERE	11.3	12.3	-	12.3
6200	Professional & Outside Services	141.8	187.8	-	187.8
6500	Travel In-State	15.3	18.0	-	18.0
6600	Travel Out-Of-State	-	-	-	-
6800	Aid To Organizations & Individuals	-	-	-	-
7000	Other Operating Expenditures	2.2	10.0	-	10.0
8100	Capital Outlay	-	-	-	-
8400	Capital Equipment	-	-	-	-
8500	Non-Capital Equipment	-	-	-	-
9100	Transfers-Out	25.1	6.5	-	6.5
	Expenditure Categories Total:	195.8	234.6		234.6
Fund	Source				
Non-Ap	propriated Funds				
AH2000	Federal Grants Fund (Non-Appropriated)	178.2	206.6	-	206.6
AH2298	Arizona Protected Native Plant Fund (Non- Appropriated)	17.6	28.0	<u>-</u>	28.0
	Non-Appropriated Funds Total:	195.8	234.6	-	234.6
	Native Plant and Cultural Resources Protection Summary Total:	195.8	234.6	-	234.6

Agency: Arizona Department of Agriculture

Program: Pesticide Compliance and Worker Safety

Progra	am Summary	FY 2024 Actuals	FY 2025 Expenditure Plan	FY 2026 Funding Issue	FY 2026 Total Request
AHA-6-1	Pesticide Compliance and Worker Safety	710.9	722.5		722.5
	Pesticide Compliance and Worker Safety Summary Total:	710.9	722.5	-	722.5
Expen	nditure Categories				
FTE	FTE	6.5	6.5	-	6.5
6000	Personal Services	404.5	381.7	-	381.7
6100	Employee Related Expenditures	177.1	159.5	-	159.5
	Subtotal Personal Services and ERE	581.6	541.2	-	541.2
6200	Professional & Outside Services	-	-	-	-
6500	Travel In-State	30.0	35.9	-	35.9
6600	Travel Out-Of-State	(1.4)	-	-	-
6800	Aid To Organizations & Individuals	-	-	-	-
7000	Other Operating Expenditures	76.3	80.2	-	80.2
8100	Capital Outlay	-	-	-	-
8400	Capital Equipment	-	0.5	-	0.5
8500	Non-Capital Equipment	5.4	0.5	-	0.5
9100	Transfers-Out	18.9	64.2	-	64.2
	Expenditure Categories Total:	710.9	722.5	-	722.5
Fund	Source				
Appropr	iated Funds				
AA1000	General Fund (Appropriated)	411.1	335.5	-	335.5
Non-App	Appropriated Funds Total: propriated Funds	411.1	335.5	-	335.5
AH2000	Federal Grants Fund (Non-Appropriated)	299.8	387.0	_	387.0
	Non-Appropriated Funds Total:	299.8	387.0		387.0
	Pesticide Compliance and Worker Safety Summary Total:	710.9	722.5	-	722.5

Agency: Arizona Department of Agriculture

Program: Administrative Services

Administrative Services Summary Total:	Progra	am Summary	FY 2024 Actuals	FY 2025 Expenditure Plan	FY 2026 Funding Issue	FY 2026 Total Request
Administrative Services Summary Total:	AHA-7-1	Administrative Services	4.164.2	3.258.1	5.208.3	8,466.4
FTE         FTE         T8.2         78.2         4.0           6000         Personal Services         1,867.4         1,835.2         299.0         2,6100           Employee Related Expenditures         651.6         677.8         124.3           Subtotal Personal Services and ERE         2,519.1         2,513.0         423.3         2,620           6200         Professional & Outside Services         498.5         116.5         242.7           6500         Travel In-State         410.4         5.0         -           6600         Travel Out-Of-State         6.8         5.0         -           6800         Aid To Organizations & Individuals         -         -         -           7000         Other Operating Expenditures         696.6         533.6         4,542.3         5,810           8100         Capital Outlay         -         -         -         -           8400         Capital Equipment         6.2         -         -           8500         Non-Capital Equipment         17.8         85.0         -           9100         Transfers-Out         8.8         -         -           Appropriated Funds         4,164.2         3,258.1         5,208.3		Administrative Services Summary Total:		-	· ———	8,466.4
FTE         FTE         T8.2         78.2         4.0           6000         Personal Services         1,867.4         1,835.2         299.0         2,6100           Employee Related Expenditures         651.6         677.8         124.3           Subtotal Personal Services and ERE         2,519.1         2,513.0         423.3         2,620           6200         Professional & Outside Services         498.5         116.5         242.7           6500         Travel In-State         410.4         5.0         -           6600         Travel Out-Of-State         6.8         5.0         -           6800         Aid To Organizations & Individuals         -         -         -           7000         Other Operating Expenditures         696.6         533.6         4,542.3         5,810           8100         Capital Outlay         -         -         -         -           8400         Capital Equipment         6.2         -         -           8500         Non-Capital Equipment         17.8         85.0         -           9100         Transfers-Out         8.8         -         -           Appropriated Funds         4,164.2         3,258.1         5,208.3	Evner	nditure Categories				
1,867.4   1,835.2   299.0   2,6100   Employee Related Expenditures   651.6   677.8   124.3   2,519.1   2,513.0   423.3   2,6200   Professional & Outside Services   498.5   116.5   242.7   6500   Travel In-State   410.4   5.0   - 6600   Travel Out-Of-State   6.8   5.0   - 6800   Aid To Organizations & Individuals   -						
Subtotal Personal Services and ERE   2,519.1   2,513.0   423.3   2,510.0   2,513.0   423.3   2,510.0   2,513.0   423.3   2,510.0   2,513.0   423.3   2,510.0   2,513.0   423.3   2,510.0   2,513.0   423.3   2,510.0   2,513.0   423.3   2,510.0   2,513.0   423.3   2,510.0   2,513.0   423.3   2,510.0   2,513.0   2,513.0   423.3   2,513.0	FTE	FTE	78.2	78.2	4.0	82.2
Subtotal Personal Services and ERE   2,519.1   2,513.0   423.3   2,6200   Professional & Outside Services   498.5   116.5   242.7	6000	Personal Services	1,867.4	1,835.2	299.0	2,134.2
6200       Professional & Outside Services       498.5       116.5       242.7         6500       Travel In-State       410.4       5.0       -         6600       Travel Out-Of-State       6.8       5.0       -         6800       Aid To Organizations & Individuals       -       -       -         7000       Other Operating Expenditures       696.6       533.6       4,542.3       5         8100       Capital Outlay       -       -       -       -         8400       Capital Equipment       6.2       -       -       -         8500       Non-Capital Equipment       17.8       85.0       -       -         9100       Transfers-Out       8.8       -       -       -         Expenditure Categories Total:       4,164.2       3,258.1       5,208.3       8,         Fund Source         Appropriated Funds         AA1000 General Fund (Appropriated)       3,359.3       1,922.1       5,208.3       7,         Appropriated Funds         Agriculture Designated/Donations Fund (Non-Appropriated)       540.7       1,230.0       -       1,440.0         Indirect Cost Recove	6100	Employee Related Expenditures	651.6	677.8	124.3	802.1
Travel In-State		Subtotal Personal Services and ERE	2,519.1	2,513.0	423.3	2,936.3
6600       Travel Out-Of-State       6.8       5.0       -         6800       Aid To Organizations & Individuals       -       -       -         7000       Other Operating Expenditures       696.6       533.6       4,542.3       5,8100         8100       Capital Outlay       -       -       -         8400       Capital Equipment       6.2       -       -         8500       Non-Capital Equipment       17.8       85.0       -         9100       Transfers-Out       8.8       -       -         Expenditure Categories Total:       4,164.2       3,258.1       5,208.3       8,8         Fund Source         Appropriated Funds         AA1000 General Fund (Appropriated)       3,359.3       1,922.1       5,208.3       7,8         Appropriated Funds Total:       3,359.3       1,922.1       5,208.3       7,7         Non-Appropriated Funds         Agriculture Designated/Donations Fund (Non-Appropriated)       540.7       1,230.0       -       1,440.0         Indirect Cost Recovery Fund (Non-Appropriated)       264.2       106.0       -       -	6200	Professional & Outside Services	498.5	116.5	242.7	359.2
6800         Aid To Organizations & Individuals         -         -         -           7000         Other Operating Expenditures         696.6         533.6         4,542.3         5,8100           8100         Capital Outlay         -         -         -         -           8400         Capital Equipment         6.2         -         -         -           8500         Non-Capital Equipment         17.8         85.0         -         -           9100         Transfers-Out         8.8         -         -         -           Expenditure Categories Total:         4,164.2         3,258.1         5,208.3         8,           Fund Source           Appropriated Funds           Appropriated Funds           Appropriated Funds Total:         3,359.3         1,922.1         5,208.3         7,           Non-Appropriated Funds           Appropriated Funds         540.7         1,230.0         -         1,           AH3011         (Non-Appropriated)         1,06.0         -         -           Indirect Cost Recovery Fund (Non-Appropriated)         264.2         106.0         -	6500	Travel In-State	410.4	5.0	-	5.0
7000         Other Operating Expenditures         696.6         533.6         4,542.3         5,8100           8100         Capital Outlay         -         -         -           8400         Capital Equipment         6.2         -         -           8500         Non-Capital Equipment         17.8         85.0         -           9100         Transfers-Out         8.8         -         -           Expenditure Categories Total:         4,164.2         3,258.1         5,208.3         8,           Fund Source           Appropriated Funds           AA1000         General Fund (Appropriated)         3,359.3         1,922.1         5,208.3         7,           Non-Appropriated Funds           Appropriated Funds         540.7         1,230.0         -         1,           AH3011         (Non-Appropriated)         540.7         1,230.0         -         1,           AH9000         Appropriated)         264.2         106.0         -	6600	Travel Out-Of-State	6.8	5.0	-	5.0
### Results   Page 2014   Page	6800	Aid To Organizations & Individuals	-	-	-	-
8400       Capital Equipment       6.2       -       -         8500       Non-Capital Equipment       17.8       85.0       -         9100       Transfers-Out       8.8       -       -         Expenditure Categories Total:       4,164.2       3,258.1       5,208.3       8,         Fund Source         Appropriated Funds         AA1000 General Fund (Appropriated)       3,359.3       1,922.1       5,208.3       7,         Non-Appropriated Funds         Agriculture Designated/Donations Fund       540.7       1,230.0       -       1,         AH3011 (Non-Appropriated)       Indirect Cost Recovery Fund (Non-Appropriated)       264.2       106.0       -         AH9000 Appropriated)       -       264.2       106.0       -	7000	Other Operating Expenditures	696.6	533.6	4,542.3	5,075.9
Stool   Non-Capital Equipment   17.8   85.0   -	8100	Capital Outlay	-	-	-	-
### Expenditure Categories Total: 4,164.2 3,258.1 5,208.3 8,	8400	Capital Equipment	6.2	-	-	-
Expenditure Categories Total: 4,164.2 3,258.1 5,208.3 8,	8500	Non-Capital Equipment	17.8	85.0	-	85.0
Fund Source         Appropriated Funds         AA1000 General Fund (Appropriated)       3,359.3       1,922.1       5,208.3       7,208.3         Appropriated Funds         Agriculture Designated/Donations Fund       540.7       1,230.0       -       1,430.1         AH3011 (Non-Appropriated)       Indirect Cost Recovery Fund (Non-Appropriated)       264.2       106.0       -         AH9000 Appropriated)       -       -       -       -	9100	Transfers-Out	8.8	-	-	-
Appropriated Funds         AA1000 General Fund (Appropriated)       3,359.3       1,922.1       5,208.3       7,300.0         Appropriated Funds         Agriculture Designated/Donations Fund       540.7       1,230.0       -       1,430.1         AH3011 (Non-Appropriated)       Indirect Cost Recovery Fund (Non-Appropriated)       264.2       106.0       -         AH9000 Appropriated)       -       -       -       -		Expenditure Categories Total:	4,164.2	3,258.1	5,208.3	8,466.4
Appropriated Funds Total: 3,359.3 1,922.1 5,208.3 7,  Non-Appropriated Funds  Agriculture Designated/Donations Fund 540.7 1,230.0 - 1,  AH3011 (Non-Appropriated)  Indirect Cost Recovery Fund (Non-Appropriated)  Appropriated)  Appropriated)						
Agriculture Designated/Donations Fund 540.7 1,230.0 - 1,43011 (Non-Appropriated)  Indirect Cost Recovery Fund (Non-Appropriated)  AH9000 Appropriated)	AA1000	General Fund (Appropriated)	3,359.3	1,922.1	5,208.3	7,130.4
Agriculture Designated/Donations Fund 540.7 1,230.0 - 1,  AH3011 (Non-Appropriated)  Indirect Cost Recovery Fund (Non- 264.2 106.0 - Appropriated)	Non-Apr	** *	3,359.3	1,922.1	5,208.3	7,130.4
AH9000 Appropriated)		Agriculture Designated/Donations Fund	540.7	1,230.0	-	1,230.0
Non-Appropriated Funds Total: 804.8 1,336.0 - 1,	AH9000	· · · · · · · · · · · · · · · · · · ·	264.2	106.0	-	106.0
		Non-Appropriated Funds Total:	804.8	1,336.0	-	1,336.0
Administrative Services Summary Total: 4,164.2 3,258.1 5,208.3 8,		Administrative Services Summary Total:	4,164.2	3,258.1	5,208.3	8,466.4

Agency: Arizona Department of Agriculture

Program: State Agricultural Laboratory

Progra	am Summary	FY 2024 Actuals	FY 2025 Expenditure Plan	FY 2026 Funding Issue	FY 2026 Total Request
AHA-8-1	State Agricultural Laboratory	2,232.5	3,338.9	127.0	3,465.9
	State Agricultural Laboratory Summary Total:	2,232.5	3,338.9	127.0	3,465.9
Exper	nditure Categories				
FTE	FTE	13.0	13.0	1.0	14.0
6000	Personal Services	944.2	939.7	74.0	1,013.7
6100	Employee Related Expenditures	365.6	392.9	30.9	423.8
	Subtotal Personal Services and ERE	1,309.8	1,332.6	104.9	1,437.5
6200	Professional & Outside Services	45.9	4.0		4.0
6500	Travel In-State	8.3	7.0	-	7.0
6600	Travel Out-Of-State	11.1	2.5	-	2.5
6800	Aid To Organizations & Individuals	-	-	-	-
7000	Other Operating Expenditures	762.2	917.8	22.1	939.9
8100	Capital Outlay	-	-	-	-
8400	Capital Equipment	90.1	1,075.0	-	1,075.0
8500	Non-Capital Equipment	5.1	-	-	-
9100	Transfers-Out	-	-	-	-
	Expenditure Categories Total:	2,232.5	3,338.9	127.0	3,465.9
	Source riated Funds				
AA1000	General Fund (Appropriated)	1,837.2	1,746.9	127.0	1,873.9
Non-App	Appropriated Funds Total: propriated Funds	1,837.2	1,746.9	127.0	1,873.9
AH2012	Commercial Feed Fund (Non- Appropriated)	37.9	540.0	-	540.0
AH2051	Pesticide Fund (Non-Appropriated)	60.3	530.0	_	530.0
AH2081	Fertilizer Materials Fund (Non- Appropriated)	161.8	435.0	-	435.0
AH3011	Agriculture Designated/Donations Fund (Non-Appropriated)	135.3	87.0	-	87.0
	Non-Appropriated Funds Total:	395.4	1,592.0		1,592.0
	State Agricultural Laboratory Summary Total:	2,232.5	3,338.9	127.0	3,465.9

Agency: Arizona Department of Agriculture

Program: Agricultural Consultation and Training

Progra	am Summary	FY 2024 Actuals	FY 2025 Expenditure Plan	FY 2026 Funding Issue	FY 2026 Total Request
AHA-9-1	Agricultural Consultation and Training	3,075.1	8,257.3		8,257.3
AHA-9-2	SLI Agricultural Consultation and Training	133.5	135.7		135.7
AI IA-9-2	SLI Agricultural Employment Relations	23.3	23.3		23.3
AHA-9-3	Board	25.5	20.0	_	20.0
AHA-9-4	Commodity Councils and Board and Commission Support	259.5	300.0	-	300.0
Ag	ricultural Consultation and Training Summary Total:	3,491.4	8,716.3	-	8,716.3
Exper	nditure Categories				
FTE	FTE	8.8	8.8	-	8.8
6000	Personal Services	507.9	572.1	-	572.1
6100	Employee Related Expenditures	217.0	258.2	-	258.2
	Subtotal Personal Services and ERE	724.9	830.3	-	830.3
6200	Professional & Outside Services	150.9	319.2	-	319.2
6500	Travel In-State	24.1	49.3	-	49.3
6600	Travel Out-Of-State	6.6	12.5	-	12.5
6800	Aid To Organizations & Individuals	2,185.3	6,969.4	-	6,969.4
7000	Other Operating Expenditures	157.6	281.1	-	281.1
8100	Capital Outlay	-	-	-	-
8400	Capital Equipment	-	-	-	-
8500	Non-Capital Equipment	8.7	17.1	-	17.1
9100	Transfers-Out	233.4	237.4	-	237.4
	Expenditure Categories Total:	3,491.4	8,716.3		8,716.3
	Source riated Funds				
AA1000	General Fund (Appropriated)	298.2	300.2	<u> </u>	300.2
Non-App	Appropriated Funds Total: propriated Funds	298.2	300.2	- <u>-</u>	300.2
AH1239	Agricultural Consulting and Training Fund (Non-Appropriated)	0.0	4.4	-	4.4
AH2000	Federal Grants Fund (Non-Appropriated)	2,484.3	4,452.0	-	4,452.0
AH2201	Arizona Grain Research Fund (Non- Appropriated)	112.1	96.0	-	96.0
AH2259	Iceberg Lettuce Fund (Non-Appropriated)	69.0	75.0	-	75.0

Agency:	Arizona Department of Agriculture	
Program:	Agricultural Consultation and Training	

		FY 2024 Actuals	FY 2025 Expenditure Plan	FY 2026 Funding Issue	FY 2026 Total Request
Non-App	propriated Funds				<del></del>
AH2299	Arizona Citrus Research Council Fund (Non-Appropriated)	36.7	80.0	-	80.0
AH2374	Livestock Operator Fire and Flood Assistance Fund (Non-Appropriated)	134.3	3,174.0	-	3,174.0
AH2378	Livestock and Crop Conservation Fund (Non-Appropriated)	2.5	112.1	-	112.1
AH2436	Agriculture Administrative Support Fund (Non-Appropriated)	41.7	49.0	-	49.0
AH3011	Agriculture Designated/Donations Fund (Non-Appropriated)	312.6	373.6	-	373.6
	Non-Appropriated Funds Total:	3,193.1	8,416.1	-	8,416.1
	Agricultural Consultation and Training Summary Total:	3,491.4	8,716.3	-	8,716.3

Agency: Arizona Department of Agriculture		
Program:	Commodity Development and Promotion	

Program Summary		FY 2024 Actuals	FY 2025 Expenditure Plan	FY 2026 Funding Issue	FY 2026 Total Request
AHA-10-1	Commodity Development and Promotion	3,693.9	5,276.6	·	5,276.6
	Commodity Development and Promotion Summary Total:	3,693.9	5,276.6	-	5,276.6
Expen	diture Categories				
FTE	FTE	30.0	31.5	-	31.5
6000	Personal Services	1,686.5	1,820.0	-	1,820.0
6100	Employee Related Expenditures	618.4	702.3	-	702.3
	Subtotal Personal Services and ERE	2,304.9	2,522.3	-	2,522.3
6200	Professional & Outside Services	5.0	168.8	-	168.8
6500	Travel In-State	3.2	18.7	-	18.7
6600	Travel Out-Of-State	15.9	30.0	-	30.0
6800	Aid To Organizations & Individuals	-	-	-	-
7000	Other Operating Expenditures	1,258.3	1,760.8	-	1,760.8
8100	Capital Outlay	53.3	500.0	-	500.0
8400	Capital Equipment	24.2	227.5	-	227.5
8500	Non-Capital Equipment	29.2	48.5	-	48.5
9100	Transfers-Out	-	-	-	-
	Expenditure Categories Total:	3,693.9	5,276.6		5,276.6
Fund S	Source				
Non-App	ropriated Funds				
AH2458	Commodity Promotion Fund (Non-Appropriated)	5.0	5.0	-	5.0
CR2000	Federal Grants Fund (Non-Appropriated)	497.1	212.5	-	212.5
CR2013	Cotton Research and Protection Council Fund (Non-Appropriated)	3,191.8	5,059.1	-	5,059.1
	Non-Appropriated Funds Total:	3,693.9	5,276.6	-	5,276.6
	Commodity Development and Promotion Summary Total:	3,693.9	5,276.6	-	5,276.6

#### **Program Summary of Expenditure and Budget Request**

Agency: Arizona Department of Agriculture

Program: Weights and Measures

Progra	am Summary	FY 2024 Actuals	FY 2025 Expenditure Plan	FY 2026 Funding Issue	FY 2026 Total Request
AHA-11-1	Weights and Measures	2,515.9	2,936.5	-	2,936.5
	Weights and Measures Summary Total:	2,515.9	2,936.5	-	2,936.5
Expen	diture Categories				
FTE	FTE	28.2	28.2	-	28.2
6000	Personal Services	1,247.9	1,407.3	-	1,407.3
6100	Employee Related Expenditures	561.1	669.5	-	669.5
	Subtotal Personal Services and ERE	1,809.0	2,076.8	-	2,076.8
6200	Professional & Outside Services	189.8	275.3	-	275.3
6500	Travel In-State	255.9	280.6	-	280.6
6600	Travel Out-Of-State	14.2	22.8	-	22.8
6800	Aid To Organizations & Individuals	-	-	-	-
7000	Other Operating Expenditures	235.6	209.9	-	209.9
8100	Capital Outlay	-	-	-	-
8400	Capital Equipment	-	30.0	-	30.0
8500	Non-Capital Equipment	11.3	41.1	-	41.1
9100	Transfers-Out	-	-	-	-
	Expenditure Categories Total:	2,515.9	2,936.5		2,936.5
	Source lated Funds				
AA1000	General Fund (Appropriated)	932.6	1,320.8	-	1,320.8
AH2226	Air Quality Fund (Appropriated)	1,583.3	1,615.7	-	1,615.7
Non-App	Appropriated Funds Total: propriated Funds	2,515.9	2,936.5	-	2,936.5
AH2050	Pest Management Trust Fund (Non- Appropriated)	-	-	-	-
	Non-Appropriated Funds Total:	-	-	-	-
	Weights and Measures Summary Total:	2,515.9	2,936.5	-	2,936.5

#### **Program Summary of Expenditure and Budget Request**

Agency: Arizona Department of Agriculture

Program: Pest Management

Progra	am Summary	FY 2024 Actuals	FY 2025 Expenditure Plan	FY 2026 Funding Issue	FY 2026 Total Request
AHA-12-1	Pest Management	1,344.2	1,533.9	<u> </u>	1,533.9
	Pest Management Summary Total:	1,344.2	1,533.9	-	1,533.9
Expen	diture Categories				
FTE	FTE	19.5	19.5	-	19.5
6000	Personal Services	813.1	950.0	-	950.0
6100	Employee Related Expenditures	334.8	360.0	-	360.0
	Subtotal Personal Services and ERE	1,147.9	1,310.0	-	1,310.0
6200	Professional & Outside Services	-	40.0	-	40.0
6500	Travel In-State	63.0	60.0	-	60.0
6600	Travel Out-Of-State	5.3	3.0	-	3.0
6800	Aid To Organizations & Individuals	-	-	-	-
7000	Other Operating Expenditures	117.7	110.9	-	110.9
8100	Capital Outlay	-	-	-	-
8400	Capital Equipment	-	-	-	-
8500	Non-Capital Equipment	10.3	10.0	-	10.0
9100	Transfers-Out	-	-	-	-
	Expenditure Categories Total:	1,344.2	1,533.9		1,533.9
Fund 9	Source				
Appropri	iated Funds				
AH2000	Federal Grants Fund (Appropriated)	-	-	-	-
Non-App	Appropriated Funds Total: Non-Appropriated Funds		-	-	-
AH2000	Federal Grants Fund (Non-Appropriated)	55.1	33.9	-	33.9
AH2050	Pest Management Trust Fund (Non-Appropriated)	1,289.1	1,500.0	-	1,500.0
	Non-Appropriated Funds Total:	1,344.2	1,533.9		1,533.9
	Pest Management Summary Total:	1,344.2	1,533.9		1,533.9

Agency:		Arizona Department of Agriculture
Program:		Food Safety and Quality Assurance
Fund:	AA1000	General Fund (Appropriated)

Progr	am Expenditures	FY 2024 Actuals	FY 2025 Expenditure Plan	FY 2026 Funding Issue	FY 2026 Total Request
AHA-1-1	Animal Products Food Safety and Quality Inspection	2,017.5	2,194.0	164.3	2,358.3
AHA-1-2	Fresh Produce Standardization and Inspection	-	-	220.0	220.0
	General Fund (Appropriated) Summary Total:	2,017.5	2,194.0	384.3	2,578.3
Appro	priated Funding				
6000	Personal Services	1,099.0	1,193.1	124.1	1,317.2
6100	Employee Related Expenditures	467.0	562.0	56.2	618.2
	Subtotal Personal Services and ERE	1,566.0	1,755.1	180.3	1,935.4
6200	Professional & Outside Services	-	-	107.7	107.7
6500	Travel In-State	277.2	284.0	74.4	358.4
6600	Travel Out-Of-State	6.9	10.0	-	10.0
6800	Aid To Organizations & Individuals	-	-	-	-
7000	Other Operating Expenditures	165.6	144.9	20.4	165.3
8100	Capital Outlay	_	_	_	-
8400	Capital Equipment	_	_	_	-
8500	Non-Capital Equipment	1.8	-	1.5	1.5
9100	Transfers-Out	-	-	-	-
	Expenditure Categories Total:	2,017.5	2,194.0	384.3	2,578.3
	Fund AA1000 - A Total:	2,017.5	2,194.0	384.3	2,578.3

Agency:		Arizona Department of Agriculture
Program:		Food Safety and Quality Assurance
Fund:	AH2000	Federal Grants Fund (Non-Appropriated)

Progr	Program Expenditures		FY 2025 Expenditure Plan	FY 2026 Funding Issue	FY 2026 Total Request
AHA-1-1	Animal Products Food Safety and Quality Inspection	515.9	585.0	-	585.0
AHA-1-2	Fresh Produce Standardization and Inspection	879.6	990.7	-	990.7
	Federal Grants Fund (Non-Appropriated) Summary Total:	1,395.5	1,575.7	-	1,575.7
Non-A	Appropriated Funding				
6000	Personal Services	401.3	466.1	-	466.1
6100	Employee Related Expenditures	169.2	238.0	-	238.0
	Subtotal Personal Services and ERE	570.5	704.1	-	704.1
6200	Professional & Outside Services	147.2	61.2	-	61.2
6500	Travel In-State	36.0	63.2	-	63.2
6600	Travel Out-Of-State	6.8	5.5	-	5.5
6800	Aid To Organizations & Individuals	45.0	45.2	-	45.2
7000	Other Operating Expenditures	67.3	106.5	-	106.5
8100	Capital Outlay	-	-	-	-
8400	Capital Equipment	-	-	-	-
8500	Non-Capital Equipment	2.4	-	-	-
9100	Transfers-Out	520.4	590.0	-	590.0
	Expenditure Categories Total:	1,395.5	1,575.7	-	1,575.7
	Fund AH2000 - N Total:	1,395.5	1,575.7	-	1,575.7

Agency:		Arizona Department of Agriculture
Program:		Food Safety and Quality Assurance
Fund:	AH2022	State Egg Inspection Fund (Non-Appropriated)

Progr	am Expenditures	FY 2024 Actuals	FY 2025 Expenditure Plan	FY 2026 Funding Issue	FY 2026 Total Request
AHA-1-1	Animal Products Food Safety and Quality Inspection	1,831.8	2,160.3	-	2,160.3
;	State Egg Inspection Fund (Non-Appropriated) Summary Total:	1,831.8	2,160.3	-	2,160.3
Non-A	Appropriated Funding				
6000	Personal Services	1,161.8	1,280.0	-	1,280.0
6100	Employee Related Expenditures	443.5	502.0	-	502.0
	Subtotal Personal Services and ERE	1,605.3	1,782.0	-	1,782.0
6200	Professional & Outside Services	0.1	150.0	-	150.0
6500	Travel In-State	116.6	120.0	-	120.0
6600	Travel Out-Of-State	11.0	12.0	-	12.0
6800	Aid To Organizations & Individuals	-	-	-	-
7000	Other Operating Expenditures	87.5	76.3	-	76.3
8100	Capital Outlay	-	-	-	-
8400	Capital Equipment	-	-	-	-
8500	Non-Capital Equipment	11.4	20.0	-	20.0
9100	Transfers-Out	-	-	-	-
	Expenditure Categories Total:	1,831.8	2,160.3		2,160.3
	Fund AH2022 - N Total:	1,831.8	2,160.3	-	2,160.3

Agency:	Arizona Department of Agriculture		
Program:	Food Safety and Quality Assurance		
Fund: AH211	Arizona Federal-State Inspection Fund (Non-Appropriated)		

Progra	am Expenditures	FY 2024 Actuals	FY 2025 Expenditure Plan	FY 2026 Funding Issue	FY 2026 Total Request
AHA-1-2	Fresh Produce Standardization and Inspection	9,241.2	14,577.6	-	14,577.6
	Arizona Federal-State Inspection Fund (Non-Appropriated) Summary Total:	9,241.2	14,577.6	-	14,577.6
Non-A	Appropriated Funding				
6000	Personal Services	4,757.2	4,281.7	-	4,281.7
6100	Employee Related Expenditures	1,521.5	1,814.1	-	1,814.1
	Subtotal Personal Services and ERE	6,278.7	6,095.8	-	6,095.8
6200	Professional & Outside Services	1,386.9	997.4	-	997.4
6500	Travel In-State	205.4	221.5	-	221.5
6600	Travel Out-Of-State	13.5	32.5	-	32.5
6800	Aid To Organizations & Individuals	-	-	-	-
7000	Other Operating Expenditures	1,149.8	1,503.6	-	1,503.6
8100	Capital Outlay	10.1	5,300.0	-	5,300.0
8400	Capital Equipment	8.6	-	-	-
8500	Non-Capital Equipment	188.1	426.8	-	426.8
9100	Transfers-Out	-	-	-	-
	Expenditure Categories Total:	9,241.2	14,577.6		14,577.6
	Fund AH2113 - N Total:	9,241.2	14,577.6	-	14,577.6

Agency:	Arizona Department of Agriculture
Program:	Food Safety and Quality Assurance
Fund: AH2	60 Citrus, Fruit and Vegetable Revolving Fund (Non-Appropriated)

Progr	am Expenditures	FY 2024 Actuals	FY 2025 Expenditure Plan	FY 2026 Funding Issue	FY 2026 Total Request
AHA-1-2	Fresh Produce Standardization and Inspection	254.2	343.1	-	343.1
Citrus, Fruit and Vegetable Revolving Fund (Non-Appropriated) Summary Total:		254.2	343.1	-	343.1
Non-A	Appropriated Funding				
6000	Personal Services	154.2	182.0	-	182.0
6100	Employee Related Expenditures	66.0	93.6	-	93.6
	Subtotal Personal Services and ERE	220.3	275.6	-	275.6
6200	Professional & Outside Services	-	-	-	-
6500	Travel In-State	-	13.3	-	13.3
6600	Travel Out-Of-State	(1.0)	5.0	-	5.0
6800	Aid To Organizations & Individuals	-	-	-	-
7000	Other Operating Expenditures	33.8	38.7	-	38.7
8100	Capital Outlay	-	-	-	-
8400	Capital Equipment	-	-	-	-
8500	Non-Capital Equipment	1.1	10.5	-	10.5
9100	Transfers-Out	-	-	-	-
	Expenditure Categories Total:	254.2	343.1		343.1
	Fund AH2260 - N Total:	254.2	343.1	-	343.1

Agency:	Arizona Department of Agriculture
Program:	Food Safety and Quality Assurance
Fund: AH236	B Leafy Green Marketing Committee Fund (Non-Appropriated)

Progr	Program Expenditures		FY 2025 Expenditure Plan	FY 2026 Funding Issue	FY 2026 Total Request
AHA-1-2	Fresh Produce Standardization and Inspection	544.4	523.1	-	523.1
	Leafy Green Marketing Committee Fund (Non-Appropriated) Summary Total:	544.4	523.1	-	523.1
Non-A	Appropriated Funding				
6000	Personal Services	-	-	-	-
6100	Employee Related Expenditures	-	-	-	-
	Subtotal Personal Services and ERE	-	-	-	-
6200	Professional & Outside Services	301.3	403.0	-	403.0
6500	Travel In-State	1.8	3.5	-	3.5
6600	Travel Out-Of-State	9.6	10.5	-	10.5
6800	Aid To Organizations & Individuals	-	-	-	-
7000	Other Operating Expenditures	231.7	106.1	-	106.1
8100	Capital Outlay	-	-	-	-
8400	Capital Equipment	-	-	-	-
8500	Non-Capital Equipment	-	-	-	-
9100	Transfers-Out	-	-	-	-
	Expenditure Categories Total:	544.4	523.1		523.1
	Fund AH2368 - N Total:	544.4	523.1	-	523.1
	Food Safety and Quality Assurance Total:	15,284.6	21,373.8	384.3	21,758.1

Agency:		Arizona Department of Agriculture			
Program:		Non-Food Product Quality Assurance			
Fund:	AH2012	Commercial Feed Fund (Non-Appropriated)			

Program Expenditures		FY 2024 Actuals	FY 2025 Expenditure Plan	FY 2026 Funding Issue	FY 2026 Total Request
AHA-2-1	Non-Food Product Quality Assurance	246.1	374.5	-	374.5
	Commercial Feed Fund (Non-Appropriated) Summary Total:	246.1	374.5	-	374.5
Non-A	Appropriated Funding				
6000	Personal Services	134.8	225.0	-	225.0
6100	Employee Related Expenditures	59.9	90.0	-	90.0
	Subtotal Personal Services and ERE	194.7	315.0	-	315.0
6200	Professional & Outside Services	-	-	-	-
6500	Travel In-State	6.5	9.5	-	9.5
6600	Travel Out-Of-State	0.6	2.0	-	2.0
6800	Aid To Organizations & Individuals	-	-	-	-
7000	Other Operating Expenditures	44.3	47.0	-	47.0
8100	Capital Outlay	-	-	-	-
8400	Capital Equipment	-	0.5	-	0.5
8500	Non-Capital Equipment	-	0.5	-	0.5
9100	Transfers-Out	-	-	-	-
	Expenditure Categories Total:	246.1	374.5		374.5
	Fund AH2012 - N Total:	246.1	374.5	-	374.5

Agency:		Arizona Department of Agriculture			
Program:		Non-Food Product Quality Assurance			
Fund:	AH2051	Pesticide Fund (Non-Appropriated)			

Program Expenditures		FY 2024 Actuals	FY 2025 Expenditure Plan	FY 2026 Funding Issue	FY 2026 Total Request
AHA-2-1	Non-Food Product Quality Assurance	334.6	504.1	-	504.1
	Pesticide Fund (Non-Appropriated) Summary Total:	334.6	504.1	-	504.1
Non-A	Appropriated Funding				
6000	Personal Services	147.4	215.0	-	215.0
6100	Employee Related Expenditures	59.2	95.0	-	95.0
	Subtotal Personal Services and ERE	206.6	310.0	-	310.0
6200	Professional & Outside Services	70.8	140.0	-	140.0
6500	Travel In-State	4.5	10.1	-	10.1
6600	Travel Out-Of-State	10.6	-	-	-
6800	Aid To Organizations & Individuals	-	-	-	-
7000	Other Operating Expenditures	42.1	43.0	-	43.0
8100	Capital Outlay	-	-	-	-
8400	Capital Equipment	-	0.5	-	0.5
8500	Non-Capital Equipment	-	0.5	-	0.5
9100	Transfers-Out	-	-	-	-
	Expenditure Categories Total:	334.6	504.1		504.1
	Fund AH2051 - N Total:	334.6	504.1	-	504.1

Agency:	Arizona Department of Agriculture			
Program:	Non-Food Product Quality Assurance			
Fund: AH206	4 Seed Law Fund (Non-Appropriated)			

Program Expenditures		FY 2024 Actuals	FY 2025 Expenditure Plan	FY 2026 Funding Issue	FY 2026 Total Request
AHA-2-1	Non-Food Product Quality Assurance	79.4	127.5	-	127.5
	Seed Law Fund (Non-Appropriated) Summary Total:	79.4	127.5	-	127.5
Non-	Appropriated Funding				
6000	Personal Services	37.5	67.0	-	67.0
6100	Employee Related Expenditures	17.6	34.0	-	34.0
	Subtotal Personal Services and ERE	55.0	101.0	-	101.0
6200	Professional & Outside Services	-	-	-	-
6500	Travel In-State	-	1.0	-	1.0
6600	Travel Out-Of-State	-	-	-	-
6800	Aid To Organizations & Individuals	-	-	-	-
7000	Other Operating Expenditures	24.4	15.3	-	15.3
8100	Capital Outlay	-	-	-	-
8400	Capital Equipment	-	10.1	-	10.1
8500	Non-Capital Equipment	-	0.1	-	0.1
9100	Transfers-Out	-	-	-	-
	Expenditure Categories Total:	79.4	127.5		127.5
	Fund AH2064 - N Total:	79.4	127.5	-	127.5

Agency: A		Arizona Department of Agriculture		
Program:		Non-Food Product Quality Assurance		
Fund:	AH2081	Fertilizer Materials Fund (Non-Appropriated)		

Program Expenditures		FY 2024 Actuals	FY 2025 Expenditure Plan	FY 2026 Funding Issue	FY 2026 Total Request
AHA-2-1	Non-Food Product Quality Assurance	208.6	345.1	-	345.1
	Fertilizer Materials Fund (Non-Appropriated) Summary Total:	208.6	345.1	<u>-</u>	345.1
Non-A	Appropriated Funding				
6000	Personal Services	118.5	215.0	-	215.0
6100	Employee Related Expenditures	45.8	80.0	-	80.0
	Subtotal Personal Services and ERE	164.3	295.0	-	295.0
6200	Professional & Outside Services	_	-	-	_
6500	Travel In-State	5.5	8.0	-	8.0
6600	Travel Out-Of-State	-	1.1	-	1.1
6800	Aid To Organizations & Individuals	-	-	-	-
7000	Other Operating Expenditures	38.8	40.0	-	40.0
8100	Capital Outlay	-	-	-	-
8400	Capital Equipment	-	0.5	-	0.5
8500	Non-Capital Equipment	-	0.5	-	0.5
9100	Transfers-Out	-	-	-	-
	Expenditure Categories Total:	208.6	345.1	-	345.1
	Fund AH2081 - N Total:	208.6	345.1	-	345.1

Agency:		Arizona Department of Agriculture			
Program:		Non-Food Product Quality Assurance			
Fund:	AH3011	Agriculture Designated/Donations Fund (Non-Appropriated)			

Progr	ram Expenditures	FY 2024 Actuals	FY 2025 Expenditure Plan	FY 2026 Funding Issue	FY 2026 Total Request
AHA-2-1	Non-Food Product Quality Assurance	25.9	30.0	-	30.0
	Agriculture Designated/Donations Fund (Non-Appropriated) Summary Total:	25.9	30.0	-	30.0
Non-	Appropriated Funding				
6000	Personal Services	17.7	18.8	-	18.8
6100	Employee Related Expenditures	8.2	10.7	-	10.7
	Subtotal Personal Services and ERE	25.9	29.5	-	29.5
6200	Professional & Outside Services	_	-	_	_
6500	Travel In-State	-	-	-	-
6600	Travel Out-Of-State	-	-	-	-
6800	Aid To Organizations & Individuals	-	-	-	-
7000	Other Operating Expenditures	-	0.5	-	0.5
8100	Capital Outlay	-	-	-	-
8400	Capital Equipment	-	-	-	-
8500	Non-Capital Equipment	-	-	-	-
9100	Transfers-Out	-	-	-	-
	Expenditure Categories Total:	25.9	30.0		30.0
	Fund AH3011 - N Total:	25.9	30.0	-	30.0
	Non-Food Product Quality Assurance Total:	894.7	1,381.2	-	1,381.2

Agency: Arizona Dep		Arizona Department of Agriculture
Program:		Animal Disease, Ownership and Welfare Protection
Fund:	AA1000	General Fund (Appropriated)

Program Expenditures		FY 2024 Actuals	FY 2025 Expenditure Plan	FY 2026 Funding Issue	FY 2026 Total Request
AHA-3-1	Animal Disease, Ownership and Welfare Protection	3,249.4	2,811.7	702.9	3,514.6
AHA-3-2	SLI Animal Damage Control	65.0	65.0	-	65.0
	General Fund (Appropriated) Summary Total:	3,314.4	2,876.7	702.9	3,579.6
Appro	ppriated Funding				
6000	Personal Services	1,503.8	1,356.0	182.8	1,538.8
6100	Employee Related Expenditures	606.4	620.8	97.3	718.1
	Subtotal Personal Services and ERE	2,110.2	1,976.8	280.1	2,256.9
6200	Professional & Outside Services	74.1	74.0	-	74.0
6500	Travel In-State	620.7	547.8	260.0	807.8
6600	Travel Out-Of-State	18.1	38.1	-	38.1
6800	Aid To Organizations & Individuals	-	-	-	-
7000	Other Operating Expenditures	451.8	210.0	77.2	287.2
8100	Capital Outlay	-	-	-	-
8400	Capital Equipment	28.1	10.0	60.0	70.0
8500	Non-Capital Equipment	1.5	10.0	25.6	35.6
9100	Transfers-Out	9.9	10.0	-	10.0
	Expenditure Categories Total:	3,314.4	2,876.7	702.9	3,579.6
	Fund AA1000 - A Total:	3,314.4	2,876.7	702.9	3,579.6

Agency:	Arizona Department of Agriculture	
Program:		Animal Disease, Ownership and Welfare Protection
Fund: A	H2000	Federal Grants Fund (Non-Appropriated)

Progr	am Expenditures	FY 2024 Actuals	FY 2025 Expenditure Plan	FY 2026 Funding Issue	FY 2026 Total Request
AHA-3-1	Animal Disease, Ownership and Welfare Protection	211.6	170.0	-	170.0
	Federal Grants Fund (Non-Appropriated) Summary Total:	211.6	170.0	-	170.0
Non-A	Appropriated Funding				
6000	Personal Services	93.7	101.9	<u>-</u>	101.9
6100	Employee Related Expenditures	23.2	30.5	-	30.5
	Subtotal Personal Services and ERE	116.9	132.4	-	132.4
6200	Professional & Outside Services	57.0	1.7	-	1.7
6500	Travel In-State	9.5	17.2	-	17.2
6600	Travel Out-Of-State	6.5	14.6	-	14.6
6800	Aid To Organizations & Individuals	-	-	-	-
7000	Other Operating Expenditures	4.7	4.1	-	4.1
8100	Capital Outlay	-	-	-	_
8400	Capital Equipment	16.9	-	-	-
8500	Non-Capital Equipment	-	-	-	_
9100	Transfers-Out	-	-	-	-
	Expenditure Categories Total:	211.6	170.0		170.0
	Fund AH2000 - N Total:	211.6	170.0	-	170.0

Agency:	Arizona Department of Agriculture	
Program:		Animal Disease, Ownership and Welfare Protection
Fund:	AH2012	Commercial Feed Fund (Non-Appropriated)

Progr	am Expenditures	FY 2024 Actuals	FY 2025 Expenditure Plan	FY 2026 Funding Issue	FY 2026 Total Request
AHA-3-1	Animal Disease, Ownership and Welfare Protection	10.4	50.0	-	50.0
	Commercial Feed Fund (Non-Appropriated) Summary Total:	10.4	50.0	-	50.0
Non-A	Appropriated Funding				
6000	Personal Services	-	-	-	-
6100	Employee Related Expenditures	-	-	-	-
	Subtotal Personal Services and ERE	-	-	-	-
6200	Professional & Outside Services	4.7	8.0	-	8.0
6500	Travel In-State	-	-	-	-
6600	Travel Out-Of-State	-	2.0	-	2.0
6800	Aid To Organizations & Individuals	-	25.0	-	25.0
7000	Other Operating Expenditures	5.7	15.0	-	15.0
8100	Capital Outlay	-	-	-	-
8400	Capital Equipment	-	-	-	-
8500	Non-Capital Equipment	-	-	-	-
9100	Transfers-Out	-	-	-	-
	Expenditure Categories Total:	10.4	50.0	<u> </u>	50.0
	Fund AH2012 - N Total:	10.4	50.0	-	50.0

Agency: Arizona Departmen		Arizona Department of Agriculture
Program:		Animal Disease, Ownership and Welfare Protection
Fund: A	AH2065	Livestock Custody Fund (Non-Appropriated)

Progr	am Expenditures	FY 2024 Actuals	FY 2025 Expenditure Plan	FY 2026 Funding Issue	FY 2026 Total Request
AHA-3-1	Animal Disease, Ownership and Welfare Protection	5.4	40.0	-	40.0
	Livestock Custody Fund (Non-Appropriated) Summary Total:	5.4	40.0	-	40.0
Non-A	Appropriated Funding				
6000	Personal Services	-	-	-	-
6100	Employee Related Expenditures	-	-	-	-
	Subtotal Personal Services and ERE	-	-	-	-
6200	Professional & Outside Services	4.3	30.0	-	30.0
6500	Travel In-State	-	-	-	-
6600	Travel Out-Of-State	-	-	-	-
6800	Aid To Organizations & Individuals	-	-	-	-
7000	Other Operating Expenditures	1.1	10.0	-	10.0
8100	Capital Outlay	-	-	-	-
8400	Capital Equipment	-	-	-	-
8500	Non-Capital Equipment	-	-	-	-
9100	Transfers-Out	-	-	-	-
	Expenditure Categories Total:	5.4	40.0		40.0
	Fund AH2065 - N Total:	5.4	40.0	-	40.0

Agency:	Arizona Department of Agriculture	
Program:		Animal Disease, Ownership and Welfare Protection
Fund:	AH2083	Beef Council Fund (Non-Appropriated)

Program Expenditures		FY 2024 Actuals	FY 2025 Expenditure Plan	FY 2026 Funding Issue	FY 2026 Total Request
AHA-3-1	Animal Disease, Ownership and Welfare Protection	410.3	350.0	-	350.0
Ве	Beef Council Fund (Non-Appropriated) Summary Total:		350.0	-	350.0
Non-A	Appropriated Funding				
6000	Personal Services	-	-	-	-
6100	Employee Related Expenditures	-	-	-	-
	Subtotal Personal Services and ERE	-	-	-	-
6200	Professional & Outside Services	-	-	-	-
6500	Travel In-State	-	-	-	-
6600	Travel Out-Of-State	-	-	-	-
6800	Aid To Organizations & Individuals	-	-	-	-
7000	Other Operating Expenditures	410.3	350.0	-	350.0
8100	Capital Outlay	-	-	-	-
8400	Capital Equipment	-	-	-	-
8500	Non-Capital Equipment	-	-	-	-
9100	Transfers-Out	-	-	-	-
	Expenditure Categories Total:	410.3	350.0		350.0
	Fund AH2083 - N Total:	410.3	350.0	-	350.0

Agency: Arizona Department of Agriculture		Arizona Department of Agriculture
Program:		Animal Disease, Ownership and Welfare Protection
Fund:	AH2138	Nuclear Emergency Management Fund (Appropriated)

Program Expenditures		FY 2024 Actuals	FY 2025 Expenditure Plan	FY 2026 Funding Issue	FY 2026 Total Request
AHA-3-3	SLI Nuclear Emergency Management	309.0	308.6	-	308.6
	Nuclear Emergency Management Fund (Appropriated) Summary Total:	309.0	308.6	-	308.6
Appro	opriated Funding				
6000	Personal Services	199.9	197.5	-	197.5
6100	Employee Related Expenditures	52.8	83.8	-	83.8
	Subtotal Personal Services and ERE	252.7	281.3	-	281.3
6200	Professional & Outside Services	-	-	-	-
6500	Travel In-State	3.2	10.0	-	10.0
6600	Travel Out-Of-State	3.5	3.2	-	3.2
6800	Aid To Organizations & Individuals	-	-	-	-
7000	Other Operating Expenditures	6.0	14.1	-	14.1
8100	Capital Outlay	-	-	-	-
8400	Capital Equipment	41.2	-	-	-
8500	Non-Capital Equipment	2.4	-	-	-
9100	Transfers-Out	-	-	-	-
	Expenditure Categories Total:	309.0	308.6		308.6
	Fund AH2138 - A Total:	309.0	308.6	-	308.6

Agency:		Arizona Department of Agriculture			
Program:		Animal Disease, Ownership and Welfare Protection			
Fund:	AH2297	Aquaculture Fund (Non-Appropriated)			

Program Expenditures		FY 2024 Actuals	FY 2025 Expenditure Plan	FY 2026 Funding Issue	FY 2026 Total Request
AHA-3-1	Animal Disease, Ownership and Welfare Protection	4.0	15.0	-	15.0
A	Aquaculture Fund (Non-Appropriated) Summary Total:		15.0	-	15.0
Non-A	Appropriated Funding				
6000	Personal Services	-	-	-	-
6100	Employee Related Expenditures	-	-	-	-
	Subtotal Personal Services and ERE	-	-	-	-
6200	Professional & Outside Services	-	-	-	-
6500	Travel In-State	-	-	-	-
6600	Travel Out-Of-State	-	-	-	-
6800	Aid To Organizations & Individuals	-	-	-	-
7000	Other Operating Expenditures	3.3	8.0	-	8.0
8100	Capital Outlay	-	-	-	-
8400	Capital Equipment	-	-	-	-
8500	Non-Capital Equipment	0.6	7.0	-	7.0
9100	Transfers-Out	-	-	-	-
	Expenditure Categories Total:	4.0	15.0		15.0
	Fund AH2297 - N Total:	4.0	15.0	-	15.0

Agency:		Arizona Department of Agriculture		
Program:		Animal Disease, Ownership and Welfare Protection		
Fund:	AH2298	Arizona Protected Native Plant Fund (Non-Appropriated)		

Progra	am Expenditures	FY 2024 Actuals	FY 2025 Expenditure Plan	FY 2026 Funding Issue	FY 2026 Total Request
AHA-3-1	Animal Disease, Ownership and Welfare Protection	-	-	-	-
	Arizona Protected Native Plant Fund (Non-Appropriated) Summary Total:	-	-	-	-
Non-A	Appropriated Funding				
6000	Personal Services	-	-	-	-
6100	Employee Related Expenditures	-	-	-	-
	Subtotal Personal Services and ERE	-	-	-	-
6200	Professional & Outside Services	-	-	-	-
6500	Travel In-State	-	-	-	-
6600	Travel Out-Of-State	-	-	-	-
6800	Aid To Organizations & Individuals	-	-	-	-
7000	Other Operating Expenditures	-	-	-	-
8100	Capital Outlay	-	-	-	-
8400	Capital Equipment	-	-	-	-
8500	Non-Capital Equipment	-	-	-	-
9100	Transfers-Out	-	-	-	-
	Expenditure Categories Total:				-
	Fund AH2298 - N Total:	-	-	-	-

Agency:	Arizona Department of Agriculture			
Program:	Animal Disease, Ownership and Welfare Protection			
Fund: AH30	I1 Agriculture Designated/Donations Fund (Non-Appropriated)			

Program Expenditures		FY 2024 Actuals	FY 2025 Expenditure	FY 2026 Funding	FY 2026 Total
Flogi	an Expenditures	Actuals	Plan ————————————————————————————————————	Issue	Request
AHA-3-1	Animal Disease, Ownership and Welfare Protection	1.1	27.3	-	27.3
AHA-3-2	SLI Animal Damage Control	-	-	-	-
	Agriculture Designated/Donations Fund (Non-Appropriated) Summary Total:	1.1	27.3	<u> </u>	27.3
Non-A	Appropriated Funding				
6000	Personal Services	-	15.4	-	15.4
6100	Employee Related Expenditures	-	6.4	-	6.4
	Subtotal Personal Services and ERE	-	21.8	-	21.8
6200	Professional & Outside Services	-	-	-	-
6500	Travel In-State	-	3.5	-	3.5
6600	Travel Out-Of-State	-	-	-	-
6800	Aid To Organizations & Individuals	-	-	-	-
7000	Other Operating Expenditures	0.4	2.0	-	2.0
8100	Capital Outlay	-	-	-	-
8400	Capital Equipment	-	-	-	-
8500	Non-Capital Equipment	0.7	-	-	-
9100	Transfers-Out	-	-	-	-
	Expenditure Categories Total:	1.1	27.3		27.3
	Fund AH3011 - N Total:	1.1	27.3	-	27.3
imal Disc	ease, Ownership and Welfare Protection Total:	4,266.0	3,837.6	702.9	4,540.5

Agency:		Arizona Department of Agriculture
Program:		Pest Exclusion and Export Services
Fund:	AA1000	General Fund (Appropriated)

Program Expenditures		FY 2024 Actuals	FY 2025 Expenditure Plan	FY 2026 Funding Issue	FY 2026 Total Request
AHA-4-1	Pest Exclusion and Export Services	4,127.3	3,920.4	-	3,920.4
AHA-4-2	SLI Red Imported Fire Ant	23.2	23.2	-	23.2
	General Fund (Appropriated) Summary Total:	4,150.5	3,943.6		3,943.6
Appro	ppriated Funding				
6000	Personal Services	2,170.8	2,230.0	-	2,230.0
6100	Employee Related Expenditures	932.2	874.2	-	874.2
	Subtotal Personal Services and ERE	3,103.0	3,104.2	-	3,104.2
6200	Professional & Outside Services	-	25.0	-	25.0
6500	Travel In-State	439.9	343.2	-	343.2
6600	Travel Out-Of-State	8.3	5.0	-	5.0
6800	Aid To Organizations & Individuals	-	-	-	-
7000	Other Operating Expenditures	558.3	461.2	-	461.2
8100	Capital Outlay	-	-	-	-
8400	Capital Equipment	-	5.0	-	5.0
8500	Non-Capital Equipment	41.0	-	-	-
9100	Transfers-Out	-	-	-	-
	Expenditure Categories Total:	4,150.5	3,943.6	-	3,943.6
	Fund AA1000 - A Total:	4,150.5	3,943.6	-	3,943.6

Agency:	Arizona Department of Agriculture		
Program:	Pest Exclusion and Export Services		
Fund: AH2000	Federal Grants Fund (Non-Appropriated)		

Program Expenditures		FY 2024 Actuals	FY 2025 FY 2026 Expenditure Funding Plan Issue		FY 2026 Total Request
AHA-4-1	Pest Exclusion and Export Services	846.5	986.4	-	986.4
	Federal Grants Fund (Non-Appropriated) Summary Total:	846.5	986.4	<u>-</u>	986.4
Non-A	Appropriated Funding				
6000	Personal Services	449.0	432.6	-	432.6
6100	Employee Related Expenditures	191.3	259.5	-	259.5
	Subtotal Personal Services and ERE	640.3	692.1	-	692.1
6200	Professional & Outside Services	78.9	120.0	-	120.0
6500	Travel In-State	75.8	78.6	-	78.6
6600	Travel Out-Of-State	-	8.2	-	8.2
6800	Aid To Organizations & Individuals	-	-	-	-
7000	Other Operating Expenditures	51.5	87.5	-	87.5
8100	Capital Outlay	-	-	-	-
8400	Capital Equipment	-	-	-	-
8500	Non-Capital Equipment	-	-	-	-
9100	Transfers-Out	-	-	-	-
	Expenditure Categories Total:	846.5	986.4		986.4
	Fund AH2000 - N Total:	846.5	986.4	-	986.4

Agency:	Arizona Department of Agriculture			
Program:	Pest Exclusion and Export Services			
Fund: AH2054	Dangerous Plants, Pests and Diseases Fund (Non-Appropriated)			

Program Expenditures		FY 2024 Actuals	FY 2025 Expenditure Plan	FY 2026 Funding Issue	FY 2026 Total Request
AHA-4-1	Pest Exclusion and Export Services	56.6	114.2	-	114.2
	Dangerous Plants, Pests and Diseases Fund (Non-Appropriated) Summary Total:	56.6	114.2	-	114.2
Non-A	Appropriated Funding				
6000	Personal Services	16.3	30.0	-	30.0
6100	Employee Related Expenditures	6.5	15.0	-	15.0
	Subtotal Personal Services and ERE	22.7	45.0	-	45.0
6200	Professional & Outside Services	17.7	21.0	-	21.0
6500	Travel In-State	3.1	25.2	-	25.2
6600	Travel Out-Of-State	-	2.0	-	2.0
6800	Aid To Organizations & Individuals	-	-	-	-
7000	Other Operating Expenditures	10.7	20.0	-	20.0
8100	Capital Outlay	-	-	-	-
8400	Capital Equipment	-	0.5	-	0.5
8500	Non-Capital Equipment	2.4	0.5	-	0.5
9100	Transfers-Out	-	-	-	-
	Expenditure Categories Total:	56.6	114.2		114.2
	Fund AH2054 - N Total:	56.6	114.2	-	114.2

Agency:		Arizona Department of Agriculture
Program:		Pest Exclusion and Export Services
Fund:	AH2372	Industrial Hemp Trust Fund (Non-Appropriated)

Prog	ram Expenditures	FY 2024 Actuals	FY 2025 Expenditure Plan	FY 2026 Funding Issue	FY 2026 Total Request
AHA-4-1	Pest Exclusion and Export Services	272.4	231.7	-	231.7
ı	ndustrial Hemp Trust Fund (Non-Appropriated) Summary Total:	272.4	231.7	-	231.7
Non-	Appropriated Funding				
6000	Personal Services	97.6	122.6	-	122.6
6100	Employee Related Expenditures	33.9	50.0	-	50.0
	Subtotal Personal Services and ERE	131.4	172.6	-	172.6
6200	Professional & Outside Services	5.2	10.0	-	10.0
6500	Travel In-State	28.1	27.1	-	27.1
6600	Travel Out-Of-State	-	5.0	-	5.0
6800	Aid To Organizations & Individuals	-	-	-	-
7000	Other Operating Expenditures	107.7	16.0	-	16.0
8100	Capital Outlay	-	-	-	-
8400	Capital Equipment	-	0.5	-	0.5
8500	Non-Capital Equipment	-	0.5	-	0.5
9100	Transfers-Out	-	-	-	-
	Expenditure Categories Total:	272.4	231.7		231.7
	Fund AH2372 - N Total:	272.4	231.7	-	231.7

Agency:		Arizona Department of Agriculture
Program:		Pest Exclusion and Export Services
Fund:	AH3011	Agriculture Designated/Donations Fund (Non-Appropriated)

Prog	ram Expenditures	FY 2024 Actuals	FY 2025 Expenditure Plan	FY 2026 Funding Issue	FY 2026 Total Request
AHA-4-1	Pest Exclusion and Export Services	4.2	5.4	-	5.4
	Agriculture Designated/Donations Fund (Non-Appropriated) Summary Total:	4.2	5.4	-	5.4
Non-	Appropriated Funding				
6000	Personal Services	-	-	-	-
6100	Employee Related Expenditures	-	-	-	-
	Subtotal Personal Services and ERE	-	-	-	-
6200	Professional & Outside Services	-	-	-	_
6500	Travel In-State	-	-	-	-
6600	Travel Out-Of-State	-	-	-	-
6800	Aid To Organizations & Individuals	-	-	-	-
7000	Other Operating Expenditures	4.2	5.4	-	5.4
8100	Capital Outlay	-	-	-	-
8400	Capital Equipment	-	-	-	-
8500	Non-Capital Equipment	-	-	-	-
9100	Transfers-Out	-	-	-	-
	Expenditure Categories Total:	4.2	5.4		5.4
	Fund AH3011 - N Total:	4.2	5.4	-	5.4
	Pest Exclusion and Export Services Total:	5,330.2	5,281.3	-	5,281.3

Agency:		Arizona Department of Agriculture
Program:		Native Plant and Cultural Resources Protection
Fund: A	AH2000	Federal Grants Fund (Non-Appropriated)

Progr	am Expenditures	FY 2024 Actuals	FY 2025 Expenditure Plan	FY 2026 Funding Issue	FY 2026 Total Request
AHA-5-1	Native Plant and Cultural Resources Protection	178.2	206.6		206.6
	Federal Grants Fund (Non-Appropriated) Summary Total:	178.2	206.6	-	206.6
Non-A	Appropriated Funding				
6000	Personal Services	7.7	8.6	-	8.6
6100	Employee Related Expenditures	3.6	3.7	-	3.7
	Subtotal Personal Services and ERE	11.3	12.3	-	12.3
6200	Professional & Outside Services	141.8	187.8	-	187.8
6500	Travel In-State	-	-	-	-
6600	Travel Out-Of-State	-	-	-	-
6800	Aid To Organizations & Individuals	-	-	-	-
7000	Other Operating Expenditures	-	-	-	-
8100	Capital Outlay	-	-	-	-
8400	Capital Equipment	-	-	-	-
8500	Non-Capital Equipment	-	-	-	-
9100	Transfers-Out	25.1	6.5	-	6.5
	Expenditure Categories Total:	178.2	206.6		206.6
	Fund AH2000 - N Total:	178.2	206.6	-	206.6

Agency:		Arizona Department of Agriculture			
Program:		Native Plant and Cultural Resources Protection			
Fund: AH	12298	Arizona Protected Native Plant Fund (Non-Appropriated)			

Program Expenditures		FY 2024 Actuals	FY 2025 Expenditure Plan	FY 2026 Funding Issue	FY 2026 Total Request
AHA-5-1	Native Plant and Cultural Resources Protection	17.6	28.0	-	28.0
	Arizona Protected Native Plant Fund (Non-Appropriated) Summary Total:	17.6	28.0	-	28.0
Non-A	Appropriated Funding				
6000	Personal Services	-	-	-	-
6100	Employee Related Expenditures	-	-	-	-
	Subtotal Personal Services and ERE	-	-	-	-
6200	Professional & Outside Services	-	-	_	-
6500	Travel In-State	15.3	18.0	-	18.0
6600	Travel Out-Of-State	-	-	-	-
6800	Aid To Organizations & Individuals	-	-	-	-
7000	Other Operating Expenditures	2.2	10.0	-	10.0
8100	Capital Outlay	-	-	-	-
8400	Capital Equipment	-	-	-	-
8500	Non-Capital Equipment	-	-	-	-
9100	Transfers-Out	-	-	-	-
	Expenditure Categories Total:	17.6	28.0		28.0
	Fund AH2298 - N Total:	17.6	28.0	-	28.0
Native F	Plant and Cultural Resources Protection Total:	195.8	234.6	-	234.6

Agency:		Arizona Department of Agriculture
Program:		Pesticide Compliance and Worker Safety
Fund:	AA1000	General Fund (Appropriated)

Program Expenditures		FY 2024 Actuals	FY 2025 Expenditure Plan	FY 2026 Funding Issue	FY 2026 Total Request
AHA-6-1	Pesticide Compliance and Worker Safety	411.1	335.5	-	335.5
	General Fund (Appropriated) Summary Total:	411.1	335.5	-	335.5
Appro	ppriated Funding				
6000	Personal Services	241.3	183.6	-	183.6
6100	Employee Related Expenditures	105.0	85.1	-	85.1
	Subtotal Personal Services and ERE	346.4	268.7	-	268.7
6200	Professional & Outside Services	-	-	-	-
6500	Travel In-State	16.9	20.7	-	20.7
6600	Travel Out-Of-State	-	-	-	-
6800	Aid To Organizations & Individuals	-	-	-	-
7000	Other Operating Expenditures	46.4	45.1	-	45.1
8100	Capital Outlay	-	-	-	-
8400	Capital Equipment	-	0.5	-	0.5
8500	Non-Capital Equipment	1.4	0.5	-	0.5
9100	Transfers-Out	-	-	-	-
	Expenditure Categories Total:	411.1	335.5		335.5
	Fund AA1000 - A Total:	411.1	335.5	<u>-</u>	335.5

Agency:		Arizona Department of Agriculture
Program:		Pesticide Compliance and Worker Safety
Fund:	AH2000	Federal Grants Fund (Non-Appropriated)

Progr	am Expenditures	FY 2024 Actuals	FY 2025 Expenditure Plan	FY 2026 Funding Issue	FY 2026 Total Request
AHA-6-1	Pesticide Compliance and Worker Safety	299.8	387.0	-	387.0
	Federal Grants Fund (Non-Appropriated) Summary Total:	299.8	387.0	-	387.0
Non-A	Appropriated Funding				
6000	Personal Services	163.2	198.1	-	198.1
6100	Employee Related Expenditures	72.1	74.4	-	74.4
	Subtotal Personal Services and ERE	235.3	272.5	-	272.5
6200	Professional & Outside Services	-	-	-	-
6500	Travel In-State	13.0	15.2	-	15.2
6600	Travel Out-Of-State	(1.4)	-	-	-
6800	Aid To Organizations & Individuals	-	-	-	-
7000	Other Operating Expenditures	29.9	35.1	-	35.1
8100	Capital Outlay	-	-	-	-
8400	Capital Equipment	-	-	-	-
8500	Non-Capital Equipment	4.0	-	-	-
9100	Transfers-Out	18.9	64.2	-	64.2
	Expenditure Categories Total:	299.8	387.0	<u> </u>	387.0
	Fund AH2000 - N Total:	299.8	387.0	-	387.0
Р	Pesticide Compliance and Worker Safety Total:	710.9	722.5	_	722.5

Agency:		Arizona Department of Agriculture
Program:		Administrative Services
Fund:	AA1000	General Fund (Appropriated)

Program Expenditures		FY 2024 Actuals	FY 2025 Expenditure Plan	FY 2026 Funding Issue	FY 2026 Total Request
AHA-7-1	Administrative Services	3,359.3	1,922.1	5,208.3	7,130.4
	General Fund (Appropriated) Summary Total:	3,359.3	1,922.1	5,208.3	7,130.4
Appro	opriated Funding				
6000	Personal Services	1,604.7	1,269.1	299.0	1,568.1
6100	Employee Related Expenditures	552.3	456.0	124.3	580.3
	Subtotal Personal Services and ERE	2,157.0	1,725.1	423.3	2,148.4
6200	Professional & Outside Services	498.5	-	242.7	242.7
6500	Travel In-State	3.4	5.0	-	5.0
6600	Travel Out-Of-State	4.9	5.0	-	5.0
6800	Aid To Organizations & Individuals	-	-	-	-
7000	Other Operating Expenditures	671.2	172.0	4,542.3	4,714.3
8100	Capital Outlay	-	-	-	-
8400	Capital Equipment	6.2	-	-	-
8500	Non-Capital Equipment	17.8	15.0	-	15.0
9100	Transfers-Out	0.3	-	-	-
	Expenditure Categories Total:	3,359.3	1,922.1	5,208.3	7,130.4
	Fund AA1000 - A Total:	3,359.3	1,922.1	5,208.3	7,130.4

Agency:		Arizona Department of Agriculture		
Program:		Administrative Services		
Fund:	AH3011	Agriculture Designated/Donations Fund (Non-Appropriated)		

Program Expenditures		FY 2024 Actuals	FY 2025 Expenditure Plan	FY 2026 Funding Issue	FY 2026 Total Request
AHA-7-1	Administrative Services	540.7	1,230.0	-	1,230.0
	Agriculture Designated/Donations Fund (Non-Appropriated) Summary Total:	540.7	1,230.0	-	1,230.0
Non-	Appropriated Funding				
6000	Personal Services	200.8	504.1	-	504.1
6100	Employee Related Expenditures	75.2	197.8	-	197.8
	Subtotal Personal Services and ERE	276.0	701.9	-	701.9
6200	Professional & Outside Services	-	116.5	-	116.5
6500	Travel In-State	249.5	-	-	-
6600	Travel Out-Of-State	-	-	-	-
6800	Aid To Organizations & Individuals	-	-	-	-
7000	Other Operating Expenditures	6.7	341.6	-	341.6
8100	Capital Outlay	-	-	-	-
8400	Capital Equipment	-	-	-	-
8500	Non-Capital Equipment	-	70.0	-	70.0
9100	Transfers-Out	8.5	-	-	-
	Expenditure Categories Total:	540.7	1,230.0		1,230.0
	Fund AH3011 - N Total:	540.7	1,230.0	-	1,230.0

Agency:		Arizona Department of Agriculture		
Program:		Administrative Services		
Fund:	AH9000	Indirect Cost Recovery Fund (Non-Appropriated)		

Progi	ram Expenditures	FY 2024 Actuals	FY 2025 Expenditure Plan	FY 2026 Funding Issue	FY 2026 Total Request
AHA-7-1	Administrative Services	264.2	106.0	-	106.0
ln	Indirect Cost Recovery Fund (Non-Appropriated) Summary Total:		106.0	-	106.0
Non-	Appropriated Funding				
6000	Personal Services	61.9	62.0	-	62.0
6100	Employee Related Expenditures	24.2	24.0	-	24.0
	Subtotal Personal Services and ERE	86.1	86.0	-	86.0
6200	Professional & Outside Services	-	-	-	-
6500	Travel In-State	157.6	-	-	-
6600	Travel Out-Of-State	1.8	-	-	-
6800	Aid To Organizations & Individuals	-	-	-	-
7000	Other Operating Expenditures	18.7	20.0	-	20.0
8100	Capital Outlay	-	-	-	-
8400	Capital Equipment	-	-	-	-
8500	Non-Capital Equipment	-	-	-	-
9100	Transfers-Out	-	-	-	-
	Expenditure Categories Total:	264.2	106.0		106.0
	Fund AH9000 - N Total:	264.2	106.0	-	106.0
	Administrative Services Total:	4,164.2	3,258.1	5,208.3	8,466.4

Agency:		Arizona Department of Agriculture
Program:		State Agricultural Laboratory
Fund:	AA1000	General Fund (Appropriated)

Program Expenditures		FY 2024 Actuals	FY 2025 Expenditure Plan	FY 2026 Funding Issue	FY 2026 Total Request
AHA-8-1	State Agricultural Laboratory	1,837.2	1,746.9	127.0	1,873.9
	General Fund (Appropriated) Summary Total:	1,837.2	1,746.9	127.0	1,873.9
Appro	opriated Funding				
6000	Personal Services	739.7	700.0	74.0	774.0
6100	Employee Related Expenditures	272.2	294.4	30.9	325.3
	Subtotal Personal Services and ERE	1,011.9	994.4	104.9	1,099.3
6200	Professional & Outside Services	45.9	4.0	-	4.0
6500	Travel In-State	7.6	7.0	-	7.0
6600	Travel Out-Of-State	0.6	-	-	-
6800	Aid To Organizations & Individuals	-	-	-	-
7000	Other Operating Expenditures	702.6	741.5	22.1	763.6
8100	Capital Outlay	-	-	-	-
8400	Capital Equipment	67.7	-	-	-
8500	Non-Capital Equipment	0.9	-	-	-
9100	Transfers-Out	-	-	-	-
	Expenditure Categories Total:	1,837.2	1,746.9	127.0	1,873.9
	Fund AA1000 - A Total:	1,837.2	1,746.9	127.0	1,873.9

Agency:		Arizona Department of Agriculture		
Program:		State Agricultural Laboratory		
Fund:	AH2012	Commercial Feed Fund (Non-Appropriated)		

Program Expenditures		FY 2024 Actuals	FY 2025 Expenditure Plan	FY 2026 Funding Issue	FY 2026 Total Request
AHA-8-1	State Agricultural Laboratory	37.9	540.0	-	540.0
	Commercial Feed Fund (Non-Appropriated) Summary Total:	37.9	540.0	<u> </u>	540.0
Non-A	Appropriated Funding				
6000	Personal Services	19.1	35.2	-	35.2
6100	Employee Related Expenditures	6.4	16.0	-	16.0
	Subtotal Personal Services and ERE	25.5	51.2	-	51.2
6200	Professional & Outside Services	-	-	-	_
6500	Travel In-State	-	-	-	-
6600	Travel Out-Of-State	-	-	-	-
6800	Aid To Organizations & Individuals	-	-	-	-
7000	Other Operating Expenditures	12.4	88.8	-	88.8
8100	Capital Outlay	-	-	-	_
8400	Capital Equipment	-	400.0	-	400.0
8500	Non-Capital Equipment	-	-	-	_
9100	Transfers-Out	-	-	-	-
	Expenditure Categories Total:	37.9	540.0		540.0
	Fund AH2012 - N Total:	37.9	540.0	-	540.0

Agency:		Arizona Department of Agriculture
Program:		State Agricultural Laboratory
Fund:	AH2051	Pesticide Fund (Non-Appropriated)

Program Expenditures		FY 2024 Actuals	FY 2025 Expenditure Plan	FY 2026 Funding Issue	FY 2026 Total Request
AHA-8-1	State Agricultural Laboratory	60.3	530.0	-	530.0
	Pesticide Fund (Non-Appropriated) Summary Total:	60.3	530.0	-	530.0
Non-A	Appropriated Funding				
6000	Personal Services	19.1	19.5	-	19.5
6100	Employee Related Expenditures	6.4	7.0	-	7.0
	Subtotal Personal Services and ERE	25.5	26.5	-	26.5
6200	Professional & Outside Services	-	-	-	-
6500	Travel In-State	-	-	-	-
6600	Travel Out-Of-State	-	-	-	-
6800	Aid To Organizations & Individuals	-	-	-	-
7000	Other Operating Expenditures	12.4	28.5	-	28.5
8100	Capital Outlay	-	-	-	-
8400	Capital Equipment	22.4	475.0	-	475.0
8500	Non-Capital Equipment	-	-	-	-
9100	Transfers-Out	-	-	-	-
	Expenditure Categories Total:	60.3	530.0		530.0
	Fund AH2051 - N Total:	60.3	530.0	-	530.0

Agency:		Arizona Department of Agriculture
Program:		State Agricultural Laboratory
Fund:	AH2081	Fertilizer Materials Fund (Non-Appropriated)

Program Expenditures		FY 2024 Actuals	FY 2025 Expenditure Plan	FY 2026 Funding Issue	FY 2026 Total Request
AHA-8-1	State Agricultural Laboratory	161.8	435.0	-	435.0
	Fertilizer Materials Fund (Non-Appropriated) Summary Total:	161.8	435.0	<u> </u>	435.0
Non-A	Appropriated Funding				
6000	Personal Services	102.2	119.0	-	119.0
6100	Employee Related Expenditures	46.7	59.5	-	59.5
	Subtotal Personal Services and ERE	149.0	178.5	-	178.5
6200	Professional & Outside Services	-	-	-	-
6500	Travel In-State	-	-	-	-
6600	Travel Out-Of-State	-	-	-	-
6800	Aid To Organizations & Individuals	-	-	-	-
7000	Other Operating Expenditures	12.8	56.5	-	56.5
8100	Capital Outlay	-	-	-	-
8400	Capital Equipment	-	200.0	-	200.0
8500	Non-Capital Equipment	-	-	-	-
9100	Transfers-Out	-	-	-	-
	Expenditure Categories Total:	161.8	435.0	<u> </u>	435.0
	Fund AH2081 - N Total:	161.8	435.0	-	435.0

Agency:	Arizona Department of Agriculture
Program:	State Agricultural Laboratory
Fund: AH3011	Agriculture Designated/Donations Fund (Non-Appropriated)

Program Expenditures		FY 2024 Actuals	FY 2025 Expenditure Plan	FY 2026 Funding Issue	FY 2026 Total Request
AHA-8-1	State Agricultural Laboratory	135.3	87.0	-	87.0
	Agriculture Designated/Donations Fund (Non-Appropriated) Summary Total:	135.3	87.0	-	87.0
Non-	Appropriated Funding				
6000	Personal Services	64.0	66.0	-	66.0
6100	Employee Related Expenditures	33.9	16.0	-	16.0
	Subtotal Personal Services and ERE	97.9	82.0	-	82.0
6200	Professional & Outside Services	-	-	-	-
6500	Travel In-State	0.7	-	-	-
6600	Travel Out-Of-State	10.5	2.5	-	2.5
6800	Aid To Organizations & Individuals	-	-	-	-
7000	Other Operating Expenditures	22.0	2.5	-	2.5
8100	Capital Outlay	-	-	-	-
8400	Capital Equipment	-	-	-	-
8500	Non-Capital Equipment	4.1	-	-	-
9100	Transfers-Out	-	-	-	-
	Expenditure Categories Total:	135.3	87.0		87.0
	Fund AH3011 - N Total:	135.3	87.0	-	87.0
	State Agricultural Laboratory Total:	2,232.5	3,338.9	127.0	3,465.9

Agency:		Arizona Department of Agriculture
Program:		Agricultural Consultation and Training
Fund:	AA1000	General Fund (Appropriated)

Program Expenditures		FY 2024 Actuals	FY 2025 Expenditure Plan	FY 2026 Funding Issue	FY 2026 Total Request
	<u> </u>				
AHA-9-1	Agricultural Consultation and Training	141.5	141.2	-	141.2
AHA-9-2	SLI Agricultural Consultation and Training	133.5	135.7	-	135.7
AHA-9-3	SLI Agricultural Employment Relations Board	23.3	23.3	-	23.3
	General Fund (Appropriated) Summary Total:	298.2	300.2	-	300.2
Appro	priated Funding				
6000	Personal Services	153.4	144.7	-	144.7
6100	Employee Related Expenditures	55.3	57.3	-	57.3
	Subtotal Personal Services and ERE	208.7	202.0	-	202.0
6200	Professional & Outside Services	0.0	-	-	_
6500	Travel In-State	13.9	16.7	-	16.7
6600	Travel Out-Of-State	0.4	3.3	-	3.3
6800	Aid To Organizations & Individuals	-	-	-	-
7000	Other Operating Expenditures	71.5	66.1	-	66.1
8100	Capital Outlay	-	-	-	-
8400	Capital Equipment	-	-	-	-
8500	Non-Capital Equipment	3.7	12.1	-	12.1
9100	Transfers-Out	-	-	-	-
	Expenditure Categories Total:	298.2	300.2		300.2
	Fund AA1000 - A Total:	298.2	300.2	-	300.2

Agency: Arizona Department of Agriculture		
Program:		Agricultural Consultation and Training
Fund:	AH1239	Agricultural Consulting and Training Fund (Non-Appropriated)

Program Expenditures		FY 2024 Actuals	FY 2025 Expenditure Plan	FY 2026 Funding Issue	FY 2026 Total Request
AHA-9-1	Agricultural Consultation and Training	0.0	4.4	-	4.4
A	gricultural Consulting and Training Fund (Non- Appropriated) Summary Total:	0.0	4.4	-	4.4
Non-	Appropriated Funding				
6000	Personal Services	-	-	-	-
6100	Employee Related Expenditures	-	-	-	-
	Subtotal Personal Services and ERE	-		-	-
6200	Professional & Outside Services	-	-	-	-
6500	Travel In-State	-	-	-	-
6600	Travel Out-Of-State	-	1.4	-	1.4
6800	Aid To Organizations & Individuals	-	-	-	-
7000	Other Operating Expenditures	0.0	3.0	-	3.0
8100	Capital Outlay	-	-	-	-
8400	Capital Equipment	-	-	-	-
8500	Non-Capital Equipment	-	-	-	-
9100	Transfers-Out	-	-	-	-
	Expenditure Categories Total:	0.0	4.4		4.4
	Fund AH1239 - N Total:	0.0	4.4	-	4.4

Agency:		Arizona Department of Agriculture
Program:		Agricultural Consultation and Training
Fund: AH	2000	Federal Grants Fund (Non-Appropriated)

Program Expenditures		FY 2024 Actuals	FY 2025 Expenditure Plan	FY 2026 Funding Issue	FY 2026 Total Request
AHA-9-1	Agricultural Consultation and Training	2,484.3	4,452.0	-	4,452.0
	Federal Grants Fund (Non-Appropriated) Summary Total:	2,484.3	4,452.0	-	4,452.0
Non-A	Appropriated Funding				
6000	Personal Services	66.2	100.2	-	100.2
6100	Employee Related Expenditures	41.5	58.7	-	58.7
	Subtotal Personal Services and ERE	107.7	158.9	-	158.9
6200	Professional & Outside Services	95.1	270.0	-	270.0
6500	Travel In-State	0.6	5.4	-	5.4
6600	Travel Out-Of-State	2.0	2.6	-	2.6
6800	Aid To Organizations & Individuals	2,046.7	3,685.4	-	3,685.4
7000	Other Operating Expenditures	45.4	142.2	-	142.2
8100	Capital Outlay	-	-	-	-
8400	Capital Equipment	-	-	-	-
8500	Non-Capital Equipment	0.4	-	-	-
9100	Transfers-Out	186.3	187.5	-	187.5
	Expenditure Categories Total:	2,484.3	4,452.0	<u> </u>	4,452.0
	Fund AH2000 - N Total:	2,484.3	4,452.0	-	4,452.0

Agency:		Arizona Department of Agriculture
Program:		Agricultural Consultation and Training
Fund:	AH2201	Arizona Grain Research Fund (Non-Appropriated)

Program Expenditures		FY 2024 Actuals	FY 2025 Expenditure Plan	FY 2026 Funding Issue	FY 2026 Total Request
AHA-9-4	Commodity Councils and Board and Commission Support	112.1	96.0	-	96.0
Arizona Grain Research Fund (Non-Appropriated) Summary Total:		112.1	96.0	-	96.0
Non-A	Appropriated Funding				
6000	Personal Services	-	-	-	-
6100	Employee Related Expenditures	-	-	-	-
	Subtotal Personal Services and ERE	-	-	-	-
6200	Professional & Outside Services	55.8	48.5	-	48.5
6500	Travel In-State	-	-	-	-
6600	Travel Out-Of-State	-	-	-	-
6800	Aid To Organizations & Individuals	48.8	40.0	-	40.0
7000	Other Operating Expenditures	7.5	7.5	-	7.5
8100	Capital Outlay	-	-	-	-
8400	Capital Equipment	-	-	-	-
8500	Non-Capital Equipment	-	-	-	-
9100	Transfers-Out	-	-	-	-
	Expenditure Categories Total:	112.1	96.0	<u> </u>	96.0
	Fund AH2201 - N Total:	112.1	96.0	-	96.0

Agency:		Arizona Department of Agriculture
Program:		Agricultural Consultation and Training
Fund:	AH2259	Iceberg Lettuce Fund (Non-Appropriated)

Progr	Program Expenditures		FY 2025 Expenditure Plan	FY 2026 Funding Issue	FY 2026 Total Request
AHA-9-4	Commodity Councils and Board and Commission Support	69.0	75.0	-	75.0
	Iceberg Lettuce Fund (Non-Appropriated) Summary Total:	69.0	75.0	-	75.0
Non-A	Appropriated Funding				
6000	Personal Services	-	-	-	-
6100	Employee Related Expenditures	-	-	-	-
	Subtotal Personal Services and ERE	-	-	-	-
6200	Professional & Outside Services	-	-	-	-
6500	Travel In-State	-	-	-	-
6600	Travel Out-Of-State	-	-	-	-
6800	Aid To Organizations & Individuals	59.8	65.8	-	65.8
7000	Other Operating Expenditures	9.2	9.2	-	9.2
8100	Capital Outlay	-	-	-	-
8400	Capital Equipment	-	-	-	-
8500	Non-Capital Equipment	-	-	-	-
9100	Transfers-Out	-	-	-	-
	Expenditure Categories Total:	69.0	75.0		75.0
	Fund AH2259 - N Total:	69.0	75.0	-	75.0

Agency:	Arizona Department of Agriculture
Program:	Agricultural Consultation and Training
Fund: AH22	9 Arizona Citrus Research Council Fund (Non-Appropriated)

Program Expenditures		FY 2024 Actuals	FY 2025 Expenditure Plan	FY 2026 Funding Issue	FY 2026 Total Request
AHA-9-4	Commodity Councils and Board and Commission Support	36.7	80.0	-	80.0
	Arizona Citrus Research Council Fund (Non-Appropriated) Summary Total:	36.7	80.0	-	80.0
Non-A	Appropriated Funding				
6000	Personal Services	-	-	-	-
6100	Employee Related Expenditures	-	-	-	-
	Subtotal Personal Services and ERE	-	-	-	-
6200	Professional & Outside Services	-	-	-	-
6500	Travel In-State	-	-	-	-
6600	Travel Out-Of-State	-	-	-	-
6800	Aid To Organizations & Individuals	29.9	73.2	-	73.2
7000	Other Operating Expenditures	6.8	6.8	-	6.8
8100	Capital Outlay	-	-	-	-
8400	Capital Equipment	-	-	-	-
8500	Non-Capital Equipment	-	-	-	-
9100	Transfers-Out	-	-	-	-
	Expenditure Categories Total:	36.7	80.0		80.0
	Fund AH2299 - N Total:	36.7	80.0	-	80.0

Agency:		Arizona Department of Agriculture				
Program:		Agricultural Consultation and Training				
Fund:	AH2374	Livestock Operator Fire and Flood Assistance Fund (Non-Appropriated)				

Program Expenditures		FY 2024 Actuals	FY 2025 Expenditure Plan	FY 2026 Funding Issue	FY 2026 Total Request
AHA-9-1	Agricultural Consultation and Training	134.3	3,174.0	-	3,174.0
	Livestock Operator Fire and Flood Assistance Fund (Non-Appropriated) Summary Total:	134.3	3,174.0	-	3,174.0
Non-A	Appropriated Funding				
6000	Personal Services	86.3	102.1	-	102.1
6100	Employee Related Expenditures	38.6	47.8	-	47.8
	Subtotal Personal Services and ERE	124.9	149.9	-	149.9
6200	Professional & Outside Services	-	-	-	-
6500	Travel In-State	1.7	9.9	-	9.9
6600	Travel Out-Of-State	-	-	-	-
6800	Aid To Organizations & Individuals	-	3,000.0	-	3,000.0
7000	Other Operating Expenditures	3.5	14.2	-	14.2
8100	Capital Outlay	-	-	-	-
8400	Capital Equipment	-	-	-	-
8500	Non-Capital Equipment	4.3	-	-	-
9100	Transfers-Out	-	-	-	-
	Expenditure Categories Total:	134.3	3,174.0		3,174.0
	Fund AH2374 - N Total:	134.3	3,174.0	-	3,174.0

Agency:		Arizona Department of Agriculture			
Program:		Agricultural Consultation and Training			
Fund:	AH2378	Livestock and Crop Conservation Fund (Non-Appropriated)			

Program Expenditures		FY 2024 Actuals	FY 2025 Expenditure Plan	FY 2026 Funding Issue	FY 2026 Total Request
AHA-9-1	Agricultural Consultation and Training	2.5	112.1	-	112.1
	Livestock and Crop Conservation Fund (Non-Appropriated) Summary Total:	2.5	112.1	-	112.1
Non-A	Appropriated Funding				
6000	Personal Services	0.7	0.8	-	0.8
6100	Employee Related Expenditures	0.2	0.3	-	0.3
	Subtotal Personal Services and ERE	0.9	1.1	-	1.1
6200	Professional & Outside Services	-	0.1	-	0.1
6500	Travel In-State	-	2.0	-	2.0
6600	Travel Out-Of-State	-	-	-	-
6800	Aid To Organizations & Individuals	-	105.0	-	105.0
7000	Other Operating Expenditures	1.5	3.9	-	3.9
8100	Capital Outlay	-	-	-	-
8400	Capital Equipment	-	-	-	-
8500	Non-Capital Equipment	-	-	-	-
9100	Transfers-Out	-	-	-	-
	Expenditure Categories Total:	2.5	112.1		112.1
	Fund AH2378 - N Total:	2.5	112.1	-	112.1

Agency:		Arizona Department of Agriculture
Program:		Agricultural Consultation and Training
Fund: Al	H2436	Agriculture Administrative Support Fund (Non-Appropriated)

Progr	Program Expenditures		FY 2025 Expenditure Plan	FY 2026 Funding Issue	FY 2026 Total Request
AHA-9-1	Agricultural Consultation and Training				
AHA-9-4	Commodity Councils and Board and Commission Support	41.7	49.0	-	49.0
A	Agriculture Administrative Support Fund (Non-Appropriated) Summary Total:	41.7	49.0	-	49.0
Non-A	Appropriated Funding				
6000	Personal Services	27.9	30.6	-	30.6
6100	Employee Related Expenditures	8.7	10.1	-	10.1
	Subtotal Personal Services and ERE	36.7	40.7	-	40.7
6200	Professional & Outside Services	-	-	-	-
6500	Travel In-State	1.7	3.5	-	3.5
6600	Travel Out-Of-State	-	-	-	-
6800	Aid To Organizations & Individuals	-	-	-	-
7000	Other Operating Expenditures	3.3	4.8	-	4.8
8100	Capital Outlay	-	-	-	-
8400	Capital Equipment	-	-	-	-
8500	Non-Capital Equipment	-	-	-	-
9100	Transfers-Out	-	-	-	-
	Expenditure Categories Total:	41.7	49.0		49.0
	Fund AH2436 - N Total:	41.7	49.0	-	49.0

Agency:		Arizona Department of Agriculture
Program:		Agricultural Consultation and Training
Fund:	AH3011	Agriculture Designated/Donations Fund (Non-Appropriated)

Progi	ram Expenditures	FY 2024 Actuals	FY 2025 Expenditure Plan	FY 2026 Funding Issue	FY 2026 Total Request
AHA-9-1	Agricultural Consultation and Training	312.6	373.6	-	373.6
	Agriculture Designated/Donations Fund (Non-Appropriated) Summary Total:	312.6	373.6	-	373.6
Non-	Appropriated Funding				
6000	Personal Services	173.3	193.7	-	193.7
6100	Employee Related Expenditures	72.7	84.0	-	84.0
	Subtotal Personal Services and ERE	246.0	277.7	-	277.7
6200	Professional & Outside Services	-	0.6	-	0.6
6500	Travel In-State	6.2	11.8	-	11.8
6600	Travel Out-Of-State	4.1	5.2	-	5.2
6800	Aid To Organizations & Individuals	-	-	-	-
7000	Other Operating Expenditures	8.9	23.4	-	23.4
8100	Capital Outlay	-	-	-	-
8400	Capital Equipment	-	-	-	-
8500	Non-Capital Equipment	0.4	5.0	-	5.0
9100	Transfers-Out	47.1	49.9	-	49.9
	Expenditure Categories Total:	312.6	373.6		373.6
	Fund AH3011 - N Total:	312.6	373.6	-	373.6
	Agricultural Consultation and Training Total:	3,491.4	8,716.3	-	8,716.3

Agency:		Arizona Department of Agriculture
Program:		Commodity Development and Promotion
Fund: A	AH2458	Commodity Promotion Fund (Non-Appropriated)

Prog	ram Expenditures	FY 2024 Actuals	FY 2025 Expenditure Plan	FY 2026 Funding Issue	FY 2026 Total Request
AHA-10-	AHA-10-1 Commodity Development and Promotion  Commodity Promotion Fund (Non-Appropriated) Summary Total:		5.0	-	5.0
С			5.0	-	5.0
Non-	Appropriated Funding				
6000	Personal Services	-	-	-	-
6100	Employee Related Expenditures	-	-	-	-
	Subtotal Personal Services and ERE	-	-	-	-
6200	Professional & Outside Services	-	-	-	-
6500	Travel In-State	-	-	-	-
6600	Travel Out-Of-State	-	-	-	-
6800	Aid To Organizations & Individuals	-	-	-	-
7000	Other Operating Expenditures	5.0	5.0	-	5.0
8100	Capital Outlay	-	-	-	-
8400	Capital Equipment	-	-	-	-
8500	Non-Capital Equipment	-	-	-	-
9100	Transfers-Out	-	-	-	-
	Expenditure Categories Total:	5.0	5.0		5.0
	Fund AH2458 - N Total:	5.0	5.0	_	5.0

Agency:		Arizona Department of Agriculture
Program:		Commodity Development and Promotion
Fund:	CR2000	Federal Grants Fund (Non-Appropriated)

Program Expenditures		FY 2024 Actuals	FY 2025 Expenditure Plan	FY 2026 Funding Issue	FY 2026 Total Request
AHA-10-1	Commodity Development and Promotion	497.1	212.5	-	212.5
	Federal Grants Fund (Non-Appropriated) Summary Total:	497.1	212.5	-	212.5
Non-A	Appropriated Funding				
6000	Personal Services	362.6	125.0	-	125.0
6100	Employee Related Expenditures	134.4	62.3	-	62.3
	Subtotal Personal Services and ERE	497.1	187.3	-	187.3
6200	Professional & Outside Services	-	-	-	-
6500	Travel In-State	-	9.7	-	9.7
6600	Travel Out-Of-State	-	-	-	-
6800	Aid To Organizations & Individuals	-	-	-	-
7000	Other Operating Expenditures	-	15.5	-	15.5
8100	Capital Outlay	-	-	-	_
8400	Capital Equipment	-	-	-	-
8500	Non-Capital Equipment	-	-	-	-
9100	Transfers-Out	-	-	-	-
	Expenditure Categories Total:	497.1	212.5		212.5
	Fund CR2000 - N Total:	497.1	212.5	-	212.5

Agency:		Arizona Department of Agriculture			
Program:		Commodity Development and Promotion			
Fund:	CR2013	Cotton Research and Protection Council Fund (Non-Appropriated)			

Program Expenditures		FY 2024 Actuals	FY 2025 Expenditure Plan	FY 2026 Funding Issue	FY 2026 Total Request
AHA-10-	1 Commodity Development and Promotion	3,191.8	5,059.1	-	5,059.1
	Cotton Research and Protection Council Fund (Non-Appropriated) Summary Total:	3,191.8	5,059.1	-	5,059.1
Non-	Appropriated Funding				
6000	Personal Services	1,323.9	1,695.0	-	1,695.0
6100	Employee Related Expenditures	483.9	640.0	-	640.0
	Subtotal Personal Services and ERE	1,807.8	2,335.0	-	2,335.0
6200	Professional & Outside Services	5.0	168.8	-	168.8
6500	Travel In-State	3.2	9.0	-	9.0
6600	Travel Out-Of-State	15.9	30.0	-	30.0
6800	Aid To Organizations & Individuals	-	-	-	-
7000	Other Operating Expenditures	1,253.3	1,740.3	-	1,740.3
8100	Capital Outlay	53.3	500.0	-	500.0
8400	Capital Equipment	24.2	227.5	-	227.5
8500	Non-Capital Equipment	29.2	48.5	-	48.5
9100	Transfers-Out	-	-	-	-
	Expenditure Categories Total:	3,191.8	5,059.1		5,059.1
	Fund CR2013 - N Total:	3,191.8	5,059.1	-	5,059.1
	Commodity Development and Promotion Total:	3,693.9	5,276.6	-	5,276.6

Agency:		Arizona Department of Agriculture
Program:		Weights and Measures
Fund:	AA1000	General Fund (Appropriated)

Program Expenditures		FY 2024 Actuals	FY 2025 Expenditure Plan	FY 2026 Funding Issue	FY 2026 Total Request
AHA-11-	AHA-11-1 Weights and Measures		1,320.8	-	1,320.8
	General Fund (Appropriated) Summary Total:	932.6	1,320.8	-	1,320.8
Appr	opriated Funding				
6000	Personal Services	502.0	622.1	-	622.1
6100	Employee Related Expenditures	221.5	311.0	-	311.0
	Subtotal Personal Services and ERE	723.5	933.1	-	933.1
6200	Professional & Outside Services	29.7	-	-	-
6500	Travel In-State	130.4	280.6	-	280.6
6600	Travel Out-Of-State	-	-	-	-
6800	Aid To Organizations & Individuals	-	-	-	-
7000	Other Operating Expenditures	46.3	39.5	-	39.5
8100	Capital Outlay	-	-	-	-
8400	Capital Equipment	-	30.0	-	30.0
8500	Non-Capital Equipment	2.7	37.6	-	37.6
9100	Transfers-Out	-	-	-	-
	Expenditure Categories Total:	932.6	1,320.8	<u> </u>	1,320.8
	Fund AA1000 - A Total:	932.6	1,320.8	_	1,320.8

Agency:		Arizona Department of Agriculture
Program:		Weights and Measures
Fund:	AH2050	Pest Management Trust Fund (Non-Appropriated)

Prog	ram Expenditures	FY 2024 Actuals	FY 2025 Expenditure Plan	FY 2026 Funding Issue	FY 2026 Total Request
AHA-11-	1 Weights and Measures	-	-	-	-
Pe	st Management Trust Fund (Non-Appropriated) Summary Total:	-	-	-	-
Non-	Appropriated Funding				
6000	Personal Services	-	-	-	-
6100	Employee Related Expenditures	-	-	-	-
	Subtotal Personal Services and ERE	-	-	-	-
6200	Professional & Outside Services	-	-	-	-
6500	Travel In-State	-	-	-	-
6600	Travel Out-Of-State	-	-	-	-
6800	Aid To Organizations & Individuals	-	-	-	-
7000	Other Operating Expenditures	-	-	-	-
8100	Capital Outlay	-	-	-	-
8400	Capital Equipment	-	-	-	-
8500	Non-Capital Equipment	-	-	-	-
9100	Transfers-Out	-	-	-	-
	Expenditure Categories Total:				_
	Fund AH2050 - N Total:	-	-	-	-

Agency:		Arizona Department of Agriculture
Program:		Weights and Measures
Fund:	AH2226	Air Quality Fund (Appropriated)

Progi	ram Expenditures	FY 2024 Actuals	FY 2025 Expenditure Plan	FY 2026 Funding Issue	FY 2026 Total Request
AHA-11-	1 Weights and Measures	1,583.3	1,615.7	-	1,615.7
A	ir Quality Fund (Appropriated) Summary Total:	1,583.3	1,615.7		1,615.7
Appr	opriated Funding				
6000	Personal Services	745.9	785.2	-	785.2
6100	Employee Related Expenditures	339.6	358.5	-	358.5
	Subtotal Personal Services and ERE	1,085.6	1,143.7	-	1,143.7
6200	Professional & Outside Services	160.2	275.3	-	275.3
5500	Travel In-State	125.5	-	-	-
600	Travel Out-Of-State	14.2	22.8	-	22.8
6800	Aid To Organizations & Individuals	-	-	-	-
7000	Other Operating Expenditures	189.4	170.4	-	170.4
3100	Capital Outlay	-	-	-	-
3400	Capital Equipment	-	-	-	-
3500	Non-Capital Equipment	8.5	3.5	-	3.5
9100	Transfers-Out	-	-	-	-
	Expenditure Categories Total:	1,583.3	1,615.7		1,615.7
	Fund AH2226 - A Total:	1,583.3	1,615.7	-	1,615.7
	Weights and Measures Total:	2,515.9	2,936.5	-	2,936.5

Agency:		Arizona Department of Agriculture
Program:		Pest Management
Fund:	AH2000	Federal Grants Fund (Appropriated)

Prog	ıram Expenditures	FY 2024 Actuals	FY 2025 Expenditure Plan	FY 2026 Funding Issue	FY 2026 Total Request
AHA-12	-1 Pest Management	-	-	-	-
	Federal Grants Fund (Appropriated) Summary Total:	-	-	-	-
Аррі	ropriated Funding				
6000	Personal Services	-	-	-	-
6100	Employee Related Expenditures	-	-	-	-
	Subtotal Personal Services and ERE	-	-	-	-
6200	Professional & Outside Services	-	-	-	-
6500	Travel In-State	-	-	-	-
6600	Travel Out-Of-State	-	-	-	-
6800	Aid To Organizations & Individuals	-	-	-	-
7000	Other Operating Expenditures	-	-	-	-
8100	Capital Outlay	-	-	-	-
8400	Capital Equipment	-	-	-	-
8500	Non-Capital Equipment	-	-	-	-
9100	Transfers-Out	-	-	-	-
	Expenditure Categories Total:				
	Fund AH2000 - A Total:	-	-	-	-

Agency:	Arizona Department of Agriculture	
Program:	Pest Management	
Fund: AH2000	Federal Grants Fund (Non-Appropriated)	

Progra	am Expenditures	FY 2024 Actuals	FY 2025 Expenditure Plan	FY 2026 Funding Issue	FY 2026 Total Request
AHA-12-1	Pest Management	55.1	33.9	-	33.9
	Federal Grants Fund (Non-Appropriated) Summary Total:	55.1	33.9	-	33.9
Non-A	Appropriated Funding				
6000	Personal Services	-	-	-	-
6100	Employee Related Expenditures	-	-	-	-
	Subtotal Personal Services and ERE	-	-	-	-
6200	Professional & Outside Services	-	-	-	-
6500	Travel In-State	30.0	20.0	-	20.0
6600	Travel Out-Of-State	2.6	-	-	-
6800	Aid To Organizations & Individuals	-	-	-	-
7000	Other Operating Expenditures	22.5	13.9	-	13.9
8100	Capital Outlay	_	_	-	_
8400	Capital Equipment	_	_	-	_
8500	Non-Capital Equipment	-	-	-	-
9100	Transfers-Out	-	-	-	-
	Expenditure Categories Total:	55.1	33.9		33.9
	Fund AH2000 - N Total:	55.1	33.9	-	33.9

Agency:		Arizona Department of Agriculture
Program		Pest Management
Fund:	AH2050	Pest Management Trust Fund (Non-Appropriated)

Prog	ram Expenditures	FY 2024 Actuals	FY 2025 Expenditure Plan	FY 2026 Funding Issue	FY 2026 Total Request
AHA-12-	1 Pest Management	1,289.1	1,500.0	-	1,500.0
Pe	st Management Trust Fund (Non-Appropriated) Summary Total:	1,289.1	1,500.0	-	1,500.0
Non-	Appropriated Funding				
6000	Personal Services	813.1	950.0	-	950.0
6100	Employee Related Expenditures	334.8	360.0	-	360.0
	Subtotal Personal Services and ERE	1,147.9	1,310.0	-	1,310.0
6200	Professional & Outside Services	-	40.0	-	40.0
6500	Travel In-State	33.0	40.0	-	40.0
6600	Travel Out-Of-State	2.7	3.0	-	3.0
6800	Aid To Organizations & Individuals	-	-	-	-
7000	Other Operating Expenditures	95.3	97.0	-	97.0
8100	Capital Outlay	-	-	-	-
8400	Capital Equipment	-	-	-	-
8500	Non-Capital Equipment	10.3	10.0	-	10.0
9100	Transfers-Out	-	-	-	-
	Expenditure Categories Total:	1,289.1	1,500.0		1,500.0
	Fund AH2050 - N Total:	1,289.1	1,500.0	-	1,500.0
	Pest Management Total:	1,344.2	1,533.9	-	1,533.9

		FY 2024 Actuals	FY 2025 Expenditure Plan	FY 2026 Funding Issue	FY 2026 Total Request
Prograr	m: AHA-1-0 Food Safety and Quality As	surance			
FTE					
	FTE	133.2	133.2	2.0	135.2
	Expenditure Category Total:	-	-		-
		<del></del> -			
	Source iated Funds				
		04.0	04.0	0.0	00.0
AA1000	General Fund (Appropriated)	21.6 21.6	21.6 21.6	2.0 2.0	23.6 23.6
Non-App	Appropriated Funds Total: propriated Funds	21.0	21.6	2.0	23.0
AH2000	Federal Grants Fund (Non-Appropriated)	6.3	6.3	-	6.3
AH2022	State Egg Inspection Fund (Non-Appropriated)	23.0	23.0	-	23.0
AH2113	Arizona Federal-State Inspection Fund (Non-Appropriated)	80.3	80.3	-	80.3
AH2260	Citrus, Fruit and Vegetable Revolving Fund (Non-Appropriated)	2.0	2.0	-	2.0
	Non-Appropriated Funds Total:	111.6	111.6	-	111.6
	Fund Source Total:	133.2	133.2	2.0	135.2
Perso	nal Services				
	Personal Services	7,573.6	7,402.9	124.1	7,527.0
	Expenditure Category Total:	7,573.6	7,402.9	124.1	7,527.0
Fund	Source				
Appropr	iated Funds				
AA1000	General Fund (Appropriated)	1,099.0	1,193.1	124.1	1,317.2
Non-App	Appropriated Funds Total:	1,099.0	1,193.1	124.1	1,317.2
AH2000	Federal Grants Fund (Non-Appropriated)	401.3	466.1	_	466.1
AH2022	State Egg Inspection Fund (Non-Appropriated)	1,161.8	1,280.0	-	1,280.0
AH2113	Arizona Federal-State Inspection Fund (Non-Appropriated)	4,757.2	4,281.7	-	4,281.7
AH2260	Citrus, Fruit and Vegetable Revolving Fund (Non-Appropriated)	154.2	182.0		182.0
	Non-Appropriated Funds Total:	6,474.6	6,209.8	-	6,209.8
	Fund Source Total:	7,573.6	7,402.9	124.1	7,527.0

Date Printed: 9/3/2024 9:52:44 AM

Agency	Arizona Department of Agri	culture			
		FY 2024 Actuals	FY 2025 Expenditure Plan	FY 2026 Funding Issue	FY 2026 Total Request
Prograr	n: AHA-1-0 Food Safety and Quality As	surance			
Emplo	oyee Related Expenditures				
	Employee Related Expenses	-	3,209.7	56.2	3,265.9
	FICA Taxes	566.0	-	-	-
	Medical Insurance	1,227.6	-	-	-
	Basic Life	0.9	-	-	
	Long-Term Disability (ASRS)	8.3	-	-	
	Dental Insurance	7.9	-	-	
	Workers' Compensation	51.4	-	-	-
	Arizona State Retirement System	670.2	-	-	-
	Personnel Board Pro-Rata Charges	65.2	-	-	
	Information Technology Pro Rata Charge	46.2	-	-	
	Accumulated Sick Leave Fund Charge	23.5	-	-	
	Expenditure Category Total:	2,667.2	3,209.7	56.2	3,265.9
Fund	Source				
Appropr	iated Funds				
AA1000	General Fund (Appropriated)	467.0	562.0	56.2	618.2
Non-App	Appropriated Funds Total:	467.0	562.0	56.2	618.2
AH2000	Federal Grants Fund (Non-Appropriated)	169.2	238.0	-	238.0
AH2022	State Egg Inspection Fund (Non-Appropriated)	443.5	502.0	-	502.0
AH2113	Arizona Federal-State Inspection Fund (Non-Appropriated)	1,521.5	1,814.1	-	1,814.1
AH2260	Citrus, Fruit and Vegetable Revolving Fund (Non-Appropriated)	66.0	93.6	-	93.6
	Non-Appropriated Funds Total:	2,200.2	2,647.7	-	2,647.7
	Fund Source Total:	2,667.2	3,209.7	56.2	3,265.9
Profes	ssional & Outside Services				
	Professional and Outside Services	-	1,611.6	107.7	1,719.3
	Temporary Agency Services	0.1	-	<del>-</del>	
	Other Professional & Outside Services	1,835.4	-	<del>-</del>	
	Expenditure Category Total:	1,835.5	1,611.6	107.7	1,719.3

**Fund Source** 

Date Printed:

**Appropriated Funds** 

Agency:	Arizona Department of Agr	iculture			
		FY 2024 Actuals	FY 2025 Expenditure Plan	FY 2026 Funding Issue	FY 2026 Total Request
Program	: AHA-1-0 Food Safety and Quality As	ssurance	-		
AA1000	General Fund (Appropriated)	-	-	107.7	107.7
Non-Appı	Appropriated Funds Total:	-		107.7	107.7
AH2000	Federal Grants Fund (Non-Appropriated)	147.2	61.2	_	61.2
AH2022	State Egg Inspection Fund (Non-Appropriated)	0.1	150.0	-	150.0
AH2113	Arizona Federal-State Inspection Fund (Non-Appropriated)	1,386.9	997.4	-	997.4
AH2368	Leafy Green Marketing Committee Fund (Non-Appropriated)	301.3	403.0	<u>-</u>	403.0
	Non-Appropriated Funds Total:	1,835.5	1,611.6	<u> </u>	1,611.6
	Fund Source Total:	1,835.5	1,611.6	107.7	1,719.3
Travel	In-State				
	Travel In-State	-	705.5	74.4	779.9
	Mileage - Private Vehicle	44.1	-	-	-
	Motor Pool Charges	522.5	-	-	-
	Lodging	46.9	-	-	-
	Meals with Overnight Stay	21.8	-	-	-
	Meals without Overnight Stay	1.6	-	-	-
	Other Miscellaneous In- State Travel	0.0	-	-	-
	Expenditure Category Total:	636.9	705.5	74.4	779.9
Fund S					
Approprie AA1000	Concret Fund (Appropriated)	277.2	284.0	74.4	358.4
AA 1000	General Fund (Appropriated)  Appropriated Funds Total:	277.2	284.0	74.4 74.4	358.4
Non-Appı	ropriated Funds	211.2	204.0	74.4	356.4
AH2000	Federal Grants Fund (Non-Appropriated)	36.0	63.2	-	63.2
AH2022	State Egg Inspection Fund (Non-Appropriated)	116.6	120.0	-	120.0
AH2113	Arizona Federal-State Inspection Fund (Non-Appropriated)	205.4	221.5	-	221.5
AH2260	Citrus, Fruit and Vegetable Revolving Fund (Non-Appropriated)	-	13.3	-	13.3
AH2368	Leafy Green Marketing Committee Fund (Non-Appropriated)	1.8	3.5	<u>-</u>	3.5
	Non-Appropriated Funds Total:	359.6	421.5	<u> </u>	421.5

Agency	: Arizona Department of Agri	FY 2024	FY 2025 Expenditure	FY 2026 Funding	FY 2026 Tota
		Actuals	Plan	Issue	Request
Prograr	n: AHA-1-0 Food Safety and Quality As	surance			
	Fund Source Total:	636.9	705.5	74.4	779.9
Travel	I Out-Of-State				
	Travel Out of State	-	75.5	-	75.5
	Airfare and Other Common Carrier Charges	12.9	-	-	
	Car Rental Out-of-State	0.3	-	-	
	Lodging Out-of-State	22.2	-	-	
	Lodging Out-of-Country	1.4	-	-	
	Meals with Overnight Stay	7.0	-	-	
	Meals with Overnight Stay Out-of-Country	0.4	-	-	
	Other Miscellaneous Out-of- State Travel	2.6	-	<u>-</u>	
	Expenditure Category Total:	46.8	75.5	-	75.
Fund	Source				
Appropr	iated Funds				
AA1000	General Fund (Appropriated)	6.9	10.0	-	10.0
	Appropriated Funds Total:	6.9	10.0	-	10.0
Non-App	propriated Funds				
AH2000	Federal Grants Fund (Non-Appropriated)	6.8	5.5	-	5.5
AH2022	State Egg Inspection Fund (Non-Appropriated)	11.0	12.0	-	12.0
AH2113	Arizona Federal-State Inspection Fund (Non-Appropriated)	13.5	32.5	-	32.
AH2260	Citrus, Fruit and Vegetable Revolving Fund (Non-Appropriated)	(1.0)	5.0	-	5.0
AH2368	Leafy Green Marketing Committee Fund (Non-Appropriated)	9.6	10.5	-	10.9
	Non-Appropriated Funds Total:	39.9	65.5	-	65.
	Fund Source Total:	46.8	75.5	-	75.
Aid To	Organizations & Individuals				
	Aid to Organizations and Individuals	-	45.2	-	45.2
	Aid to Other Organizations	45.0	-	-	
	Expenditure Category Total:	45.0	45.2	-	45.2

**Fund Source** 

Agency:	Arizona Department of Agr	iculture			
		FY 2024 Actuals	FY 2025 Expenditure Plan	FY 2026 Funding Issue	FY 2026 Total Request
Program	: AHA-1-0 Food Safety and Quality As	surance			
Non-Appr	ropriated Funds				
AH2000	Federal Grants Fund (Non-Appropriated)	45.0	45.2	-	45.2
	Non-Appropriated Funds Total:	45.0	45.2	-	45.2
	Fund Source Total:	45.0	45.2	-	45.2
Other (	Operating Expenditures				
	Other Operating Expenses	-	1,976.1	20.4	1,996.5
	Risk Management Charges to State Agencies	44.1	-	-	-
	Internal Service Computer Processing, Hosting, Maintenance and Support Costs	22.6	-	-	-
	External Programming and System Development Costs	60.9	-	-	-
	Charges Imposed Related to AFIS.	7.6	-	-	
	External Telecommunications Charges	89.5	-	-	
	Electricity	15.6	-	-	
	Sanitation Waste Disposal	4.8	-	-	
	Water	1.2	-	-	
	Gas & Fuel Oil for Buildings	0.3	-	-	
	Building Rent Charges to State Agencies	6.0	-	-	
	Certificate of Participation (COP) Building Rent Charges to State Agencies	118.7	-	-	
	Rental of Land & Buildings	3.5	-	-	
	Miscellaneous Rent	8.3	-	-	
	Other Internal Services	851.6	-	-	
	Repair & Maintenance - Buildings	23.5	-	-	
	Repair & Maintenance - Vehicles	0.8	-	-	
	Repair & Maintenance - Computer Equipment	2.1	-	-	
	Repair & Maintenance - Other Equipment	7.4	-	-	
	Repair & Maintenance - Other	69.9	-	-	
	Software Support, Maintenance Short-term Licensing	112.5	-	-	
	Uniforms	40.4	-	-	
	Office Supplies	56.8	-	-	
	Computer Supplies	3.8	-	-	
	Housekeeping Supplies	5.5	-	-	

		FY 2024 Actuals	FY 2025 Expenditure Plan	FY 2026 Funding Issue	FY 2026 Total Request
Progra	m: AHA-1-0 Food Safety and Quality As	surance			
	Medical and Dental Supplies	0.8	-	-	-
	Other Operating Supplies	83.7	-	-	-
	Conference Registration / Attendance Fees	27.2	-	-	-
	Other Education & Training Costs	31.2	-	-	-
	Internal Printing	2.3	-	-	-
	External Printing	4.0	-	-	-
	Postage & Delivery	13.7	-	-	-
	Dues	2.6	-	-	-
	Books, Subscriptions & Publications	12.2	-	-	-
	Other Miscellaneous Operating	0.5	-	-	-
	Expenditure Category Total:	1,735.7	1,976.1	20.4	1,996.5
AA1000	General Fund (Appropriated)  Appropriated Funds Total:	165.6 <b>165.6</b>	144.9 144.9	20.4 20.4	165.3
		<del></del>			
Non-Ap				20.4	165.3
	propriated Funds				165.3
AH2000	Federal Grants Fund (Non-Appropriated)	67.3	106.5	-	
		67.3 87.5	106.5 76.3		106.5
AH2022	Federal Grants Fund (Non-Appropriated) State Egg Inspection Fund (Non-			- -	106.5 76.3
AH2022 AH2113	Federal Grants Fund (Non-Appropriated) State Egg Inspection Fund (Non-Appropriated) Arizona Federal-State Inspection Fund	87.5	76.3	- - -	106.5 76.3
AH2022 AH2113 AH2260	Federal Grants Fund (Non-Appropriated) State Egg Inspection Fund (Non-Appropriated) Arizona Federal-State Inspection Fund (Non-Appropriated) Citrus, Fruit and Vegetable Revolving Fund	87.5 1,149.8	76.3 1,503.6	- - - -	106.5 76.3 1,503.6 38.7
AH2022 AH2113 AH2260	Federal Grants Fund (Non-Appropriated) State Egg Inspection Fund (Non-Appropriated) Arizona Federal-State Inspection Fund (Non-Appropriated) Citrus, Fruit and Vegetable Revolving Fund (Non-Appropriated) Leafy Green Marketing Committee Fund	87.5 1,149.8 33.8	76.3 1,503.6 38.7	- - - -	106.5 76.3 1,503.6 38.7 106.1
AH2022 AH2113 AH2260	Federal Grants Fund (Non-Appropriated) State Egg Inspection Fund (Non-Appropriated) Arizona Federal-State Inspection Fund (Non-Appropriated) Citrus, Fruit and Vegetable Revolving Fund (Non-Appropriated) Leafy Green Marketing Committee Fund (Non-Appropriated)	87.5 1,149.8 33.8 231.7	76.3 1,503.6 38.7 106.1	20.4	106.5 76.3 1,503.6 38.7
AH2022 AH2113 AH2260 AH2368	Federal Grants Fund (Non-Appropriated) State Egg Inspection Fund (Non-Appropriated) Arizona Federal-State Inspection Fund (Non-Appropriated) Citrus, Fruit and Vegetable Revolving Fund (Non-Appropriated) Leafy Green Marketing Committee Fund (Non-Appropriated) Non-Appropriated Funds Total:	87.5 1,149.8 33.8 231.7	76.3 1,503.6 38.7 106.1 1,831.2	- - - -	106.5 76.3 1,503.6 38.7 106.1
AH2022 AH2113 AH2260 AH2368	Federal Grants Fund (Non-Appropriated) State Egg Inspection Fund (Non-Appropriated) Arizona Federal-State Inspection Fund (Non-Appropriated) Citrus, Fruit and Vegetable Revolving Fund (Non-Appropriated) Leafy Green Marketing Committee Fund (Non-Appropriated)  Non-Appropriated Funds Total: Fund Source Total:	87.5 1,149.8 33.8 231.7	76.3 1,503.6 38.7 106.1 1,831.2	- - - -	106.5 76.3 1,503.6 38.7 106.1
AH2000 AH2022 AH2113 AH2260 AH2368	Federal Grants Fund (Non-Appropriated) State Egg Inspection Fund (Non-Appropriated) Arizona Federal-State Inspection Fund (Non-Appropriated) Citrus, Fruit and Vegetable Revolving Fund (Non-Appropriated) Leafy Green Marketing Committee Fund (Non-Appropriated) Non-Appropriated Funds Total: Fund Source Total:	87.5 1,149.8 33.8 231.7	76.3 1,503.6 38.7 106.1 1,831.2 1,976.1	- - - -	106.5 76.3 1,503.6 38.7 106.1 1,831.2 1,996.5

**Fund Source** 

Non-Appropriated Funds

		FY 2024 Actuals	FY 2025 Expenditure Plan	FY 2026 Funding Issue	FY 2026 Total Request
Progran	n: AHA-1-0 Food Safety and Quality As	surance			
AH2113	Arizona Federal-State Inspection Fund (Non-Appropriated)	10.1	5,300.0	-	5,300.0
	Non-Appropriated Funds Total:	10.1	5,300.0	-	5,300.0
	Fund Source Total:	10.1	5,300.0		5,300.0
Capita	ıl Equipment				
	Furniture – Capital Purchase	8.6	-	-	-
	Expenditure Category Total:	8.6	<u> </u>	-	
Fund	Source				
lon-App	propriated Funds				
AH2113	Arizona Federal-State Inspection Fund (Non-Appropriated)	8.6	-	-	-
	Non-Appropriated Funds Total:	8.6	-	-	
	Fund Source Total:	8.6		<u> </u>	
Non-C	apital Equipment				
	Non-Capital Resources	-	457.3	1.5	458.8
	Furniture - Non-Capital Purchase	10.4	-	-	
	Computer Equipment – Non- Capitalized Purchases	194.0	-	-	
	Purchased or licensed software / website	0.4		<u> </u>	
	Expenditure Category Total:	204.8	457.3	1.5	458.8
Fund	Source				
Appropr	iated Funds				
AA1000	General Fund (Appropriated)	1.8	-	1.5	1.5
Non-App	Appropriated Funds Total:	1.8	<u> </u>	1.5	1.5
AH2000	Federal Grants Fund (Non-Appropriated)	2.4	-	-	
AH2022	State Egg Inspection Fund (Non-Appropriated)	11.4	20.0	-	20.0
AH2113	Arizona Federal-State Inspection Fund (Non-Appropriated)	188.1	426.8	-	426.8
AH2260	Citrus, Fruit and Vegetable Revolving Fund (Non-Appropriated)	1.1	10.5	-	10.5
	Non Annoquisted Founds Totals	203.1	457.3		457.3
	Non-Appropriated Funds Total: Fund Source Total:	204.8	457.5		457.0

Agency:	Arizona Department of Agri	culture			
		FY 2024 Actuals	FY 2025 Expenditure Plan	FY 2026 Funding Issue	FY 2026 Total Request
Program: A	HA-1-0 Food Safety and Quality As	surance			
Transfers-Out					
Transfers	<b>S</b>	-	590.0	-	590.0
Indirect C to Cost A	Cost Transfers Out – Not Subject Ilocation	61.6	-	-	-
Federal T	ransfers Out	458.8	-	-	-
	Expenditure Category Total:	520.4	590.0	-	590.0
Fund Source					
Non-Appropriated	Funds				
AH2000 Federal C	Grants Fund (Non-Appropriated)	520.4	590.0	-	590.0
	Non-Appropriated Funds Total:	520.4	590.0	-	590.0
	Fund Source Total:	520.4	590.0	-	590.0

#### **Employee Retirement Coverage**

Retirement System	FTE	Personal Services	Fund#
Arizona State Retirement System	21.6	1,193.1	AA1000-A
Arizona State Retirement System	6.3	466.1	AH2000-N
Arizona State Retirement System	23.0	1,280.0	AH2022-N
Arizona State Retirement System	80.3	4,281.7	AH2113-N
Arizona State Retirement System	2.0	182.0	AH2260-N

Sub Program: AHA-1-1 Animal Products Food Safety and Quality Inspection

Agency:	Arizona Department of Agri	culture			
		FY 2024 Actuals	FY 2025 Expenditure Plan	FY 2026 Funding Issue	FY 2026 Total Request
Program:	AHA-1-0 Food Safety and Quality As	surance			
Sub Progra	am: AHA-1-1 Animal Products Food Safe	ty and Quality	Inspection		
FTE					
F7	TE .	44.6	44.6	1.0	45.6
	Expenditure Category Total:	-	-	-	-
Fund Sou	ırce				
Appropriate	d Funds				
AA1000 G	eneral Fund (Appropriated)	21.6	21.6	1.0	22.6
Non-Approp	Appropriated Funds Total:	21.6	21.6	1.0	22.6
	ate Egg Inspection Fund (Non- propriated)	23.0	23.0	-	23.0
	Non-Appropriated Funds Total:	23.0	23.0	-	23.0
	Fund Source Total:	44.6	44.6	1.0	45.6
Personal	Services				
Pe	ersonal Services	2,260.8	2,473.1	67.6	2,540.7
	Expenditure Category Total:	2,260.8	2,473.1	67.6	2,540.7
Fund Sou	irce				
Appropriate	d Funds				
AA1000 G	eneral Fund (Appropriated)	1,099.0	1,193.1	67.6	1,260.7
Non-Approp	Appropriated Funds Total:	1,099.0	1,193.1	67.6	1,260.7
AH2022 St	ate Egg Inspection Fund (Non- opropriated)	1,161.8	1,280.0	-	1,280.0
	Non-Appropriated Funds Total:	1,161.8	1,280.0	-	1,280.0
	Fund Source Total:	2,260.8	2,473.1	67.6	2,540.7

Agency	: Arizona Department of Agri	culture			
		FY 2024 Actuals	FY 2025 Expenditure Plan	FY 2026 Funding Issue	FY 2026 Total Request
Prograr	n: AHA-1-0 Food Safety and Quality As	surance			
Sub Pro	ogram: AHA-1-1 Animal Products Food Safe	ety and Quality	Inspection		
Emplo	yee Related Expenditures				
	Employee Related Expenses	-	1,064.0	29.4	1,093.4
	FICA Taxes	168.5	-	-	-
	Medical Insurance	426.0	-	-	-
	Basic Life	0.3	-	-	-
	Long-Term Disability (ASRS)	3.1	-	-	
	Dental Insurance	3.3	-	-	-
	Workers' Compensation	15.6	-	-	-
	Arizona State Retirement System	251.4	-	-	-
	Personnel Board Pro-Rata Charges	19.4	-	-	-
	Information Technology Pro Rata Charge	13.8	-	-	-
	Accumulated Sick Leave Fund Charge	9.0	-	<u>-</u>	-
	Expenditure Category Total:	910.5	1,064.0	29.4	1,093.4
Fund	Source				
Appropr	iated Funds				
<b>AA1000</b>	General Fund (Appropriated)	467.0	562.0	29.4	591.4
Non-App	Appropriated Funds Total:	467.0	562.0	29.4	591.4
AH2022	State Egg Inspection Fund (Non-Appropriated)	443.5	502.0	-	502.0
	Non-Appropriated Funds Total:	443.5	502.0	-	502.0
	Fund Source Total:	910.5	1,064.0	29.4	1,093.4

Agency:	Arizona Department of Agri	culture			
		FY 2024 Actuals	FY 2025 Expenditure Plan	FY 2026 Funding Issue	FY 2026 Total Request
Program	AHA-1-0 Food Safety and Quality As	surance			
Sub Prog	gram: AHA-1-1 Animal Products Food Safe	ty and Quality	Inspection		
Profess	sional & Outside Services				
	Professional and Outside Services	-	150.0	_	150.0
	Temporary Agency Services	0.1	-	-	-
	Expenditure Category Total:	0.1	150.0		150.0
Fund S	ource				
Non-Appr	opriated Funds				
AH2022	State Egg Inspection Fund (Non-Appropriated)	0.1	150.0	-	150.0
	Non-Appropriated Funds Total:	0.1	150.0	-	150.0
	Fund Source Total:	0.1	150.0	-	150.0
Travel I	n-State				
	Travel In-State	-	404.0	60.0	464.0
	Mileage - Private Vehicle	1.4	-	-	-
	Motor Pool Charges	379.7	-	-	-
	Lodging	7.8	-	-	-
	Meals with Overnight Stay	4.8	-	-	-
	Meals without Overnight Stay	0.1	-	-	-
	Other Miscellaneous In- State Travel	0.0	<u> </u>	<u> </u>	-
	Expenditure Category Total:	393.8	404.0	60.0	464.0
Fund S	ource				
Appropria	ted Funds				
AA1000	General Fund (Appropriated)	277.2	284.0	60.0	344.0
Non-Appr	Appropriated Funds Total: opriated Funds	277.2	284.0	60.0	344.0
AH2022	State Egg Inspection Fund (Non- Appropriated)	116.6	120.0	-	120.0
	Non-Appropriated Funds Total:	116.6	120.0	-	120.0
	Fund Source Total:	393.8	404.0	60.0	464.0

Agency: Arizona Department of Agriculture					
		FY 2024 Actuals	FY 2025 Expenditure Plan	FY 2026 Funding Issue	FY 2026 Total Request
Program:	AHA-1-0 Food Safety and Quality As	surance			
Sub Progra	m: AHA-1-1 Animal Products Food Safe	ety and Quality	Inspection		
Travel Ou	t-Of-State				
Tra	avel Out of State	-	22.0	-	22.0
	fare and Other Common Carrier arges	4.9	-	-	-
Lo	dging Out-of-State	9.1	-	-	-
Me	eals with Overnight Stay	3.2	-	-	-
Otl	ner Miscellaneous Out-of- State Travel	0.7	<u>-</u>	<u>-</u>	-
	Expenditure Category Total:	17.9	22.0	-	22.0
Fund Sou					
Appropriated	l Funds				
AA1000 Ge	eneral Fund (Appropriated)	6.9	10.0	<u> </u>	10.0
Non-Appropi	Appropriated Funds Total:	6.9	10.0		10.0
	ate Egg Inspection Fund (Non- propriated)	11.0	12.0	-	12.0
	Non-Appropriated Funds Total:	11.0	12.0	-	12.0
	Fund Source Total:	17.9	22.0	-	22.0
Other Ope	erating Expenditures				
Otl	her Operating Expenses	-	221.2	7.3	228.5
	sk Management Charges to State encies	15.2	-	-	
	ernal Service Computer Processing, sting, Maintenance and Support Costs	7.8	-	-	
	ternal Programming and System velopment Costs	20.3	-	-	
Ch	arges Imposed Related to AFIS.	4.1	-	-	
Ex	ternal Telecommunications Charges	26.4	-	-	
Bu	ilding Rent Charges to State Agencies	6.0	-	-	
	rtificate of Participation (COP) Building nt Charges to State Agencies	66.3	-	-	
Otl	ner Internal Services	21.7	-	-	
Re	pair & Maintenance - Vehicles	0.7	-	-	
Re	pair & Maintenance - Other Equipment	0.3	-	-	
Re	pair & Maintenance - Other	0.1	-	-	

Date Printed: 9/3/2024 9:52:44 AM

Agency	: Arizona Department of Agri	culture			
		FY 2024 Actuals	FY 2025 Expenditure Plan	FY 2026 Funding Issue	FY 2026 Total Request
Progran	n: AHA-1-0 Food Safety and Quality As	surance			
Sub Pro	ogram: AHA-1-1 Animal Products Food Safe	ty and Quality	Inspection		
	Software Support, Maintenance Short-term Licensing	17.7	-	-	-
	Uniforms	15.2	-	-	
	Office Supplies	12.2	-	-	-
	Computer Supplies	2.2	-	-	
	Medical and Dental Supplies	0.8	-	-	
	Other Operating Supplies	25.7	-	-	
	Conference Registration / Attendance Fees	4.7	-	-	
	External Printing	2.9	-	-	
	Postage & Delivery	2.1	-	-	
	Dues	0.5	-	-	
	Other Miscellaneous Operating	0.1	-	-	
	Expenditure Category Total:	253.1	221.2	7.3	228.5
Fund	Source				
Appropr	iated Funds				
AA1000	General Fund (Appropriated)	165.6	144.9	7.3	152.2
Non-Apr	Appropriated Funds Total:	165.6	144.9	7.3	152.2
AH2022	State Egg Inspection Fund (Non-Appropriated)	87.5	76.3	-	76.3
	Non-Appropriated Funds Total:	87.5	76.3	-	76.3
	Fund Source Total:	253.1	221.2	7.3	228.5

All dollars are presented in thousands (not FTE)

### **Program Expenditure Schedule**

	FY 2024 Actuals	FY 2025 Expenditure Plan	FY 2026 Funding Issue	FY 2026 Total Request
Program: AHA-1-0 Food Safety and Quality As	ssurance			
Sub Program: AHA-1-1 Animal Products Food Safe	ety and Quality	Inspection		
Non-Capital Equipment				
Non-Capital Resources	_	20.0	_	20.0
Furniture - Non-Capital Purchase	1.1	-	-	
Computer Equipment – Non- Capitalized Purchases	12.1	-	-	
Expenditure Category Total:	13.2	20.0	-	20.0
Fund Source				
Appropriated Funds				
AA1000 General Fund (Appropriated)	1.8	-	-	
Appropriated Funds Total:  Non-Appropriated Funds	1.8	-		
AH2022 State Egg Inspection Fund (Non- Appropriated)	11.4	20.0	-	20.0
Non-Appropriated Funds Total:	11.4	20.0	-	20.0
Fund Source Total:	13.2	20.0		20.0
Transfers-Out				
Transfers	-	585.0	-	585.0
Indirect Cost Transfers Out – Not Subject to Cost Allocation	57.1	-	-	
Federal Transfers Out	458.8	-	<u> </u>	
Expenditure Category Total:	515.9	585.0	<u> </u>	585.0
Fund Source				
Non-Appropriated Funds				
AH2000 Federal Grants Fund (Non-Appropriated)	515.9	585.0	<u>-</u>	585.0
Non-Appropriated Funds Total:	515.9	585.0		585.0
Fund Source Total:	515.9	585.0	<u> </u>	585.0
Employee Retirement Coverage				
Retirement System	FTE	Personal Services	Fund#	
Arizona State Retirement System	21.6	21.6	AA1000-A	
Arizona State Retirement System	23.0	23.0	AH2022-N	

Operating Schedules

Date Printed:

9/3/2024 9:52:44 AM

Agency:	Arizona Department of Agri	culture			
		FY 2024 Actuals	FY 2025 Expenditure Plan	FY 2026 Funding Issue	FY 2026 Total Request
Program:	AHA-1-0 Food Safety and Quality As	surance			
Sub Progra	am: AHA-1-2 Fresh Produce Standardiza	tion and Inspe	ction		
FTE					
F	TE	88.6	88.6	1.0	89.6
	Expenditure Category Total:		-	-	
Fund Sou	urce				
Appropriate	ed Funds				
AA1000 G	eneral Fund (Appropriated)	-	-	1.0	1.0
	Appropriated Funds Total:	-	-	1.0	1.0
	oriated Funds				
	ederal Grants Fund (Non-Appropriated) rizona Federal-State Inspection Fund	6.3 80.3	6.3 80.3	-	6.3 80.3
	Non-Appropriated)	00.3	00.3	_	00.5
	itrus, Fruit and Vegetable Revolving Fund Non-Appropriated)	2.0	2.0	-	2.0
	Non-Appropriated Funds Total:	88.6	88.6		88.6
	Fund Source Total:	88.6	88.6	1.0	89.6
Personal	Services				
P	ersonal Services	5,312.8	4,929.8	56.5	4,986.3
	Expenditure Category Total:	5,312.8	4,929.8	56.5	4,986.3
Fund Sou	urce				
Appropriate	ed Funds				
AA1000 G	eneral Fund (Appropriated)	<u>-</u> _	<u> </u>	56.5	56.5
Non-Approp	Appropriated Funds Total:	<u> </u>	<u> </u>	56.5	56.5
AH2000 F	ederal Grants Fund (Non-Appropriated)	401.3	466.1	-	466.1
	rizona Federal-State Inspection Fund Non-Appropriated)	4,757.2	4,281.7	-	4,281.7
	itrus, Fruit and Vegetable Revolving Fund Non-Appropriated)	154.2	182.0	<u>-</u>	182.0
	Non-Appropriated Funds Total:	5,312.8	4,929.8		4,929.8
	Fund Source Total:	5,312.8	4,929.8	56.5	4,986.3

Agency	Arizona Department of Agri	culture			
		FY 2024 Actuals	FY 2025 Expenditure Plan	FY 2026 Funding Issue	FY 2026 Total Request
Prograi	m: AHA-1-0 Food Safety and Quality As	surance			
Emplo	oyee Related Expenditures				
	Employee Related Expenses	-	2,145.7	26.8	2,172.5
	FICA Taxes	397.5	-	-	_
	Medical Insurance	801.6	-	-	-
	Basic Life	0.6	-	-	-
	Long-Term Disability (ASRS)	5.2	-	-	-
	Dental Insurance	4.6	-	-	-
	Workers' Compensation	35.8	-	-	-
	Arizona State Retirement System	418.8	-	-	-
	Personnel Board Pro-Rata Charges	45.7	-	-	-
	Information Technology Pro Rata Charge	32.4	-	-	-
	Accumulated Sick Leave Fund Charge	14.5	-	-	-
	Expenditure Category Total:	1,756.7	2,145.7	26.8	2,172.5
Fund	Source				
Appropr	riated Funds				
AA1000	General Fund (Appropriated)	-	-	26.8	26.8
Non-App	Appropriated Funds Total:	-	-	26.8	26.8
AH2000	Federal Grants Fund (Non-Appropriated)	169.2	238.0	-	238.0
AH2113	Arizona Federal-State Inspection Fund (Non-Appropriated)	1,521.5	1,814.1	-	1,814.1
AH2260	Citrus, Fruit and Vegetable Revolving Fund (Non-Appropriated)	66.0	93.6	-	93.6
	Non-Appropriated Funds Total:	1,756.7	2,145.7	-	2,145.7
	Fund Source Total:	1,756.7	2,145.7	26.8	2,172.5

Agency	Arizona Department of Agri	iculture			
		FY 2024 Actuals	FY 2025 Expenditure Plan	FY 2026 Funding Issue	FY 2026 Total Request
Progran	m: AHA-1-0 Food Safety and Quality As	ssurance			
Profes	ssional & Outside Services				
	Professional and Outside Services	-	1,461.6	107.7	1,569.3
	Other Professional & Outside Services	1,835.4	-	-	-
	Expenditure Category Total:	1,835.4	1,461.6	107.7	1,569.3
Fund	Source				
Appropr	riated Funds				
AA1000	General Fund (Appropriated)	-	-	107.7	107.7
Non-App	Appropriated Funds Total:	-	-	107.7	107.7
AH2000	Federal Grants Fund (Non-Appropriated)	147.2	61.2	-	61.2
AH2113	Arizona Federal-State Inspection Fund (Non-Appropriated)	1,386.9	997.4	-	997.4
AH2368	Leafy Green Marketing Committee Fund (Non-Appropriated)	301.3	403.0	-	403.0
	Non-Appropriated Funds Total:	1,835.4	1,461.6	-	1,461.6
	Fund Source Total:	1,835.4	1,461.6	107.7	1,569.3

Agency	Arizona Department of Agri	culture			
		FY 2024 Actuals	FY 2025 Expenditure Plan	FY 2026 Funding Issue	FY 2026 Total Request
Prograi	m: AHA-1-0 Food Safety and Quality As	surance			
Trave	I In-State				
	Travel In-State	-	301.5	14.4	315.9
	Mileage - Private Vehicle	42.6	-	-	-
	Motor Pool Charges	142.8	-	-	-
	Lodging	39.1	-	-	-
	Meals with Overnight Stay	17.0	-	-	-
	Meals without Overnight Stay	1.5	-	-	-
	Expenditure Category Total:	243.1	301.5	14.4	315.9
Fund	Source				
Appropr	riated Funds				
AA1000	General Fund (Appropriated)	-	-	14.4	14.4
Non-Ap <sub>l</sub>	Appropriated Funds Total:	-	-	14.4	14.4
AH2000	Federal Grants Fund (Non-Appropriated)	36.0	63.2	-	63.2
AH2113	Arizona Federal-State Inspection Fund (Non-Appropriated)	205.4	221.5	-	221.5
AH2260	Citrus, Fruit and Vegetable Revolving Fund (Non-Appropriated)	-	13.3	-	13.3
AH2368	Leafy Green Marketing Committee Fund (Non-Appropriated)	1.8	3.5	-	3.5
	Non-Appropriated Funds Total:	243.1	301.5	-	301.5
	Fund Source Total:	243.1	301.5	14.4	315.9

All dollars are presented in thousands (not FTE)

# **Program Expenditure Schedule**

		FY 2024 Actuals	FY 2025 Expenditure Plan	FY 2026 Funding Issue	FY 2026 Total Request
Progran	n: AHA-1-0 Food Safety and Quality As	surance			
Trave	l Out-Of-State				
	Travel Out of State	-	53.5	-	53.5
	Airfare and Other Common Carrier Charges	8.0	-	-	-
	Car Rental Out-of-State	0.3	-	-	-
	Lodging Out-of-State	13.0	-	-	-
	Lodging Out-of-Country	1.4	-	-	-
	Meals with Overnight Stay	3.8	-	-	-
	Meals with Overnight Stay Out-of-Country	0.4	-	-	-
	Other Miscellaneous Out-of- State Travel	1.9		<u>-</u>	-
	Expenditure Category Total:	28.9	53.5		53.5
	Source propriated Funds				
<b>МОП-АР</b> АН2000	Federal Grants Fund (Non-Appropriated)	6.8	5.5		5.5
AH2113	Arizona Federal-State Inspection Fund (Non-Appropriated)	13.5	32.5	-	32.5
AH2260	Citrus, Fruit and Vegetable Revolving Fund (Non-Appropriated)	(1.0)	5.0	-	5.0
AH2368	Leafy Green Marketing Committee Fund (Non-Appropriated)	9.6	10.5	-	10.5
	Non-Appropriated Funds Total:	28.9	53.5	-	53.5
	Fund Source Total:	28.9	53.5	-	53.5
Aid To	o Organizations & Individuals				
	Aid to Organizations and Individuals	-	45.2	-	45.2
	Aid to Other Organizations	45.0	-	-	-
	Expenditure Category Total:	45.0	45.2	-	45.2
	Source				
	propriated Funds				
AH2000	Federal Grants Fund (Non-Appropriated)	45.0	45.2	<del>-</del> -	45.2
	Non-Appropriated Funds Total:	45.0	45.2	<u> </u>	45.2
	Fund Source Total:	45.0	45.2	<u> </u>	45.2
Other	Operating Expenditures				
	Other Operating Expenses	_	1,754.9	13.1	1,768.0

Operating Schedules

Date Printed:

9/3/2024 9:52:44 AM

Agency:	Arizona Department of Ag	riculture			
		FY 2024 Actuals	FY 2025 Expenditure Plan	FY 2026 Funding Issue	FY 2026 Total Request
Program:	AHA-1-0 Food Safety and Quality A	Assurance			
	Risk Management Charges to State Agencies	28.9	-	-	-
	nternal Service Computer Processing, Hosting, Maintenance and Support Costs	14.8	-	-	-
	External Programming and System Development Costs	40.6	-	-	-
(	Charges Imposed Related to AFIS.	3.5	-	-	-
E	External Telecommunications Charges	63.1	-	-	-
E	Electricity	15.6	-	-	-
5	Sanitation Waste Disposal	4.8	-	-	-
١	Water	1.2	-	-	-
(	Gas & Fuel Oil for Buildings	0.3	-	-	-
	Certificate of Participation (COP) Building Rent Charges to State Agencies	52.5	-	-	-
F	Rental of Land & Buildings	3.5	-	-	-
ľ	Miscellaneous Rent	8.3	-	-	-
(	Other Internal Services	829.9	-	-	-
F	Repair & Maintenance - Buildings	23.5	-	-	-
F	Repair & Maintenance - Vehicles	0.0	-	-	-
	Repair & Maintenance - Computer Equipment	2.1	-	-	-
F	Repair & Maintenance - Other Equipment	7.1	-	-	-
F	Repair & Maintenance - Other	69.8	-	-	-
	Software Support, Maintenance Short-term Licensing	94.8	-	-	-
ι	Jniforms	25.2	-	-	-
(	Office Supplies	44.6	-	-	-
(	Computer Supplies	1.7	-	-	-
ŀ	Housekeeping Supplies	5.5	-	-	-
r	Medical and Dental Supplies	0.0	-	-	-
(	Other Operating Supplies	58.0	-	-	-
(	Conference Registration / Attendance Fees	22.5	-	-	-
(	Other Education & Training Costs	31.2	-	-	-
I	nternal Printing	2.3	-	-	-
F	External Printing	1.0	-	-	-
	Postage & Delivery	11.6	-	-	-
	Dues	2.2	-	-	-

Agency	: Arizona Department of Agri	culture			
		FY 2024 Actuals	FY 2025 Expenditure Plan	FY 2026 Funding Issue	FY 2026 Total Request
Progran	n: AHA-1-0 Food Safety and Quality As	surance			
	Books, Subscriptions & Publications	12.2	-	-	-
	Other Miscellaneous Operating	0.4	-	-	-
	Expenditure Category Total:	1,482.7	1,754.9	13.1	1,768.0
Fund	Source				
Appropr	iated Funds				
AA1000	General Fund (Appropriated)	-	-	13.1	13.1
Non-App	Appropriated Funds Total:	-	-	13.1	13.1
AH2000	Federal Grants Fund (Non-Appropriated)	67.3	106.5	-	106.5
AH2113	Arizona Federal-State Inspection Fund (Non-Appropriated)	1,149.8	1,503.6	-	1,503.6
AH2260	Citrus, Fruit and Vegetable Revolving Fund (Non-Appropriated)	33.8	38.7	-	38.7
AH2368	Leafy Green Marketing Committee Fund (Non-Appropriated)	231.7	106.1	-	106.1
	Non-Appropriated Funds Total:	1,482.7	1,754.9	-	1,754.9
	Fund Source Total:	1,482.7	1,754.9	13.1	1,768.0
Capita	al Outlay				
	Capital Outlay	-	5,300.0	-	5,300.0
	Buildings & Building Improvements Capital Purchases	10.1	-	-	-
	Expenditure Category Total:	10.1	5,300.0	-	5,300.0
	Source				
Non-App	propriated Funds				
AH2113	Arizona Federal-State Inspection Fund (Non-Appropriated)	10.1	5,300.0		5,300.0
	Non-Appropriated Funds Total:	10.1	5,300.0	<u> </u>	5,300.0
	Fund Source Total:	10.1	5,300.0		5,300.0

Agency	Arizona Department of Agri	culture			
		FY 2024 Actuals	FY 2025 Expenditure Plan	FY 2026 Funding Issue	FY 2026 Total Request
Prograi	m: AHA-1-0 Food Safety and Quality As	surance			
Capita	al Equipment				
	Furniture – Capital Purchase	8.6	-	-	-
	Expenditure Category Total:	8.6	-	-	-
Fund	Source				
	propriated Funds				
AH2113	Arizona Federal-State Inspection Fund (Non-Appropriated)	8.6	-	-	-
	Non-Appropriated Funds Total:	8.6	-	-	-
	Fund Source Total:	8.6	<u> </u>		-
Non-C	Capital Equipment				
	Non-Capital Resources	-	437.3	1.5	438.8
	Furniture - Non-Capital Purchase	9.3	-	-	-
	Computer Equipment – Non- Capitalized Purchases	182.0	-	-	-
	Purchased or licensed software / website	0.4		<u> </u>	-
	Expenditure Category Total:	191.7	437.3	1.5	438.8
Fund	Source				
Appropr	riated Funds				
AA1000	General Fund (Appropriated)			1.5	1.5
Non-Apլ	Appropriated Funds Total:	<u> </u>	<u> </u>	1.5	1.5
AH2000	Federal Grants Fund (Non-Appropriated)	2.4	-	-	-
AH2113	Arizona Federal-State Inspection Fund (Non-Appropriated)	188.1	426.8	-	426.8
AH2260	Citrus, Fruit and Vegetable Revolving Fund (Non-Appropriated)	1.1	10.5	-	10.5
	Non-Appropriated Funds Total:	191.7	437.3	-	437.3
	Fund Source Total:	191.7	437.3	1.5	438.8

Agency: Arizona Department o	Arizona Department of Agriculture					
	FY 2024 Actuals	FY 2025 Expenditure Plan	FY 2026 Funding Issue	FY 2026 Total Request		
Program: AHA-1-0 Food Safety and Qual	ity Assurance					
Transfers-Out						
Transfers	-	5.0	-	5.0		
Indirect Cost Transfers Out – Not Subject to Cost Allocation	4.5	-	-	-		
Expenditure Category Tota	d: 4.5	5.0	-	5.0		
Fund Source Non-Appropriated Funds						
AH2000 Federal Grants Fund (Non-Appropriated)	4.5	5.0	-	5.0		
Non-Appropriated Funds Total	d: 4.5	5.0	-	5.0		
Fund Source Tota	d: 4.5	5.0	-	5.0		

#### **Employee Retirement Coverage**

		Personal	
Retirement System	FTE	Services	Fund#
Arizona State Retirement System	6.3	6.3	AH2000-N
Arizona State Retirement System	80.3	80.3	AH2113-N
Arizona State Retirement System	2.0	2.0	AH2260-N

		FY 2024 Actuals	FY 2025 Expenditure Plan	FY 2026 Funding Issue	FY 2026 Total Request
Prograr	m: AHA-2-0 Non-Food Product Quality	Assurance			
FTE					
	FTE	14.8	14.8	-	14.8
	Expenditure Category Total:	-	-	-	
Fund	Source				
	propriated Funds				
AH2012	Commercial Feed Fund (Non- Appropriated)	4.8	4.8	-	4.8
AH2051	Pesticide Fund (Non-Appropriated)	5.0	5.0	_	5.0
AH2064	Seed Law Fund (Non-Appropriated)	0.9	0.9	-	0.9
AH2081	Fertilizer Materials Fund (Non- Appropriated)	4.1	4.1	-	4.1
	Non-Appropriated Funds Total:	14.8	14.8	-	14.8
	Fund Source Total:	14.8	14.8	-	14.8
Perso	nal Services				
	Personal Services	455.9	740.8	-	740.8
	Expenditure Category Total:	455.9	740.8	-	740.8
Fund	Source				
Non-App	propriated Funds				
AH2012	Commercial Feed Fund (Non- Appropriated)	134.8	225.0	-	225.0
AH2051	Pesticide Fund (Non-Appropriated)	147.4	215.0	-	215.0
AH2064	Seed Law Fund (Non-Appropriated)	37.5	67.0	-	67.0
AH2081	Fertilizer Materials Fund (Non- Appropriated)	118.5	215.0	-	215.0
AH3011	Agriculture Designated/Donations Fund (Non-Appropriated)	17.7	18.8	-	18.8
	Non-Appropriated Funds Total:	455.9	740.8	-	740.8
	Fund Source Total:	455.9	740.8		740.8
Emplo	oyee Related Expenditures				
	Employee Related Expenses	-	309.7	-	309.7
	FICA Taxes	33.4	-	-	-
	Medical Insurance	88.7	-	-	-
	Basic Life	0.1	-	-	-

Date Printed: 9/3/2024 9:52:44 AM

**Operating Schedules** 

All dollars are presented in thousands (not FTE)

All dollars are presented in thousands (not FTE)

# **Program Expenditure Schedule**

		FY 2024 Actuals	FY 2025 Expenditure Plan	FY 2026 Funding Issue	FY 2026 Total Request
Progran	m: AHA-2-0 Non-Food Product Quality A	Assurance			
	Long-Term Disability (ASRS)	0.7	-	-	-
	Dental Insurance	0.7	-	-	-
	Workers' Compensation	3.2	-	-	-
	Arizona State Retirement System	55.3	-	-	
	Personnel Board Pro-Rata Charges	3.9	-	-	
	Information Technology Pro Rata Charge	2.8	-	-	
	Accumulated Sick Leave Fund Charge	1.8	-	-	
	Expenditure Category Total:	190.6	309.7		309.7
	Source				
Non-App	propriated Funds				
AH2012	Commercial Feed Fund (Non- Appropriated)	59.9	90.0	-	90.0
AH2051	Pesticide Fund (Non-Appropriated)	59.2	95.0	-	95.0
AH2064	Seed Law Fund (Non-Appropriated)	17.6	34.0	-	34.0
AH2081	Fertilizer Materials Fund (Non- Appropriated)	45.8	80.0	-	80.0
AH3011	Agriculture Designated/Donations Fund (Non-Appropriated)	8.2	10.7	<u>-</u>	10.7
	Non-Appropriated Funds Total:	190.6	309.7		309.7
	Fund Source Total:	190.6	309.7	<u> </u>	309.7
Profes	ssional & Outside Services				
	Professional and Outside Services	-	140.0	-	140.0
	Temporary Agency Services	50.8	-	-	
	Other Professional & Outside Services	20.0	-	-	
	Expenditure Category Total:	70.8	140.0	-	140.0
Fund	Source				
Non-App	propriated Funds				
AH2051	Pesticide Fund (Non-Appropriated)	70.8	140.0	-	140.0
	Non-Appropriated Funds Total:	70.8	140.0	-	140.0
	Fund Source Total:	70.8	140.0		140.0
Trave	I In-State				
	Travel In-State	-	28.6	_	28.6
	Motor Pool Charges	12.4	_	_	

Operating Schedules

Date Printed:

9/3/2024 9:52:44 AM

All dollars are presented in thousands (not FTE)

# **Program Expenditure Schedule**

Agency	r: Arizona Department of Agri	culture			
		FY 2024 Actuals	FY 2025 Expenditure Plan	FY 2026 Funding Issue	FY 2026 Total Request
Progran	m: AHA-2-0 Non-Food Product Quality	Assurance			
	Lodging	3.3	-	-	-
	Meals with Overnight Stay	0.8	-	-	-
	Expenditure Category Total:	16.5	28.6	-	28.6
Fund	Source				
Non-App	propriated Funds				
AH2012	Commercial Feed Fund (Non- Appropriated)	6.5	9.5	-	9.5
AH2051	Pesticide Fund (Non-Appropriated)	4.5	10.1	-	10.1
AH2064	Seed Law Fund (Non-Appropriated)	-	1.0	-	1.0
AH2081	Fertilizer Materials Fund (Non- Appropriated)	5.5	8.0	-	8.0
	Non-Appropriated Funds Total:	16.5	28.6		28.6
	Fund Source Total:	16.5	28.6		28.6
Trave	I Out-Of-State				
	Travel Out of State	-	3.1	-	3.1
	Airfare and Other Common Carrier Charges	5.1	-	-	-
	Lodging Out-of-State	4.5	-	-	-
	Meals with Overnight Stay	1.2	-	-	-
	Other Miscellaneous Out-of- State Travel	0.5	<u> </u>		-
	Expenditure Category Total:	11.3	3.1	<u> </u>	3.1
	Source				
Non-App	propriated Funds				
AH2012	Commercial Feed Fund (Non- Appropriated)	0.6	2.0	-	2.0
AH2051	Pesticide Fund (Non-Appropriated)	10.6	-	-	-
AH2081	Fertilizer Materials Fund (Non- Appropriated)		1.1	-	1.1
	Non-Appropriated Funds Total:	11.3	3.1	<u> </u>	3.1
	Fund Source Total:	11.3	3.1	<u> </u>	3.1
Other	Operating Expenditures				
	Other Operating Expenses	-	145.8	-	145.8
	Risk Management Charges to State Agencies	3.1	-	-	-

Operating Schedules

Date Printed:

9/3/2024 9:52:44 AM

Agency: Arizona Department of Agriculture							
		FY 2024 Actuals	FY 2025 Expenditure Plan	FY 2026 Funding Issue	FY 2026 Total Request		
Progran	n: AHA-2-0 Non-Food Product Quality A	Assurance					
	Internal Service Computer Processing, Hosting, Maintenance and Support Costs	1.6	-	-	-		
	External Programming and System Development Costs	5.7	-	-	-		
	Charges Imposed Related to AFIS.	2.4	-	-	-		
	External Telecommunications Charges	8.5	-	-	-		
	Electricity	1.8	-	-	-		
	Certificate of Participation (COP) Building Rent Charges to State Agencies	83.6	-	-	-		
	Rental of Land & Buildings	6.2	-	-	-		
	Repair & Maintenance - Other Equipment	2.6	-	-	-		
	Repair & Maintenance - Other	3.0	-	-	-		
	Uniforms	0.8	-	-	-		
	Office Supplies	8.8	-	-	-		
	Computer Supplies	0.0	-	-	-		
	Other Operating Supplies	1.1	-	-	-		
	Conference Registration / Attendance Fees	1.9	-	-	-		
	External Printing	3.6	-	-	-		
	Postage & Delivery	13.4	-	-	-		
	Dues	1.2	-	-	-		
	Books, Subscriptions & Publications	0.3	-	-	-		
	Expenditure Category Total:	149.5	145.8	-	145.8		
Fund	Source						
Non-App	propriated Funds						
AH2012	Commercial Feed Fund (Non- Appropriated)	44.3	47.0	-	47.0		
AH2051	Pesticide Fund (Non-Appropriated)	42.1	43.0	-	43.0		
AH2064	Seed Law Fund (Non-Appropriated)	24.4	15.3	-	15.3		
AH2081	Fertilizer Materials Fund (Non- Appropriated)	38.8	40.0	-	40.0		
AH3011	Agriculture Designated/Donations Fund (Non-Appropriated)	-	0.5	-	0.5		
	Non-Appropriated Funds Total:	149.5	145.8		145.8		
	Fund Source Total:	149.5	145.8	-	145.8		

#### **Capital Equipment**

Agency	Arizona Department of Agri	culture			
		FY 2024 Actuals	FY 2025 Expenditure Plan	FY 2026 Funding Issue	FY 2026 Total Request
Progra	m: AHA-2-0 Non-Food Product Quality A	Assurance			
	Capital Equipment	-	11.6	-	11.6
	Expenditure Category Total:	-	11.6	-	11.6
Fund	Source				
Non-Ap	propriated Funds				
AH2012	Commercial Feed Fund (Non- Appropriated)	-	0.5	-	0.5
AH2051	Pesticide Fund (Non-Appropriated)	-	0.5	-	0.5
AH2064	Seed Law Fund (Non-Appropriated)	-	10.1	-	10.1
AH2081	Fertilizer Materials Fund (Non- Appropriated)	-	0.5	-	0.5
	Non-Appropriated Funds Total:	-	11.6	-	11.6
	Fund Source Total:	<u>-</u> .	11.6		11.6
Non-C	Capital Equipment				
	Non-Capital Resources	-	1.6	-	1.6
	Expenditure Category Total:	-	1.6	-	1.6
	Source propriated Funds				
AH2012	Commercial Feed Fund (Non- Appropriated)	-	0.5	-	0.5
AH2051	Pesticide Fund (Non-Appropriated)	-	0.5	-	0.5
AH2064	Seed Law Fund (Non-Appropriated)	-	0.1	-	0.1
AH2081	Fertilizer Materials Fund (Non- Appropriated)	-	0.5	-	0.5
	Non-Appropriated Funds Total:	-	1.6	-	1.6
	Fund Source Total:	-	1.6		1.6

Agency	y: Arizona Department of Ag	riculture			
		FY 2024 Actuals	FY 2025 Expenditure Plan	FY 2026 Funding Issue	FY 2026 Total Request
Progra	m: AHA-2-0 Non-Food Product Quality	Assurance			
Empl	oyee Retirement Coverage				
Retirem	nent System	FTE	Personal Services	Fund#	
Arizona	State Retirement System	4.8	225.0	AH2012-N	
Arizona	State Retirement System	5.0	215.0	AH2051-N	
Arizona	State Retirement System	0.9	67.0	AH2064-N	
Arizona	State Retirement System	4.1	215.0	AH2081-N	
Arizona	State Retirement System	-	18.8	AH3011-N	
	ogram: AHA-2-1 Non-Food Product Quality	Assurance			
FTE	FTE	14.8	14.8	-	14.8
	Expenditure Category Total:	-	-		-
	Source				
Fund					
	propriated Funds				
		4.8	4.8	-	4.8
<b>Non-Ap</b> AH2012	propriated Funds  Commercial Feed Fund (Non-	4.8 5.0	4.8 5.0	-	
<b>Non-Ap</b> AH2012 AH2051	opropriated Funds  Commercial Feed Fund (Non-Appropriated)			- - -	4.8 5.0 0.9
Non-Ap	propriated Funds  Commercial Feed Fund (Non-Appropriated)  Pesticide Fund (Non-Appropriated)	5.0	5.0	- - -	5.0
<b>Non-Ap</b> AH2012 AH2051 AH2064	Popropriated Funds  Commercial Feed Fund (Non-Appropriated)  Pesticide Fund (Non-Appropriated)  Seed Law Fund (Non-Appropriated)  Fertilizer Materials Fund (Non-	5.0 0.9	5.0 0.9	- - - -	5.0 0.9

Agency	Arizona Department of Agri	culture			
		FY 2024 Actuals	FY 2025 Expenditure Plan	FY 2026 Funding Issue	FY 2026 Total Request
Progran	m: AHA-2-0 Non-Food Product Quality A	Assurance			
Sub Pro	ogram: AHA-2-1 Non-Food Product Quality A	Assurance			
Perso	nal Services				
	Personal Services	455.9	740.8	-	740.8
	Expenditure Category Total:	455.9	740.8	-	740.8
	Source propriated Funds				
AH2012	Commercial Feed Fund (Non- Appropriated)	134.8	225.0	-	225.0
AH2051	Pesticide Fund (Non-Appropriated)	147.4	215.0	-	215.0
AH2064	Seed Law Fund (Non-Appropriated)	37.5	67.0	-	67.0
AH2081	Fertilizer Materials Fund (Non- Appropriated)	118.5	215.0	-	215.0
AH3011	Agriculture Designated/Donations Fund (Non-Appropriated)	17.7	18.8	-	18.8
	Non-Appropriated Funds Total:	455.9	740.8	-	740.8
	Fund Source Total:	455.9	740.8	-	740.8

Agency	y: Arizona Department of Agri	culture			
		FY 2024 Actuals	FY 2025 Expenditure Plan	FY 2026 Funding Issue	FY 2026 Total Request
Progra	m: AHA-2-0 Non-Food Product Quality	Assurance			
Sub Pr	ogram: AHA-2-1 Non-Food Product Quality	Assurance			
Emple	oyee Related Expenditures				
	Employee Related Expenses	-	309.7	-	309.7
	FICA Taxes	33.4	-	-	-
	Medical Insurance	88.7	-	-	-
	Basic Life	0.1	-	-	-
	Long-Term Disability (ASRS)	0.7	-	-	-
	Dental Insurance	0.7	-	-	-
	Workers' Compensation	3.2	-	-	-
	Arizona State Retirement System	55.3	-	-	-
	Personnel Board Pro-Rata Charges	3.9	-	-	-
	Information Technology Pro Rata Charge	2.8	-	-	-
	Accumulated Sick Leave Fund Charge	1.8	<u> </u>	<u> </u>	-
	Expenditure Category Total:	190.6	309.7	<u> </u>	309.7
	Source propriated Funds				
AH2012	Commercial Feed Fund (Non- Appropriated)	59.9	90.0	-	90.0
AH2051	Pesticide Fund (Non-Appropriated)	59.2	95.0	-	95.0
AH2064	Seed Law Fund (Non-Appropriated)	17.6	34.0	-	34.0
AH2081	Fertilizer Materials Fund (Non- Appropriated)	45.8	80.0	-	80.0
AH3011	Agriculture Designated/Donations Fund (Non-Appropriated)	8.2	10.7	-	10.7
	Non-Appropriated Funds Total:	190.6	309.7	-	309.7
	Fund Source Total:	190.6	309.7	-	309.7

Agency	Arizona Department of Agri	culture			
		FY 2024 Actuals	FY 2025 Expenditure Plan	FY 2026 Funding Issue	FY 2026 Total Request
Prograi	m: AHA-2-0 Non-Food Product Quality	Assurance			
Sub Pro	ogram: AHA-2-1 Non-Food Product Quality	Assurance			
Profes	ssional & Outside Services				
	Professional and Outside Services	-	140.0	-	140.0
	Temporary Agency Services	50.8	-	-	
	Other Professional & Outside Services	20.0	-	-	-
	Expenditure Category Total:	70.8	140.0		140.0
	Source				
Non-Ap	propriated Funds				
AH2051	Pesticide Fund (Non-Appropriated)	70.8	140.0	<u> </u>	140.0
	Non-Appropriated Funds Total:	70.8	140.0	-	140.0
	Fund Source Total:	70.8	140.0	-	140.0
Trave	I In-State				
	Travel In-State	-	28.6	-	28.6
	Motor Pool Charges	12.4	-	-	-
	Lodging	3.3	-	-	-
	Meals with Overnight Stay	0.8	-	-	
	Expenditure Category Total:	16.5	28.6		28.6
Fund	Source				
Non-App	propriated Funds				
AH2012	Commercial Feed Fund (Non- Appropriated)	6.5	9.5	-	9.5
AH2051	Pesticide Fund (Non-Appropriated)	4.5	10.1	-	10.1
AH2064	Seed Law Fund (Non-Appropriated)	-	1.0	-	1.0
AH2081	Fertilizer Materials Fund (Non- Appropriated)	5.5	8.0	-	8.0
	Non-Appropriated Funds Total:	16.5	28.6	-	28.6
	Fund Source Total:	16.5	28.6	-	28.6

		FY 2024 Actuals	FY 2025 Expenditure Plan	FY 2026 Funding Issue	FY 2026 Total Request
Prograr	n: AHA-2-0 Non-Food Product Quality	Assurance			
Sub Pro	ogram: AHA-2-1 Non-Food Product Quality	Assurance			
Trave	l Out-Of-State				
	Travel Out of State	-	3.1	-	3.1
	Airfare and Other Common Carrier Charges	5.1	-	-	-
	Lodging Out-of-State	4.5	-	-	-
	Meals with Overnight Stay	1.2	-	-	-
	Other Miscellaneous Out-of- State Travel	0.5	<u>-</u>	<u>-</u>	-
	Expenditure Category Total:	11.3	3.1		3.1
	Source propriated Funds				
AH2012	Commercial Feed Fund (Non- Appropriated)	0.6	2.0	-	2.0
AH2051	Pesticide Fund (Non-Appropriated)	10.6	-	-	
AH2081	Fertilizer Materials Fund (Non- Appropriated)	-	1.1	-	1.1
	Non-Appropriated Funds Total:	11.3	3.1	-	3.1
	Fund Source Total:	11.3	3.1		3.1
Other	Operating Expenditures				
	Other Operating Expenses	-	145.8	-	145.8
	Risk Management Charges to State Agencies	3.1	-	-	-
	Internal Service Computer Processing, Hosting, Maintenance and Support Costs	1.6	-	-	-
	External Programming and System Development Costs	5.7	-	-	-
	Charges Imposed Related to AFIS.	2.4	-	-	-
	External Telecommunications Charges	8.5	-	-	-
	Electricity	1.8	-	-	-
	Certificate of Participation (COP) Building Rent Charges to State Agencies	83.6	-	-	
	Rental of Land & Buildings	6.2	-	-	-
	Repair & Maintenance - Other Equipment	2.6	-	-	
	Repair & Maintenance - Other	3.0			

Date Printed: 9/3/2024 9:52:44 AM

Agency	<b>/</b> :	Arizona Department of Agri	culture			
			FY 2024 Actuals	FY 2025 Expenditure Plan	FY 2026 Funding Issue	FY 2026 Total Request
Progran	m: AHA-2-0	Non-Food Product Quality	Assurance			
Sub Pro	ogram: AHA-2-1	Non-Food Product Quality	Assurance			
	Office Supplies		8.8	-	-	-
	Computer Supplies	3	0.0	-	-	-
	Other Operating S	upplies	1.1	-	-	-
	Conference Regist	ration / Attendance Fees	1.9	-	-	-
	External Printing		3.6	-	-	-
	Postage & Delivery	1	13.4	-	-	-
	Dues		1.2	-	-	-
	Books, Subscriptio	ns & Publications	0.3	-	-	-
	E	xpenditure Category Total:	149.5	145.8	-	145.8
	Source					
<b>NOП-АРГ</b> АН2012	propriated Funds  Commercial Feed Appropriated)	Fund (Non-	44.3	47.0	-	47.0
AH2051	Pesticide Fund (No	on-Appropriated)	42.1	43.0	-	43.0
AH2064	Seed Law Fund (N	on-Appropriated)	24.4	15.3	-	15.3
AH2081	Fertilizer Materials Appropriated)	Fund (Non-	38.8	40.0	-	40.0
AH3011	Agriculture Designated (Non-Appropriated	ated/Donations Fund )	-	0.5	<del>-</del>	0.5
	Non-	Appropriated Funds Total:	149.5	145.8	-	145.8
		Fund Source Total:	149.5	145.8	-	145.8

Agency:	Arizona Department of Agr	iculture			
		FY 2024 Actuals	FY 2025 Expenditure Plan	FY 2026 Funding Issue	FY 2026 Total Request
Program	: AHA-2-0 Non-Food Product Quality	Assurance			
Sub Prog	gram: AHA-2-1 Non-Food Product Quality	Assurance			
Capital	Equipment				
	Capital Equipment	_	11.6	_	11.6
	Expenditure Category Total:		11.6		11.6
F					
Fund S	ource ropriated Funds				
AH2012	Commercial Feed Fund (Non-Appropriated)	-	0.5	-	0.5
AH2051	Pesticide Fund (Non-Appropriated)	-	0.5	-	0.5
AH2064	Seed Law Fund (Non-Appropriated)	-	10.1	-	10.1
AH2081	Fertilizer Materials Fund (Non-Appropriated)	-	0.5	-	0.5
	Non-Appropriated Funds Total:	-	11.6		11.6
	Fund Source Total:	-	11.6		11.6
Non-Ca	apital Equipment				
	Non-Capital Resources	-	1.6	-	1.6
	Expenditure Category Total:	-	1.6		1.6
Fund S	ource opriated Funds				
AH2012	Commercial Feed Fund (Non-Appropriated)	-	0.5	-	0.5
AH2051	Pesticide Fund (Non-Appropriated)	-	0.5	-	0.5
AH2064	Seed Law Fund (Non-Appropriated)	-	0.1	-	0.1
AH2081	Fertilizer Materials Fund (Non- Appropriated)	-	0.5	-	0.5
	Non-Appropriated Funds Total:	-	1.6	-	1.6
	Fund Source Total:	<u> </u>	1.6		1.6
Employ	vee Retirement Coverage				
Retiremer	nt System	FTE	Personal Services	Fund#	
Arizona St	tate Retirement System	4.8	4.8	AH2012-N	
	tate Retirement System	5.0	5.0	AH2051-N	

Date Printed: 9/3/2024 9:52:44 AM

Agency:		Arizona Department of Agriculture						
		FY 2 Actu		FY 2025 Expenditure Plan	FY 2026 Funding Issue	FY 2026 Total Request		
Program:	AHA-2-0	Non-Food Product Quality Assurance	е					
Sub Program:	AHA-2-1	Non-Food Product Quality Assurance	е					
Arizona State Re	etirement Sys	etem	0.9	0.9	AH2064-N			
Arizona State Re	etirement Sys	stem	4.1	4.1	AH2081-N			
Arizona State Re	etirement Sys	stem	-	-	AH3011-N			

All dollars are presented in thousands (not FTE)

# **Program Expenditure Schedule**

Agency	r: Arizona Department of Agri	culture			
		FY 2024 Actuals	FY 2025 Expenditure Plan	FY 2026 Funding Issue	FY 2026 Total Request
Progran	m: AHA-3-0 Animal Disease, Ownership	and Welfare P	Protection		
FTE					
	FTE	29.0	29.0	4.0	33.0
	Expenditure Category Total:	-	-	-	
Fund	Source				
	riated Funds				
AA1000	General Fund (Appropriated)	24.6	24.1	4.0	28.1
AH2138	Nuclear Emergency Management Fund (Appropriated)	2.9	2.9	-	2.9
Non-App	Appropriated Funds Total:	27.5	27.0	4.0	31.0
AH2000	Federal Grants Fund (Non-Appropriated)	1.5	1.5	-	1.5
AH3011	Agriculture Designated/Donations Fund (Non-Appropriated)	-	0.5	-	0.5
	Non-Appropriated Funds Total:	1.5	2.0	<u> </u>	2.0
	Fund Source Total:	29.0	29.0	4.0	33.0
Perso	nal Services				
	Personal Services	1,797.5	1,670.8	182.8	1,853.6
	Expenditure Category Total:	1,797.5	1,670.8	182.8	1,853.6
Fund	Source				
Appropr	riated Funds				
AA1000	General Fund (Appropriated)	1,503.8	1,356.0	182.8	1,538.8
AH2138	Nuclear Emergency Management Fund (Appropriated)	199.9	197.5	-	197.5
N	Appropriated Funds Total:	1,703.7	1,553.5	182.8	1,736.3
	propriated Funds				
AH2000 AH3011	Federal Grants Fund (Non-Appropriated)  Agriculture Designated/Donations Fund	93.7	101.9 15.4	-	101.9 15.4
AL 130 FT	(Non-Appropriated)	<u>-</u>	15.4	<u>-</u>	15.4
	Non-Appropriated Funds Total:	93.7	117.3	-	117.3
	Fund Source Total:	1,797.5	1,670.8	182.8	1,853.6
Emplo	oyee Related Expenditures				
	Employee Related Expenses	-	741.5	97.3	838.8
	FICA Taxes	134.9	-	_	-

Operating Schedules

9/3/2024 9:52:44 AM

Date Printed:

Agency: Arizona Department of Agriculture						
		FY 2024 Actuals	FY 2025 Expenditure Plan	FY 2026 Funding Issue	FY 2026 Total Request	
Progran	m: AHA-3-0 Animal Disease, Ownersh	ip and Welfare P	rotection			
	Medical Insurance	319.0	-	-	-	
	Basic Life	0.2	-	-	-	
	Long-Term Disability (ASRS)	2.1	-	-	-	
	Dental Insurance	2.3	-	-	-	
	Workers' Compensation	12.2	-	-	-	
	Arizona State Retirement System	170.7	-	-	-	
	Alternate Retirement Contributions – Reemployed Retirees	7.3	-	-	-	
	Personnel Board Pro-Rata Charges	15.7	-	-	-	
	Information Technology Pro Rata Charge	11.1	-	-	-	
	Accumulated Sick Leave Fund Charge	6.8	<u>-</u>	<u> </u>	-	
	Expenditure Category Total:	682.4	741.5	97.3	838.8	
AA1000 AH2138	General Fund (Appropriated)  Nuclear Emergency Management Fund (Appropriated)	52.8	620.8 83.8	97.3	718.1	
Non-App	Appropriated Funds Total: propriated Funds	659.2	704.6	97.3	801.9	
AH2000	Federal Grants Fund (Non-Appropriated)	23.2	30.5	-	30.5	
AH3011	Agriculture Designated/Donations Fund (Non-Appropriated)	-	6.4	-	6.4	
	Non-Appropriated Funds Total:	23.2	36.9	-	36.9	
	Fund Source Total:	682.4	741.5	97.3	838.8	
Profes	ssional & Outside Services					
	Professional and Outside Services	-	113.7	-	113.7	
	Temporary Agency Services	6.5	-	-	-	
	Other Professional & Outside Services	133.5	-	-	-	
	Expenditure Category Total:	140.0	113.7	-	113.7	
	Source					
Appropr	riated Funds					
AA1000	General Fund (Appropriated)	74.1	74.0	-	74.0	
	Appropriated Funds Total:	74.1	74.0	-	74.0	
	_				·	

		FY 2024 Actuals	FY 2025 Expenditure Plan	FY 2026 Funding Issue	FY 2026 Total Request
Progran	m: AHA-3-0 Animal Disease, Ownership	and Welfare P	rotection		
Non-App	propriated Funds				
AH2000	Federal Grants Fund (Non-Appropriated)	57.0	1.7	-	1.7
AH2012	Commercial Feed Fund (Non- Appropriated)	4.7	8.0	-	8.0
AH2065	Livestock Custody Fund (Non- Appropriated)	4.3	30.0	-	30.0
AH3011	Agriculture Designated/Donations Fund (Non-Appropriated)	<u>-</u>	<u>-</u>	<u>-</u>	-
	Non-Appropriated Funds Total:	66.0	39.7	<u> </u>	39.7
	Fund Source Total:	140.0	113.7	<u> </u>	113.7
Trave	I In-State				
	Travel In-State	-	578.5	260.0	838.5
	Mileage - Private Vehicle	5.3	-	-	-
	Motor Pool Charges	623.3	-	-	-
	Lodging	3.7	-	-	-
	Meals with Overnight Stay	1.1	-	-	-
	Meals without Overnight Stay	0.0	<u> </u>	<u> </u>	-
	Expenditure Category Total:	633.4	578.5	260.0	838.5
	Source				
Appropr	riated Funds				
AA1000	General Fund (Appropriated)	620.7	547.8	260.0	807.8
AH2138	Nuclear Emergency Management Fund (Appropriated)	3.2	10.0	-	10.0
Non-App	Appropriated Funds Total:	623.9	557.8	260.0	817.8
AH2000	Federal Grants Fund (Non-Appropriated)	9.5	17.2	-	17.2
AH2298	Arizona Protected Native Plant Fund (Non-Appropriated)	-	-	-	-
AH3011	Agriculture Designated/Donations Fund (Non-Appropriated)	-	3.5	-	3.5
	Non-Appropriated Funds Total:	9.5	20.7		20.7
	Fund Source Total:	633.4	578.5	260.0	838.5
Trave	I Out-Of-State				
	Travel Out of State	_	57.9	_	57.9

All dollars are presented in thousands (not FTE)

# **Program Expenditure Schedule**

		FY 2024 Actuals	FY 2025 Expenditure Plan	FY 2026 Funding Issue	FY 2026 Total Request
Progran	n: AHA-3-0 Animal Disease, Ownership	and Welfare P	rotection		
	Airfare and Other Common Carrier Charges	10.6	-	-	-
	Car Rental Out-of-State	0.8	-	-	
	Lodging Out-of-State	10.9	-	-	
	Meals with Overnight Stay	4.8	-	-	
	Other Miscellaneous Out-of- State Travel	1.1	-	-	
	Expenditure Category Total:	28.1	57.9		57.9
Fund	Source				
Appropr	iated Funds				
AA1000	General Fund (Appropriated)	18.1	38.1	-	38.1
AH2138	Nuclear Emergency Management Fund (Appropriated)	3.5	3.2	-	3.2
lon-App	Appropriated Funds Total:	21.6	41.3	-	41.3
AH2000	Federal Grants Fund (Non-Appropriated)	6.5	14.6	-	14.6
AH2012	Commercial Feed Fund (Non- Appropriated)	-	2.0	-	2.0
	Non-Appropriated Funds Total:	6.5	16.6	-	16.6
	Fund Source Total:	28.1	57.9	<u> </u>	57.9
Aid To	Organizations & Individuals				
	Aid to Organizations and Individuals	-	25.0	-	25.0
	Expenditure Category Total:	-	25.0	-	25.0
Fund	Source				
	propriated Funds				
AH2012	Commercial Feed Fund (Non- Appropriated)	-	25.0	-	25.0
	Non-Appropriated Funds Total:	-	25.0		25.0
	Fund Source Total:	-	25.0	-	25.0
Other	Operating Expenditures				
	Other Operating Expenses	-	613.2	77.2	690.4
	Risk Management Charges to State Agencies	11.6	-	-	
	Internal Service Computer Processing, Hosting, Maintenance and Support Costs	5.9	-	-	

Operating Schedules

Date Printed:

9/3/2024 9:52:44 AM

		FY 2024 Actuals	FY 2025 Expenditure Plan	FY 2026 Funding Issue	FY 2026 Total Request
Progran	n: AHA-3-0 Animal Disease, Ownership	and Welfare P	rotection		
	External Programming and System Development Costs	13.0	-	-	-
	Charges Imposed Related to AFIS.	4.5	-	-	-
	External Telecommunications Charges	40.4	-	-	-
	Building Rent Charges to State Agencies	8.0	-	-	-
	Certificate of Participation (COP) Building Rent Charges to State Agencies	86.2	-	-	-
	Miscellaneous Rent	0.3	-	-	-
	Repair & Maintenance - Vehicles	25.9	-	-	-
	Repair & Maintenance - Other Equipment	0.3	-	-	
	Software Support, Maintenance Short-term Licensing	136.5	-	-	
	Uniforms	9.0	-	-	
	Office Supplies	21.6	-	-	
	Computer Supplies	1.2	-	-	
	Other Operating Supplies	44.5	-	-	
	Conference Registration / Attendance Fees	5.2	-	-	
	External Printing	43.1	-	-	
	Postage & Delivery	10.1	-	-	
	Dues	5.6	-	-	
	Other Miscellaneous Operating	410.3	-	-	
	Expenditure Category Total:	883.3	613.2	77.2	690.4
Fund S	Source				
Appropri	ated Funds				
AA1000	General Fund (Appropriated)	451.8	210.0	77.2	287.2
\H2138	Nuclear Emergency Management Fund (Appropriated)	6.0	14.1	-	14.1
	Appropriated Funds Total:	457.8	224.1	77.2	301.3

All dollars are presented in thousands (not FTE)

# **Program Expenditure Schedule**

Agency	Arizona Department of Agri	culture			
		FY 2024 Actuals	FY 2025 Expenditure Plan	FY 2026 Funding Issue	FY 2026 Total Request
Progran	m: AHA-3-0 Animal Disease, Ownership	and Welfare P	Protection		
Non-App	propriated Funds				
AH2000	Federal Grants Fund (Non-Appropriated)	4.7	4.1	-	4.1
AH2012	Commercial Feed Fund (Non- Appropriated)	5.7	15.0	-	15.0
AH2065	Livestock Custody Fund (Non- Appropriated)	1.1	10.0	-	10.0
AH2083	Beef Council Fund (Non-Appropriated)	410.3	350.0	-	350.0
AH2297	Aquaculture Fund (Non-Appropriated)	3.3	8.0	-	8.0
AH2298	Arizona Protected Native Plant Fund (Non-Appropriated)	-	-	-	-
AH3011	Agriculture Designated/Donations Fund (Non-Appropriated)	0.4	2.0		2.0
	Non-Appropriated Funds Total:	425.5	389.1	<u> </u>	389.1
	Fund Source Total:	883.3	613.2	77.2	690.4
Capita	al Equipment				
	Capital Equipment	-	10.0	60.0	70.0
	Other Equipment - Capital Purchase	86.2	-	-	-
	Expenditure Category Total:	86.2	10.0	60.0	70.0
Fund	Source				
Appropr	iated Funds				
AA1000	General Fund (Appropriated)	28.1	10.0	60.0	70.0
AH2138	Nuclear Emergency Management Fund (Appropriated)	41.2	-	-	-
Non-App	Appropriated Funds Total:	69.2	10.0	60.0	70.0
AH2000	Federal Grants Fund (Non-Appropriated)	16.9	-	-	-
	Non-Appropriated Funds Total:	16.9	-	-	-
	Fund Source Total:	86.2	10.0	60.0	70.0
Non-C	Capital Equipment				
	Non-Capital Resources	-	17.0	25.6	42.6
	Furniture - Non-Capital Purchase	0.7	-	-	-
	Computer Equipment – Non- Capitalized Purchases	2.1	-	-	-
	Other Equipment - Non- Capital Purchase	2.4	-	-	-
	Expenditure Category Total:	5.2	17.0	25.6	42.6

**Operating Schedules** 

Date Printed:

9/3/2024 9:52:44 AM

Agency	Arizona Department of Agri	culture			
		FY 2024 Actuals	FY 2025 Expenditure Plan	FY 2026 Funding Issue	FY 2026 Total Request
Prograr	m: AHA-3-0 Animal Disease, Ownership	and Welfare P	rotection		
Fund	Source				
	iated Funds				
AA1000	General Fund (Appropriated)	1.5	10.0	25.6	35.6
AH2138	Nuclear Emergency Management Fund (Appropriated)	2.4	-	-	-
Non-App	Appropriated Funds Total:	3.9	10.0	25.6	35.6
AH2297	Aquaculture Fund (Non-Appropriated)	0.6	7.0	-	7.0
AH3011	Agriculture Designated/Donations Fund (Non-Appropriated)	0.7	-	-	-
	Non-Appropriated Funds Total:	1.3	7.0	-	7.0
	Fund Source Total:	5.2	17.0	25.6	42.6
Trans	fers-Out				
	Transfers	-	10.0	_	10.0
	Transfers Out – Not Subject to Cost Allocation	9.9	-	-	-
	Expenditure Category Total:	9.9	10.0	-	10.0
Fund	Source				
Appropr	riated Funds				
AA1000	General Fund (Appropriated)	9.9	10.0	-	10.0
	Appropriated Funds Total:	9.9	10.0	-	10.0
	Fund Source Total:	9.9	10.0	-	10.0

#### **Employee Retirement Coverage**

Retirement System	FTE	Personal Services	Fund#
ASRS – return to work	1.5	67.7	AA1000-A
Arizona State Retirement System	22.6	1,288.3	AA1000-A
Arizona State Retirement System	1.5	101.9	AH2000-N
Arizona State Retirement System	2.9	197.5	AH2138-A
Arizona State Retirement System	0.5	15.4	AH3011-N

#### **Sub Program:** AHA-3-1 **Animal Disease, Ownership and Welfare Protection**

Agency	y: Arizona Department of Agri	iculture			
		FY 2024 Actuals	FY 2025 Expenditure Plan	FY 2026 Funding Issue	FY 2026 Total Request
Progra	m: AHA-3-0 Animal Disease, Ownership	and Welfare P	Protection		
Sub Pro	ogram: AHA-3-1 Animal Disease, Ownership	and Welfare P	Protection		
FTE					
	FTE	26.1	26.1	4.0	30.1
	Expenditure Category Total:	-	-	-	-
Fund	Source				
Appropi	riated Funds				
AA1000	General Fund (Appropriated)	24.6	24.1	4.0	28.1
Non-An	Appropriated Funds Total:	24.6	24.1	4.0	28.1
AH2000	Federal Grants Fund (Non-Appropriated)	1.5	1.5	_	1.5
AH3011	Agriculture Designated/Donations Fund (Non-Appropriated)	-	0.5	-	0.5
	Non-Appropriated Funds Total:	1.5	2.0	-	2.0
	Fund Source Total:	26.1	26.1	4.0	30.1
Perso	onal Services				
	Personal Services	1,597.6	1,473.3	182.8	1,656.1
	Expenditure Category Total:	1,597.6	1,473.3	182.8	1,656.1
Fund	Source				
Appropi	riated Funds				
AA1000	General Fund (Appropriated)	1,503.8	1,356.0	182.8	1,538.8
Non-Ap	Appropriated Funds Total:	1,503.8	1,356.0	182.8	1,538.8
AH2000	Federal Grants Fund (Non-Appropriated)	93.7	101.9	-	101.9
AH3011	Agriculture Designated/Donations Fund (Non-Appropriated)	-	15.4	-	15.4
	Non-Appropriated Funds Total:	93.7	117.3	-	117.3
	Fund Source Total:	1,597.6	1,473.3	182.8	1,656.1

Agency	Arizona Department of Agri	culture			
		FY 2024 Actuals	FY 2025 Expenditure Plan	FY 2026 Funding Issue	FY 2026 Total Request
Prograr	m: AHA-3-0 Animal Disease, Ownership	and Welfare P	rotection		
Sub Pro	ogram: AHA-3-1 Animal Disease, Ownership	and Welfare P	rotection		
Emplo	byee Related Expenditures				
	Employee Related Expenses	-	657.7	97.3	755.0
	FICA Taxes	119.8	_	-	-
	Medical Insurance	305.1	-	-	
	Basic Life	0.2	-	-	
	Long-Term Disability (ASRS)	1.9	-	-	
	Dental Insurance	2.2	-	-	
	Workers' Compensation	11.0	-	-	
	Arizona State Retirement System	152.2	-	-	
	Alternate Retirement Contributions – Reemployed Retirees	7.3	-	-	
	Personnel Board Pro-Rata Charges	14.0	-	-	
	Information Technology Pro Rata Charge	9.9	-	-	
	Accumulated Sick Leave Fund Charge	6.0	-	-	
	Expenditure Category Total:	629.6	657.7	97.3	755.0
	Source				
Appropr	riated Funds				
AA1000	General Fund (Appropriated)	606.4	620.8	97.3	718.1
Non-App	Appropriated Funds Total:	606.4	620.8	97.3	718.1
AH2000	Federal Grants Fund (Non-Appropriated)	23.2	30.5	-	30.5
AH3011	Agriculture Designated/Donations Fund (Non-Appropriated)	-	6.4	-	6.4
	Non-Appropriated Funds Total:	23.2	36.9	-	36.9
	Fund Source Total:	629.6	657.7	97.3	755.0

Agency	Arizona Department of Agr	iculture			
		FY 2024 Actuals	FY 2025 Expenditure Plan	FY 2026 Funding Issue	FY 2026 Total Request
Prograi	m: AHA-3-0 Animal Disease, Ownership	o and Welfare P	rotection		
Sub Pro	ogram: AHA-3-1 Animal Disease, Ownership	o and Welfare P	rotection		
Profes	ssional & Outside Services				
	Professional and Outside Services	-	48.7	-	48.7
	Temporary Agency Services	6.5	-	-	_
	Other Professional & Outside Services	68.5	-	-	-
	Expenditure Category Total:	75.0	48.7	-	48.7
Fund	Source				
Appropr	riated Funds				
AA1000	General Fund (Appropriated)	9.1	9.0	-	9.0
Non-Ap <sub>l</sub>	Appropriated Funds Total:	9.1	9.0	-	9.0
AH2000	Federal Grants Fund (Non-Appropriated)	57.0	1.7	-	1.7
AH2012	Commercial Feed Fund (Non- Appropriated)	4.7	8.0	-	8.0
AH2065	Livestock Custody Fund (Non- Appropriated)	4.3	30.0	-	30.0
	Non-Appropriated Funds Total:	66.0	39.7	-	39.7
	Fund Source Total:	75.0	48.7	-	48.7

Agency	: Arizona Department of Agr	iculture			
		FY 2024 Actuals	FY 2025 Expenditure Plan	FY 2026 Funding Issue	FY 2026 Total Request
Progran	m: AHA-3-0 Animal Disease, Ownership	and Welfare P	rotection		
Sub Pro	ogram: AHA-3-1 Animal Disease, Ownership	and Welfare P	rotection		
Travel	I In-State				
	Travel In-State	-	568.5	260.0	828.5
	Mileage - Private Vehicle	5.3	-	-	-
	Motor Pool Charges	620.1	-	-	-
	Lodging	3.7	-	-	-
	Meals with Overnight Stay	1.1	-	-	-
	Meals without Overnight Stay	0.0	-	-	-
	Expenditure Category Total:	630.1	568.5	260.0	828.5
Fund	Source				
Appropr	iated Funds				
AA1000	General Fund (Appropriated)	620.7	547.8	260.0	807.8
Non-App	Appropriated Funds Total:	620.7	547.8	260.0	807.8
AH2000	Federal Grants Fund (Non-Appropriated)	9.5	17.2	-	17.2
AH2298	Arizona Protected Native Plant Fund (Non-Appropriated)	-	-	-	-
AH3011	Agriculture Designated/Donations Fund (Non-Appropriated)		3.5		3.5
	Non-Appropriated Funds Total:	9.5	20.7	-	20.7
	Fund Source Total:	630.1	568.5	260.0	828.5

Agency: Arizona De	partment of Agri	culture			
		FY 2024 Actuals	FY 2025 Expenditure Plan	FY 2026 Funding Issue	FY 2020 Tota Reques
Program: AHA-3-0 Animal Dis	ease, Ownership	and Welfare P	rotection		
Sub Program: AHA-3-1 Animal Dis	ease, Ownership	and Welfare P	rotection		
Travel Out-Of-State					
Travel Out of State		-	54.7	-	54.7
Airfare and Other Common Carrie Charges	er	9.4	-	-	
Car Rental Out-of-State		0.8	-	-	
Lodging Out-of-State		10.1	-	-	
Meals with Overnight Stay		3.4	-	-	
Other Miscellaneous Out-of- Stat	e Travel	0.9	<u> </u>	<u> </u>	
Expenditure Ca	ntegory Total:	24.6	54.7	<u> </u>	54.
Fund Source					
Appropriated Funds					
AA1000 General Fund (Appropriated)		18.1	38.1	<u>-</u>	38.
Appropriated Non-Appropriated Funds	Funds Total:	18.1	38.1	<u> </u>	38.
AH2000 Federal Grants Fund (Non-Appro	priated)	6.5	14.6	-	14.
AH2012 Commercial Feed Fund (Non- Appropriated)		-	2.0	-	2.
Non-Appropriated	Funds Total:	6.5	16.6		16.
Fund	Source Total:	24.6	54.7		54.
Aid To Organizations & Individuals					
Aid to Organizations and Individu	als	-	25.0	-	25.
Expenditure Ca	ategory Total:	-	25.0	-	25.
Fund Source					
Non-Appropriated Funds					
AH2012 Commercial Feed Fund (Non- Appropriated)		-	25.0	-	25.
Non-Appropriated	Funds Total:	-	25.0	-	25.
Fund 9	Source Total:	-	25.0	-	25.
Other Operating Expenditures					
Other Operating Expenses		_	599.1	77.2	676.

Agency:	Arizona Department of Agri	FY 2024	FY 2025 Expenditure	FY 2026 Funding	FY 2026 Tota		
		Actuals	Plan	Issue	Request		
Program: AHA-3-0 Animal Disease, Ownership and Welfare Protection							
Sub Progra	am: AHA-3-1 Animal Disease, Ownership	and Welfare P	rotection				
	isk Management Charges to State gencies	10.7	-	-			
	ternal Service Computer Processing, osting, Maintenance and Support Costs	5.5	-	-			
	xternal Programming and System evelopment Costs	11.2	-	-			
Cł	harges Imposed Related to AFIS.	4.3	-	-			
Ex	xternal Telecommunications Charges	40.4	-	-			
Вι	uilding Rent Charges to State Agencies	8.0	-	-			
	ertificate of Participation (COP) Building ent Charges to State Agencies	84.6	-	-			
Mi	iscellaneous Rent	0.3	-	-			
Re	epair & Maintenance - Vehicles	25.7	-	-			
Re	epair & Maintenance - Other Equipment	0.3	-	-			
	oftware Support, Maintenance Short-term censing	136.5	-	-			
Ur	niforms	9.0	-	-			
Of	ffice Supplies	21.6	-	-			
Co	omputer Supplies	1.2	-	-			
Ot	ther Operating Supplies	44.4	-	-			
Co	onference Registration / Attendance Fees	4.6	-	-			
Ex	xternal Printing	43.1	-	-			
Po	ostage & Delivery	10.1	-	-			
Dı	ues	5.6	-	-			
Ot	ther Miscellaneous Operating	410.3	<u>-</u>				
	Expenditure Category Total:	877.3	599.1	77.2	676.		
Fund Sou							
	eneral Fund (Appropriated)	451.8	210.0	77.2	287.2		
	Appropriated Funds Total:	451.8	210.0	77.2	287.2		

Agency	Arizona Department of Agr	Arizona Department of Agriculture					
		FY 2024 Actuals	FY 2025 Expenditure Plan	FY 2026 Funding Issue	FY 2026 Total Request		
Progran	m: AHA-3-0 Animal Disease, Ownership	and Welfare P	Protection				
Sub Pro	ogram: AHA-3-1 Animal Disease, Ownership	and Welfare P	Protection				
Non-App	propriated Funds						
AH2000	Federal Grants Fund (Non-Appropriated)	4.7	4.1	-	4.1		
AH2012	Commercial Feed Fund (Non- Appropriated)	5.7	15.0	-	15.0		
AH2065	Livestock Custody Fund (Non- Appropriated)	1.1	10.0	-	10.0		
AH2083	Beef Council Fund (Non-Appropriated)	410.3	350.0	-	350.0		
AH2297	Aquaculture Fund (Non-Appropriated)	3.3	8.0	-	8.0		
AH2298	Arizona Protected Native Plant Fund (Non-Appropriated)	-	-	-	-		
AH3011	Agriculture Designated/Donations Fund (Non-Appropriated)	0.4	2.0	-	2.0		
	Non-Appropriated Funds Total:	425.5	389.1	-	389.1		
	Fund Source Total:	877.3	599.1	77.2	676.3		
Capita	al Equipment						
	Capital Equipment	-	10.0	60.0	70.0		
	Other Equipment - Capital Purchase	45.0	-	-	-		
	Expenditure Category Total:	45.0	10.0	60.0	70.0		
Fund	Source						
Appropr	riated Funds						
AA1000	General Fund (Appropriated)	28.1	10.0	60.0	70.0		
	Appropriated Funds Total:	28.1	10.0	60.0	70.0		
Non-App	propriated Funds	·					
AH2000	Federal Grants Fund (Non-Appropriated)	16.9	<u> </u>	<u> </u>	-		
	Non-Appropriated Funds Total:	16.9	<u> </u>	<u> </u>	-		
	Fund Source Total:	45.0	10.0	60.0	70.0		

All dollars are presented in thousands (not FTE)

# **Program Expenditure Schedule**

		FY 2024 Actuals	FY 2025 Expenditure Plan	FY 2026 Funding Issue	FY 2026 Total Request
Program:	AHA-3-0 Animal Disease, Ownershi	p and Welfare P	rotection		
Sub Progra	m: AHA-3-1 Animal Disease, Ownershi	p and Welfare P	rotection		
Non-Capit	tal Equipment				
	on-Capital Resources	_	17.0	25.6	42.6
	rniture - Non-Capital Purchase	0.7	-	-	
Со	omputer Equipment – Non- Capitalized rchases	2.1	-	-	
	Expenditure Category Total:	2.9	17.0	25.6	42.6
Fund Sou	rce				
Appropriated					
AA1000 Ge	eneral Fund (Appropriated)	1.5	10.0	25.6	35.6
	Appropriated Funds Total:	1.5	10.0	25.6	35.0
Non-Approp	riated Funds				
AH2297 Aq	uaculture Fund (Non-Appropriated)	0.6	7.0	-	7.0
	riculture Designated/Donations Fund on-Appropriated)	0.7	-	-	
	Non-Appropriated Funds Total:	1.3	7.0		7.0
	Fund Source Total:	2.9	17.0	25.6	42.6
Transfers	-Out				
Tra	ansfers	-	10.0	-	10.0
	ansfers Out – Not Subject to Cost ocation	9.9	-	-	
7 (1)	Expenditure Category Total:	9.9	10.0		10.0
Fund Sou					
Appropriated					
AA1000 Ge	eneral Fund (Appropriated)	9.9	10.0	_	10.0
	Appropriated Funds Total:	9.9	10.0		10.0
	Fund Source Total:	9.9	10.0	-	10.0
Employee	Retirement Coverage				
Retirement S	System	FTE	Personal Services	Fund#	
ASRS – retur	n to work	1.5	1.5	AA1000-A	
Arizona State	Retirement System	22.6	22.6	AA1000-A	

Operating Schedules

Date Printed:

9/3/2024 9:52:44 AM

Agency:		Arizona Department of Agr	iculture			
			FY 2024 Actuals	FY 2025 Expenditure Plan	FY 2026 Funding Issue	FY 2026 Total Request
Program	n: AHA-3-0	Animal Disease, Ownership	and Welfare P	rotection		
Sub Pro	gram: AHA-3-1	Animal Disease, Ownership	and Welfare P	rotection		
Arizona S	tate Retirement Sys	tem	1.5	1.5	AH2000-N	
Arizona S	tate Retirement Sys	tem	0.5	0.5	AH3011-N	
Sub Pro	gram: AHA-3-2	SLI Animal Damage Contro	l			
Profes	sional & Outside	Services				
	Professional and C	Outside Services	-	65.0	-	65.0
	Other Professional	& Outside Services	65.0	-	-	-
	E	xpenditure Category Total:	65.0	65.0	-	65.0
Fund S	Source					
Appropri	ated Funds					
AA1000	General Fund (App	propriated)	65.0	65.0	-	65.0
Non-Ann	ropriated Funds	Appropriated Funds Total:	65.0	65.0		65.0
AH3011	-	ated/Donations Fund )	-	-	-	-
	Non-	Appropriated Funds Total:	-	-	-	-
		Fund Source Total:	65.0	65.0	-	65.0
Emplo	yee Retirement C	overage				
Retireme	nt System		FTE	Personal Services	Fund#	

Agency	Arizona Department of	f Agriculture			
		FY 2024 Actuals	FY 2025 Expenditure Plan	FY 2026 Funding Issue	FY 2026 Total Request
Prograr	m: AHA-3-0 Animal Disease, Owne	ership and Welfare P	rotection		
Sub Pro	ogram: AHA-3-3 SLI Nuclear Emergenc	y Management			
FTE					
	FTE	2.9	2.9	-	2.9
	Expenditure Category Total	:	-	-	-
Fund	Source				
Appropr	iated Funds				
AH2138	Nuclear Emergency Management Fund (Appropriated)	2.9	2.9	-	2.9
	Appropriated Funds Total	2.9	2.9	-	2.9
	Fund Source Total	2.9	2.9	-	2.9
Perso	nal Services				
	Personal Services	 199.9	197.5	-	197.5
	Expenditure Category Total	199.9	197.5	-	197.5
Fund	Source				
Appropr	riated Funds				
AH2138	Nuclear Emergency Management Fund (Appropriated)	199.9	197.5	-	197.5
	Appropriated Funds Total	199.9	197.5	-	197.5
	Fund Source Total	199.9	197.5	-	197.5

Agency	y: Arizona Department of A	griculture			
		FY 2024 Actuals	FY 2025 Expenditure Plan	FY 2026 Funding Issue	FY 2026 Total Request
Progra	m: AHA-3-0 Animal Disease, Ownersl	hip and Welfare P	rotection		
Sub Pr	ogram: AHA-3-3 SLI Nuclear Emergency M	Management			
Empl	oyee Related Expenditures				
	Employee Related Expenses	-	83.8	-	83.8
	FICA Taxes	15.1	-	-	
	Medical Insurance	13.9	-	-	
	Basic Life	0.0	-	-	
	Long-Term Disability (ASRS)	0.2	-	-	
	Dental Insurance	0.1	-	-	
	Workers' Compensation	1.2	-	-	
	Arizona State Retirement System	18.5	-	-	
	Personnel Board Pro-Rata Charges	1.7	-	-	
	Information Technology Pro Rata Charge	1.2	-	-	
	Accumulated Sick Leave Fund Charge	0.8	-	-	
	Expenditure Category Total:	52.8	83.8	-	83.8
	Source				
	riated Funds				
AH2138	Nuclear Emergency Management Fund (Appropriated)	52.8	83.8	-	83.8
	Appropriated Funds Total:	52.8	83.8	<u> </u>	83.8
	Fund Source Total:	52.8	83.8	<u> </u>	83.8
Trave	In-State				
	Travel In-State	<u>-</u>	10.0	<del>-</del>	10.0
	Motor Pool Charges	3.2	-	-	
	Expenditure Category Total:	3.2	10.0	-	10.0
Fund	Source				
	riated Funds				
AH2138	Nuclear Emergency Management Fund (Appropriated)	3.2	10.0	-	10.0
	Appropriated Funds Total:	3.2	10.0	-	10.0
	Fund Source Total:	3.2	10.0	-	10.0

Agency	: Arizona Department of Agr	iculture			
		FY 2024 Actuals	FY 2025 Expenditure Plan	FY 2026 Funding Issue	FY 2026 Total Request
Progran	m: AHA-3-0 Animal Disease, Ownership	o and Welfare P	rotection		
Sub Pro	ogram: AHA-3-3 SLI Nuclear Emergency Ma	nagement			
Trave	Out-Of-State				
	Travel Out of State	-	3.2	-	3.2
	Airfare and Other Common Carrier Charges	1.2	-	-	-
	Lodging Out-of-State	0.8	-	-	-
	Meals with Overnight Stay	1.4	-	-	-
	Other Miscellaneous Out-of- State Travel	0.2	-	-	-
	Expenditure Category Total:	3.5	3.2	-	3.2
Fund	Source				
Appropr	iated Funds				
AH2138	Nuclear Emergency Management Fund (Appropriated)	3.5	3.2	-	3.2
	Appropriated Funds Total:	3.5	3.2	-	3.2
	Fund Source Total:	3.5	3.2	-	3.2

Agency:	Arizona Department of Ag	riculture			
		FY 2024 Actuals	FY 2025 Expenditure Plan	FY 2026 Funding Issue	FY 2026 Total Request
Program:	AHA-3-0 Animal Disease, Ownersh	ip and Welfare P	rotection		
Sub Prog	ram: AHA-3-3 SLI Nuclear Emergency M	anagement			
Other O	perating Expenditures				
(	Other Operating Expenses	-	14.1	-	14.1
	Risk Management Charges to State Agencies	0.9	-	-	-
	nternal Service Computer Processing, Hosting, Maintenance and Support Costs	0.4	-	-	-
	External Programming and System Development Costs	1.8	-	-	-
(	Charges Imposed Related to AFIS.	0.3	-	-	-
	Certificate of Participation (COP) Building Rent Charges to State Agencies	1.6	-	-	-
F	Repair & Maintenance - Vehicles	0.1	-	-	
ι	Jniforms	0.0	-	-	
(	Office Supplies	0.1	-	-	
(	Other Operating Supplies	0.1	-	-	
(	Conference Registration / Attendance Fees	0.6	-	-	
	Expenditure Category Total:	6.0	14.1	-	14.1
Fund So					
Appropriat	ed Funds				
	Nuclear Emergency Management Fund Appropriated)	6.0	14.1	<del>-</del>	14.1
	Appropriated Funds Total:	6.0	14.1		14.1
	Fund Source Total:	6.0	14.1	<u> </u>	14.1
Capital E	Equipment				
(	Other Equipment - Capital Purchase	41.2	_	_	-
	Expenditure Category Total:	41.2	-	-	
Fund So Appropriat					
	Nuclear Emergency Management Fund Appropriated)	41.2	-	-	-
	Appropriated Funds Total:	41.2	-	-	
	Fund Source Total:	41.2	-	-	

Agency: Arizona Department of Agr	riculture			
	FY 2024 Actuals	FY 2025 Expenditure Plan	FY 2026 Funding Issue	FY 2026 Total Request
Program: AHA-3-0 Animal Disease, Ownership	p and Welfare P	rotection		
Sub Program: AHA-3-3 SLI Nuclear Emergency Ma	ınagement			
Non-Capital Equipment				
Other Equipment - Non- Capital Purchase	2.4	-	-	-
Expenditure Category Total:	2.4	-		-
Fund Source				
Appropriated Funds				
AH2138 Nuclear Emergency Management Fund (Appropriated)	2.4	-	<u>-</u>	-
Appropriated Funds Total:	2.4	-		-
Fund Source Total:	2.4	-		
Employee Retirement Coverage				
Retirement System	FTE	Personal Services	Fund#	
Arizona State Retirement System	2.9	2.9	 AH2138-A	

		FY 2024 Actuals	FY 2025 Expenditure Plan	FY 2026 Funding Issue	FY 2026 Total Request
Progran	m: AHA-4-0 Pest Exclusion and Export	Services			
FTE					
	FTE	51.5	51.5	<u>-</u>	51.5
	Expenditure Category Total:	-			-
Fund	Source	·			
	iated Funds				
AA1000		42.0	42.0		42.0
AA 1000	General Fund (Appropriated)  Appropriated Funds Total:	42.0	42.0		42.0
Non-App	propriated Funds	72.0	72.0		72.0
AH2000	Federal Grants Fund (Non-Appropriated)	7.0	7.0	-	7.0
AH2372	Industrial Hemp Trust Fund (Non- Appropriated)	2.5	2.5	-	2.5
	Non-Appropriated Funds Total:	9.5	9.5		9.5
	Fund Source Total:	51.5	51.5		51.5
Perso	nal Services				
	Personal Services	2,733.6	2,815.2	-	2,815.2
	Expenditure Category Total:	2,733.6	2,815.2	-	2,815.2
Fund	Source				
Appropr	iated Funds				
AA1000	General Fund (Appropriated)	2,170.8	2,230.0	-	2,230.0
Non-App	Appropriated Funds Total:	2,170.8	2,230.0	-	2,230.0
AH2000	Federal Grants Fund (Non-Appropriated)	449.0	432.6	-	432.6
AH2054	Dangerous Plants, Pests and Diseases Fund (Non-Appropriated)	16.3	30.0	-	30.0
AH2372	Industrial Hemp Trust Fund (Non- Appropriated)	97.6	122.6	-	122.6
	Non-Appropriated Funds Total:	562.8	585.2		585.2
	Fund Source Total:	2,733.6	2,815.2		2,815.2
Emplo	oyee Related Expenditures				
	Employee Related Expenses	-	1,198.7	-	1,198.7
	FICA Taxes	202.1	-	-	-
	Medical Insurance	567.4	-	-	-

Agency	: Arizona Department of Ag	griculture			
		FY 2024 Actuals	FY 2025 Expenditure Plan	FY 2026 Funding Issue	FY 2026 Total Request
Progran	n: AHA-4-0 Pest Exclusion and Expo	rt Services			
	Basic Life	0.4	-	-	-
	Long-Term Disability (ASRS)	3.9	-	-	-
	Dental Insurance	3.9	-	-	-
	Workers' Compensation	19.2	-	-	-
	Arizona State Retirement System	316.0	-	-	-
	Personnel Board Pro-Rata Charges	23.5	-	-	-
	Information Technology Pro Rata Charge	16.7	-	-	-
	Accumulated Sick Leave Fund Charge	10.9	<u>-</u> , _	<u> </u>	_
	Expenditure Category Total:	1,163.9	1,198.7		1,198.7
Fund S	Source				
Appropri	iated Funds				
AA1000	General Fund (Appropriated)	932.2	874.2	-	874.2
Non-App	Appropriated Funds Total: propriated Funds	932.2	874.2	-	874.2
AH2000	Federal Grants Fund (Non-Appropriated)	191.3	259.5	-	259.5
AH2054	Dangerous Plants, Pests and Diseases Fund (Non-Appropriated)	6.5	15.0	-	15.0
AH2372	Industrial Hemp Trust Fund (Non-Appropriated)	33.9	50.0	-	50.0
	Non-Appropriated Funds Total:	231.7	324.5	<u> </u>	324.5
	Fund Source Total:	1,163.9	1,198.7	<u> </u>	1,198.7
Profes	ssional & Outside Services				
	Professional and Outside Services	-	176.0	-	176.0
	Other Professional & Outside Services	101.8	-	-	-
	Expenditure Category Total:	101.8	176.0	-	176.0
	Source iated Funds				
AA1000	General Fund (Appropriated)	_	25.0	-	25.0
	· · · · · · · · · · · · · · · · · · ·		25.0		25.0
	Appropriated Funds Total:	-	25.0	-	2

		FY 2024 Actuals	FY 2025 Expenditure Plan	FY 2026 Funding Issue	FY 2026 Total Request
Progran	m: AHA-4-0 Pest Exclusion and Export	Services			
Non-App	propriated Funds				
AH2000	Federal Grants Fund (Non-Appropriated)	78.9	120.0	-	120.0
AH2054	Dangerous Plants, Pests and Diseases Fund (Non-Appropriated)	17.7	21.0	-	21.0
AH2372	Industrial Hemp Trust Fund (Non- Appropriated)	5.2	10.0	-	10.0
	Non-Appropriated Funds Total:	101.8	151.0		151.0
	Fund Source Total:	101.8	176.0		176.0
Trave	l In-State				
	Travel In-State	-	474.1	-	474.1
	Motor Pool Charges	540.5	-	-	-
	Lodging	4.5	-	-	-
	Meals with Overnight Stay	1.8	-	-	-
	Expenditure Category Total:	546.8	474.1		474.1
Fund	Source				
Appropr	riated Funds				
AA1000	General Fund (Appropriated)	439.9	343.2	-	343.2
Non-App	Appropriated Funds Total:	439.9	343.2	-	343.2
AH2000	Federal Grants Fund (Non-Appropriated)	75.8	78.6	_	78.6
AH2054	Dangerous Plants, Pests and Diseases Fund (Non-Appropriated)	3.1	25.2	-	25.2
AH2372	Industrial Hemp Trust Fund (Non- Appropriated)	28.1	27.1	-	27.1
	Non-Appropriated Funds Total:	106.9	130.9		130.9
	Fund Source Total:	546.8	474.1		474.1
Trave	I Out-Of-State				
	Travel Out of State	_	20.2	-	20.2
	Airfare and Other Common Carrier Charges	2.9	-	-	-
	Lodging Out-of-State	4.1	-	-	-
	Meals with Overnight Stay	1.0	-	-	-
	Other Miscellaneous Out-of- State Travel	0.3	-	-	-
	Expenditure Category Total:	8.3	20.2		20.2

Agency	Arizona Department of Agri	culture			
		FY 2024 Actuals	FY 2025 Expenditure Plan	FY 2026 Funding Issue	FY 2026 Total Request
Prograr	m: AHA-4-0 Pest Exclusion and Export	Services			
Fund	Source				
Appropr	riated Funds				
AA1000	General Fund (Appropriated)	8.3	5.0	-	5.0
	Appropriated Funds Total:	8.3	5.0	-	5.0
Non-App	propriated Funds				
AH2000	Federal Grants Fund (Non-Appropriated)	-	8.2	-	8.2
AH2054	Dangerous Plants, Pests and Diseases Fund (Non-Appropriated)	-	2.0	-	2.0
AH2372	Industrial Hemp Trust Fund (Non- Appropriated)	-	5.0	-	5.0
	Non-Appropriated Funds Total:	-	15.2	-	15.2
	Fund Source Total:	8.3	20.2	-	20.2
Other	Operating Expenditures				
	Other Operating Expenses	-	590.1	-	590.1
	Risk Management Charges to State Agencies	18.9	-	-	-
	Internal Service Computer Processing, Hosting, Maintenance and Support Costs	9.7	-	-	-
	External Programming and System Development Costs	20.1	-	-	-
	Charges Imposed Related to AFIS.	6.7	-	-	-
	External Telecommunications Charges	65.1	-	-	-
	Electricity	7.9	-	-	-
	Building Rent Charges to State Agencies	41.6	-	-	-
	Certificate of Participation (COP) Building Rent Charges to State Agencies	150.7	-	-	-
	Rental of Land & Buildings	48.2	-	-	-
	Miscellaneous Rent	1.9	-	-	-
	Other Internal Services	100.4	-	-	
	Repair & Maintenance - Vehicles	0.4	-	-	
	Repair & Maintenance - Other Equipment	6.8	-	-	
	Repair & Maintenance - Other	7.0	-	-	
	Software Support, Maintenance Short-term Licensing	8.1	-	-	
	Uniforms	23.0	-	-	
	Office Supplies	11.0	-	-	

Date Printed: 9/3/2024 9:52:44 AM

Agency	Arizona Department of Agri	iculture			
		FY 2024 Actuals	FY 2025 Expenditure Plan	FY 2026 Funding Issue	FY 2026 Total Request
Progran	m: AHA-4-0 Pest Exclusion and Export	Services			
	Computer Supplies	0.2	-	-	-
	Housekeeping Supplies	8.0	-	-	-
	Medical and Dental Supplies	2.1	-	-	-
	Other Operating Supplies	173.0	-	-	-
	Conference Registration / Attendance Fees	4.5	-	-	-
	Postage & Delivery	11.0	-	-	-
	Dues	2.5	-	-	-
	Books, Subscriptions & Publications	3.7	-	-	-
	Expenditure Category Total:	732.4	590.1	-	590.1
	Source riated Funds				
AA1000	General Fund (Appropriated)	558.3	461.2	-	461.2
Non-App	Appropriated Funds Total: propriated Funds	558.3	461.2	-	461.2
AH2000	Federal Grants Fund (Non-Appropriated)	51.5	87.5	-	87.5
AH2054	Dangerous Plants, Pests and Diseases Fund (Non-Appropriated)	10.7	20.0	-	20.0
AH2372	Industrial Hemp Trust Fund (Non- Appropriated)	107.7	16.0	-	16.0
AH3011	Agriculture Designated/Donations Fund (Non-Appropriated)	4.2	5.4	<del>-</del>	5.4
	Non-Appropriated Funds Total:	174.1	128.9		128.9
	Fund Source Total:	732.4	590.1	<u> </u>	590.1
Capita	al Equipment				
	Capital Equipment	-	6.0	-	6.0
	Expenditure Category Total:	-	6.0	-	6.0
Fund	Source				
Appropr	riated Funds				
AA1000	General Fund (Appropriated)	-	5.0	-	5.0
	Appropriated Funds Total:	-	5.0	-	5.0

FY 2024 Expenditure Funding To					
			Expenditure	Funding	FY 2026 Total Request
Progran	m: AHA-4-0 Pest Exclusion and Export	Services			
Non-App	propriated Funds				
AH2054	Dangerous Plants, Pests and Diseases Fund (Non-Appropriated)	-	0.5	-	0.5
AH2372	Industrial Hemp Trust Fund (Non- Appropriated)	-	0.5	-	0.5
	Non-Appropriated Funds Total:	-	1.0	-	1.0
	Fund Source Total:		6.0	-	6.0
Non-C	Capital Equipment				
	Non-Capital Resources	-	1.0	-	1.0
	Computer Equipment – Non- Capitalized Purchases	39.1	-	-	-
	Other Equipment - Non- Capital Purchase	4.3	-	-	-
	Expenditure Category Total:	43.4	1.0	-	1.0
Fund	Source				
Appropr	iated Funds				
AA1000	General Fund (Appropriated)	41.0	-	-	-
Non-App	Appropriated Funds Total:	41.0	-	-	-
AH2054	Dangerous Plants, Pests and Diseases Fund (Non-Appropriated)	2.4	0.5	-	0.5
AH2372	Industrial Hemp Trust Fund (Non- Appropriated)	-	0.5	-	0.5
	Non-Appropriated Funds Total:	2.4	1.0	-	1.0
	Fund Source Total:	43.4	1.0	-	1.0

### **Employee Retirement Coverage**

Retirement System	FTE	Personal Services	Fund#
Arizona State Retirement System	42.0	2,230.0	AA1000-A
Arizona State Retirement System	7.0	432.6	AH2000-N
Arizona State Retirement System	-	30.0	AH2054-N
Arizona State Retirement System	2.5	122.6	AH2372-N

### Sub Program: AHA-4-1 Pest Exclusion and Export Services

Agency:	Agency: Arizona Department of Agriculture						
		FY 2024 Actuals	FY 2025 Expenditure Plan	FY 2026 Funding Issue	FY 2026 Total Request		
Program:	AHA-4-0 Pest Exclusion and Export	Services					
Sub Prog	ram: AHA-4-1 Pest Exclusion and Export	Services					
FTE							
F	TE	51.5	51.5	-	51.5		
	Expenditure Category Total:	-	-	-	-		
Fund So	ource						
Appropriat	ed Funds						
AA1000 (	General Fund (Appropriated)	42.0	42.0	<u>-</u>	42.0		
Non-Appro	Appropriated Funds Total:	42.0	42.0	-	42.0		
	Federal Grants Fund (Non-Appropriated)	7.0	7.0	-	7.0		
AH2372	ndustrial Hemp Trust Fund (Non- Appropriated)	2.5	2.5	-	2.5		
	Non-Appropriated Funds Total:	9.5	9.5	-	9.5		
	Fund Source Total:	51.5	51.5	-	51.5		
Persona	I Services						
F	Personal Services	2,733.6	2,815.2	-	2,815.2		
	Expenditure Category Total:	2,733.6	2,815.2	-	2,815.2		
Fund So	ource						
Appropriat	ed Funds						
AA1000 (	General Fund (Appropriated)	2,170.8	2,230.0	<u> </u>	2,230.0		
Non-Appro	Appropriated Funds Total: —— priated Funds	2,170.8	2,230.0	-	2,230.0		
	Federal Grants Fund (Non-Appropriated)	449.0	432.6	<u>-</u>	432.6		
AH2054 [	Dangerous Plants, Pests and Diseases Fund (Non-Appropriated)	16.3	30.0	-	30.0		
	ndustrial Hemp Trust Fund (Non- Appropriated)	97.6	122.6	-	122.6		
	Non-Appropriated Funds Total:	562.8	585.2	-	585.2		
	Fund Source Total:	2,733.6	2,815.2	<u> </u>	2,815.2		

Agency	Arizona Department of Agr	iculture			
		FY 2024 Actuals	FY 2025 Expenditure Plan	FY 2026 Funding Issue	FY 2026 Total Request
Prograi	m: AHA-4-0 Pest Exclusion and Export	Services			
Sub Pro	ogram: AHA-4-1 Pest Exclusion and Export	Services			
Emplo	byee Related Expenditures				
	Employee Related Expenses	<u>-</u>	1,198.7	-	1,198.7
	FICA Taxes	202.1	-	-	
	Medical Insurance	567.4	-	-	
	Basic Life	0.4	-	-	
Long-Term Disability (ASRS)		3.9	-	-	
Dental Insurance		3.9	-	-	
	Workers' Compensation	19.2	-	-	
	Arizona State Retirement System	316.0	-	-	
	Personnel Board Pro-Rata Charges	23.5	-	-	
	Information Technology Pro Rata Charge	16.7	-	-	
	Accumulated Sick Leave Fund Charge	10.9	-	-	
	Expenditure Category Total:	1,163.9	1,198.7	-	1,198.7
Fund	Source				
Appropr	riated Funds				
AA1000	General Fund (Appropriated)	932.2	874.2	-	874.2
Non-Ap <sub>l</sub>	Appropriated Funds Total:	932.2	874.2	-	874.2
AH2000	Federal Grants Fund (Non-Appropriated)	191.3	259.5	-	259.5
AH2054	Dangerous Plants, Pests and Diseases Fund (Non-Appropriated)	6.5	15.0	-	15.0
AH2372	Industrial Hemp Trust Fund (Non- Appropriated)	33.9	50.0	-	50.0
	Non-Appropriated Funds Total:	231.7	324.5		324.5
	Fund Source Total:	1,163.9	1,198.7	-	1,198.7

Agency	Arizona Department of Agi	riculture			
		FY 2024 Actuals	FY 2025 Expenditure Plan	FY 2026 Funding Issue	FY 2026 Total Request
Progran	m: AHA-4-0 Pest Exclusion and Export	Services			
Sub Pro	ogram: AHA-4-1 Pest Exclusion and Export	Services			
Profes	ssional & Outside Services				
	Professional and Outside Services	-	176.0	_	176.0
	Other Professional & Outside Services	101.8	-	-	-
	Expenditure Category Total:	101.8	176.0	-	176.0
	Source riated Funds				
AA1000	General Fund (Appropriated)	-	25.0	-	25.0
Non-App	Appropriated Funds Total:	-	25.0	-	25.0
AH2000	Federal Grants Fund (Non-Appropriated)	78.9	120.0	-	120.0
AH2054	Dangerous Plants, Pests and Diseases Fund (Non-Appropriated)	17.7	21.0	-	21.0
AH2372	Industrial Hemp Trust Fund (Non- Appropriated)	5.2	10.0	-	10.0
	Non-Appropriated Funds Total:	101.8	151.0	-	151.0
	Fund Source Total:	101.8	176.0	-	176.0

Agency	Arizona Department of Ag	griculture			
		FY 2024 Actuals	FY 2025 Expenditure Plan	FY 2026 Funding Issue	FY 2026 Total Request
Prograi	m: AHA-4-0 Pest Exclusion and Expo	rt Services			
Sub Pro	ogram: AHA-4-1 Pest Exclusion and Expo	rt Services			
Trave	l In-State				
	Travel In-State	-	450.9	-	450.9
	Motor Pool Charges	517.3	-	-	-
	Lodging	4.5	-	-	-
	Meals with Overnight Stay	1.8	-	-	-
	Expenditure Category Total:	523.6	450.9	-	450.9
Fund	Source				
Appropr	riated Funds				
AA1000	General Fund (Appropriated)	416.7	320.0	-	320.0
Non-Ap <sub>l</sub>	Appropriated Funds Total:	416.7	320.0	-	320.0
AH2000	Federal Grants Fund (Non-Appropriated)	75.8	78.6	-	78.6
AH2054	Dangerous Plants, Pests and Diseases Fund (Non-Appropriated)	3.1	25.2	-	25.2
AH2372	Industrial Hemp Trust Fund (Non- Appropriated)	28.1	27.1	-	27.1
	Non-Appropriated Funds Total:	106.9	130.9	-	130.9
	Fund Source Total:	523.6	450.9	-	450.9

Agency	Arizona Department of Ag	riculture			
		FY 2024 Actuals	FY 2025 Expenditure Plan	FY 2026 Funding Issue	FY 2026 Total Request
Prograi	m: AHA-4-0 Pest Exclusion and Expor	t Services			
Sub Pro	ogram: AHA-4-1 Pest Exclusion and Expor	t Services			
Trave	l Out-Of-State				
	Travel Out of State	-	20.2	-	20.2
	Airfare and Other Common Carrier Charges	2.9	-	-	-
	Lodging Out-of-State	4.1	-	-	-
	Meals with Overnight Stay	1.0	-	-	_
	Other Miscellaneous Out-of- State Travel	0.3	-	-	-
	Expenditure Category Total:	8.3	20.2	-	20.2
Fund	Source				
Appropr	riated Funds				
AA1000	General Fund (Appropriated)	8.3	5.0	-	5.0
Non-Apı	Appropriated Funds Total: propriated Funds	8.3	5.0	-	5.0
AH2000	Federal Grants Fund (Non-Appropriated)	-	8.2	-	8.2
AH2054	Dangerous Plants, Pests and Diseases Fund (Non-Appropriated)	-	2.0	-	2.0
AH2372	Industrial Hemp Trust Fund (Non- Appropriated)	-	5.0	-	5.0
	Non-Appropriated Funds Total:	-	15.2	-	15.2
	Fund Source Total:	8.3	20.2		20.2
Other	Operating Expenditures				
	Other Operating Expenses	-	590.1	-	590.1
	Risk Management Charges to State Agencies	18.9	-	-	-
	Internal Service Computer Processing, Hosting, Maintenance and Support Costs	9.7	-	-	-
	External Programming and System Development Costs	20.1	-	-	-
	Charges Imposed Related to AFIS.	6.7	-	-	-
	External Telecommunications Charges	65.1	-	-	-
	Electricity	7.9	-	-	-
	Building Rent Charges to State Agencies	41.6	-	-	-
	Certificate of Participation (COP) Building Rent Charges to State Agencies	150.7	-	-	-

			FY 2024 Actuals	FY 2025 Expenditure Plan	FY 2026 Funding Issue	FY 2026 Total Request
Program:	AHA-4-0	Pest Exclusion and Export	Services			- toquoo
	ram: AHA-4-1	Pest Exclusion and Export				
	Rental of Land & E	•	48.2	-	-	
	Miscellaneous Rer		1.9	-	-	•
	Other Internal Serv		100.4	-	-	
F	Repair & Maintena	ince - Vehicles	0.4	-	-	
F	Repair & Maintena	ince - Other Equipment	6.8	-	-	
F	Repair & Maintena	ince - Other	7.0	-	-	-
	Software Support, Licensing	Maintenance Short-term	8.1	-	-	
l	Uniforms		23.0	-	-	
(	Office Supplies		11.0	-	-	
(	Computer Supplies	S	0.2	-	-	
ŀ	Housekeeping Sur	oplies	8.0	-	-	
1	Medical and Denta	al Supplies	2.1	-	-	
(	Other Operating S	upplies	173.0	-	-	
(	Conference Regist	tration / Attendance Fees	4.5	-	-	
ſ	Postage & Deliver	y	11.0	-	-	
Ι	Dues		2.5	-	-	
ſ	Books, Subscription	ons & Publications	3.7	-	-	
	E	xpenditure Category Total:	732.4	590.1	-	590.1
Fund Sc	ource					
Appropriat	ted Funds					
AA1000 (	General Fund (Ap <sub>l</sub>	oropriated)	558.3	461.2	-	461.2
		Appropriated Funds Total:	558.3	461.2	-	461.2
Non-Appro	opriated Funds					
AH2000 F	Federal Grants Fu	nd (Non-Appropriated)	51.5	87.5	-	87.5
	Dangerous Plants, Fund (Non-Approp	Pests and Diseases oriated)	10.7	20.0	-	20.0
	Industrial Hemp Tr Appropriated)	rust Fund (Non-	107.7	16.0	-	16.0
	Agriculture Design (Non-Appropriated	ated/Donations Fund )	4.2	5.4	-	5.4
	Non	-Appropriated Funds Total:	174.1	128.9	-	128.9
		Fund Source Total:	732.4	590.1		590.

Agency	: Arizona Department of Agri		FY 2025	FY 2026	FY 2026
		FY 2024 Actuals	Expenditure Plan	Funding Issue	Total Request
Progran	n: AHA-4-0 Pest Exclusion and Export	Services			
Sub Pro	ogram: AHA-4-1 Pest Exclusion and Export	Services			
Capita	al Equipment				
•	Capital Equipment	_	6.0	_	6.0
	Expenditure Category Total:		6.0		6.0
Fund 9	Source				
	iated Funds				
AA1000	General Fund (Appropriated)	-	5.0	-	5.0
Nam Amm	Appropriated Funds Total:	-	5.0	-	5.0
	propriated Funds		0.5		0.5
AH2054	Dangerous Plants, Pests and Diseases Fund (Non-Appropriated)	-	0.5	-	0.5
AH2372	Industrial Hemp Trust Fund (Non- Appropriated)	-	0.5	-	0.5
	Non-Appropriated Funds Total:	-	1.0	-	1.0
	Fund Source Total:		6.0		6.0
Non-C	apital Equipment				
	Non-Capital Resources	-	1.0	-	1.0
	Computer Equipment – Non- Capitalized Purchases	39.1	-	-	-
	Other Equipment - Non- Capital Purchase	4.3	<u>-</u> _	<u> </u>	
	Expenditure Category Total:	43.4	1.0		1.0
Fund	Source				
Appropr	iated Funds				
AA1000	General Fund (Appropriated)	41.0	<u> </u>		-
Non-App	Appropriated Funds Total:	41.0	<u> </u>		
AH2054	Dangerous Plants, Pests and Diseases Fund (Non-Appropriated)	2.4	0.5	-	0.5
AH2372	Industrial Hemp Trust Fund (Non- Appropriated)	-	0.5	-	0.5
	Non-Appropriated Funds Total:	2.4	1.0	-	1.0
	Fund Source Total:	43.4	1.0	-	1.0

**Employee Retirement Coverage** 

Date Printed:

Agency: Arizona Department of Ag	riculture			
_	FY 2024 Actuals	FY 2025 Expenditure Plan	FY 2026 Funding Issue	FY 2026 Total Request
Program: AHA-4-0 Pest Exclusion and Export	Services			
Sub Program: AHA-4-1 Pest Exclusion and Export	Services			
Retirement System	FTE	Personal Services	Fund#	
Arizona State Retirement System	42.0	42.0	AA1000-A	
Arizona State Retirement System	7.0	7.0	AH2000-N	
Arizona State Retirement System	-	-	AH2054-N	
Arizona State Retirement System	2.5	2.5	AH2372-N	
Sub Program: AHA-4-2 SLI Red Imported Fire Ant				
Travel In-State				
Travel In-State	-	23.2	-	23.2
Motor Pool Charges	23.2		<u> </u>	-
Expenditure Category Total:	23.2	23.2	<u> </u>	23.2
Fund Source				
Appropriated Funds				
AA1000 General Fund (Appropriated)	23.2	23.2	-	23.2
Appropriated Funds Total:	23.2	23.2		23.2
Fund Source Total:	23.2	23.2		23.2
Employee Retirement Coverage				
Retirement System	FTE	Personal Services	Fund#	

Agency: Arizona Department of A	FY 2024	FY 2025 Expenditure	FY 2026 Funding	FY 2026 Total
	Actuals	Plan	Issue	Request
Program: AHA-5-0 Native Plant and Cultural	Resources Prote	ection		
FTE				
FTE	0.1	0.1	-	0.1
Expenditure Category Total:		_	_	
Fundament	·	-		
Fund Source				
Non-Appropriated Funds				
AH2000 Federal Grants Fund (Non-Appropriated)	0.1	0.1	<del>-</del> -	0.1
Non-Appropriated Funds Total:	0.1	0.1		0.1
Fund Source Total:	0.1	0.1		0.1
Personal Services				
Personal Services	7.7	8.6	-	8.6
Expenditure Category Total:	7.7	8.6	-	8.0
Fundament	·	<del></del>	·_	
Fund Source Non-Appropriated Funds				
AH2000 Federal Grants Fund (Non-Appropriated)	7.7	8.6		8.6
Non-Appropriated Funds Total:	7.7	8.6		8.6
Fund Source Total:	7.7	8.6		8.6
r and source rotal.				
Employee Related Expenditures				
Employee Related Expenses	-	3.7	-	3.7
FICA Taxes	0.6	-	-	
Medical Insurance	1.9	-	-	
Basic Life	0.0	-	-	
Long-Term Disability (ASRS)	0.0	-	-	
Dental Insurance	0.0	-	-	
Workers' Compensation	0.1	-	-	
Arizona State Retirement System	0.9	-	-	
Personnel Board Pro-Rata Charges	0.1	-	-	
Information Technology Pro Rata Charge	0.0	-	-	
Accumulated Sick Leave Fund Charge	0.0	<u>-</u> _	<u>-</u> ,	
Expenditure Category Total:	3.6	3.7	-	3.

**Fund Source** 

Non-Appropriated Funds

		FY 2024 Actuals	FY 2025 Expenditure Plan	FY 2026 Funding Issue	FY 2026 Total Request
Prograr	m: AHA-5-0 Native Plant and Cultural R	esources Prote	ection		
AH2000	Federal Grants Fund (Non-Appropriated)	3.6	3.7	-	3.7
	Non-Appropriated Funds Total:	3.6	3.7	-	3.7
	Fund Source Total:	3.6	3.7	-	3.7
Profes	ssional & Outside Services				
	Professional and Outside Services	-	187.8	-	187.8
	Other Professional & Outside Services	141.8	-	-	-
	Expenditure Category Total:	141.8	187.8	-	187.8
	Source propriated Funds				
AH2000	Federal Grants Fund (Non-Appropriated)	141.8	187.8	-	187.8
	Non-Appropriated Funds Total:	141.8	187.8	-	187.8
	Fund Source Total:	141.8	187.8	-	187.8
Travel	I In-State				
	Travel In-State	-	18.0	-	18.0
	Motor Pool Charges	15.3	-	-	-
	Expenditure Category Total:	15.3	18.0		18.0
Fund	Source				
Non-App	propriated Funds				
AH2298	Arizona Protected Native Plant Fund (Non- Appropriated)	15.3	18.0		18.0
	Non-Appropriated Funds Total:	15.3	18.0	<u> </u>	18.0
	Fund Source Total:	15.3	18.0	<u> </u>	18.0
Other	Operating Expenditures				
	Other Operating Expenses	-	10.0	-	10.0
	External Programming and System Development Costs	0.5	-	-	-
	Charges Imposed Related to AFIS.	0.2	-	-	-
	External Telecommunications Charges	1.1	-	-	-
	Repair & Maintenance - Vehicles	0.4	<u> </u>	<u> </u>	-
	Expenditure Category Total:	2.2	10.0	-	10.0

Agency: Arizona Department of Ag	riculture			
	FY 2024 Actuals	FY 2025 Expenditure Plan	FY 2026 Funding Issue	FY 2026 Total Request
Program: AHA-5-0 Native Plant and Cultural F	Resources Prote	ection		
Non-Appropriated Funds				
AH2298 Arizona Protected Native Plant Fund (Non-Appropriated)	2.2	10.0	-	10.0
Non-Appropriated Funds Total:	2.2	10.0		10.0
Fund Source Total:	2.2	10.0		10.0
Transfers-Out				
Transfers	-	6.5	-	6.5
Indirect Cost Transfers Out – Not Subject to Cost Allocation	25.1	-	-	-
Expenditure Category Total:	25.1	6.5		6.5
Fund Source				
Non-Appropriated Funds				
AH2000 Federal Grants Fund (Non-Appropriated)	25.1	6.5	-	6.5
Non-Appropriated Funds Total:	25.1	6.5	-	6.5
Fund Source Total:	25.1	6.5		6.5
Employee Retirement Coverage				
Retirement System	FTE	Personal Services	Fund#	
Arizona State Retirement System	0.1	8.6	AH2000-N	
Sub Program: AHA-5-1 Native Plant and Cultural F	Resources Prote	ection		
FTE				
FTE	0.1	0.1		0.1
Expenditure Category Total:	-	-	-	-
Fund Source				
Non-Appropriated Funds				
AH2000 Federal Grants Fund (Non-Appropriated)	0.1	0.1	-	0.1
`,				
Non-Appropriated Funds Total:	0.1	0.1	-	0.1

Agency:	Arizona Department of Agri	culture			
		FY 2024 Actuals	FY 2025 Expenditure Plan	FY 2026 Funding Issue	FY 2026 Total Request
Program: A	HA-5-0 Native Plant and Cultural Re	esources Prote	ection		
Sub Program: Al	HA-5-1 Native Plant and Cultural Re	esources Prote	ction		
Personal Service	ces				
Personal	Services	7.7	8.6	-	8.6
	Expenditure Category Total:	7.7	8.6	-	8.6
Fund Source					
Non-Appropriated	Funds				
AH2000 Federal G	Grants Fund (Non-Appropriated)	7.7	8.6	_	8.6
	Non-Appropriated Funds Total:	7.7	8.6	-	8.6
	Fund Source Total:	7.7	8.6	-	8.6
Employee Relat	ted Expenditures				
Employee	e Related Expenses	-	3.7	-	3.7
FICA Tax	es	0.6	-	-	
Medical I	nsurance	1.9	-	-	
Basic Life	9	0.0	-	-	
Long-Ter	m Disability (ASRS)	0.0	-	-	-
Dental In:	surance	0.0	-	-	-
Workers'	Compensation	0.1	-	-	
Arizona S	State Retirement System	0.9	-	-	
Personne	el Board Pro-Rata Charges	0.1	-	-	-
Information	on Technology Pro Rata Charge	0.0	-	-	
Accumula	ated Sick Leave Fund Charge	0.0	<u> </u>	<u> </u>	
	Expenditure Category Total:	3.6	3.7	-	3.7
Fund Source					
Non-Appropriated	Funds				
AH2000 Federal C	Grants Fund (Non-Appropriated)	3.6	3.7	<u> </u>	3.7
	Non-Appropriated Funds Total:	3.6	3.7		3.7
	Fund Source Total:	3.6	3.7	<u>-</u>	3.7

Agency	Arizona Department of Ag	riculture			
		FY 2024 Actuals	FY 2025 Expenditure Plan	FY 2026 Funding Issue	FY 2026 Total Request
Progran	n: AHA-5-0 Native Plant and Cultural F	Resources Prote	ection		
Sub Pro	ogram: AHA-5-1 Native Plant and Cultural F	Resources Prote	ection		
Profes	ssional & Outside Services				
	Professional and Outside Services	-	187.8	-	187.8
	Other Professional & Outside Services	141.8	-	-	-
	Expenditure Category Total:	141.8	187.8	-	187.8
Fund	Source				
Non-App	propriated Funds				
AH2000	Federal Grants Fund (Non-Appropriated)	141.8	187.8	-	187.8
	Non-Appropriated Funds Total:	141.8	187.8	-	187.8
	Fund Source Total:	141.8	187.8	-	187.8
Trave	I In-State				
	Travel In-State	-	18.0	-	18.0
	Motor Pool Charges	15.3	-	-	-
	Expenditure Category Total:	15.3	18.0	-	18.0
Fund	Source				
Non-App	propriated Funds				
AH2298	Arizona Protected Native Plant Fund (Non-Appropriated)	15.3	18.0	-	18.0
	Non-Appropriated Funds Total:	15.3	18.0	-	18.0
	Fund Source Total:	15.3	18.0	-	18.0

Agency: Arizona Department of Agr	iculture			
	FY 2024 Actuals	FY 2025 Expenditure Plan	FY 2026 Funding Issue	FY 2026 Total Request
Program: AHA-5-0 Native Plant and Cultural R	esources Prote	ection		
Sub Program: AHA-5-1 Native Plant and Cultural R	esources Prote	ection		
Other Operating Expenditures				
Other Operating Expenses	-	10.0	-	10.0
External Programming and System Development Costs	0.5	-	-	-
Charges Imposed Related to AFIS.	0.2	-	-	-
External Telecommunications Charges	1.1	-	-	-
Repair & Maintenance - Vehicles	0.4		<u>-</u>	-
Expenditure Category Total:	2.2	10.0		10.0
Fund Source Non-Appropriated Funds				
AH2298 Arizona Protected Native Plant Fund (Non-Appropriated)	2.2	10.0	<b>-</b>	10.0
Non-Appropriated Funds Total:	2.2	10.0	-	10.0
Fund Source Total:	2.2	10.0		10.0
Transfers-Out				
Transfers	-	6.5	-	6.5
Indirect Cost Transfers Out – Not Subject to Cost Allocation	25.1	-	-	-
Expenditure Category Total:	25.1	6.5	-	6.5
Fund Source				
Non-Appropriated Funds				
AH2000 Federal Grants Fund (Non-Appropriated)	25.1	6.5	-	6.5
Non-Appropriated Funds Total:	25.1	6.5	-	6.5
Fund Source Total:	25.1	6.5	-	6.5
Employee Retirement Coverage				
Retirement System	FTE	Personal Services	Fund#	
Arizona State Retirement System	0.1	0.1	AH2000-N	

	FY 2024 Actuals	FY 2025 Expenditure Plan	FY 2026 Funding Issue	FY 2026 Total Request
Program: AHA-6-0 Pesticide Compliance and \	Norker Safety			
FTE				
FTE	6.5	6.5	<u>-</u>	6.5
Expenditure Category Total:				
Fund Source Appropriated Funds				
AA1000 General Fund (Appropriated)	3.5	3.5	<u> </u>	3.5
Appropriated Funds Total: Non-Appropriated Funds	3.5	3.5	<u> </u>	3.5
AH2000 Federal Grants Fund (Non-Appropriated)	3.0	3.0		3.0
Non-Appropriated Funds Total:	3.0	3.0	<u>-</u>	3.0
Fund Source Total:	6.5	6.5		6.5
_				
Personal Services				
Personal Services	404.5	381.7	<u> </u>	381.7
Expenditure Category Total:	404.5	381.7	<u> </u>	381.7
Fund Source				
Appropriated Funds				
AA1000 General Fund (Appropriated)	241.3	183.6	-	183.6
Appropriated Funds Total:	241.3	183.6	-	183.6
Non-Appropriated Funds				
AH2000 Federal Grants Fund (Non-Appropriated)	163.2	198.1	<u> </u>	198.1
Non-Appropriated Funds Total:	163.2	198.1		198.1
Fund Source Total:	404.5	381.7	<u> </u>	381.7
Employee Related Expenditures				
Employee Related Expenses	-	159.5	-	159.5
FICA Taxes	29.5	-	-	-
Medical Insurance	89.5	-	-	-
Basic Life	0.1	-	-	-
Long-Term Disability (ASRS)	0.6	-	-	-
Dental Insurance	0.6	-	-	-
Workers' Compensation	2.9	-	-	-
Arizona State Retirement System	46.4	-	-	

		FY 2024 Actuals	FY 2025 Expenditure Plan	FY 2026 Funding Issue	FY 2026 Total Request
Progran	n: AHA-6-0 Pesticide Compliance and \	Norker Safety			
	Personnel Board Pro-Rata Charges	3.5	-	-	-
	Information Technology Pro Rata Charge	2.5	-	-	-
	Accumulated Sick Leave Fund Charge	1.6	-	-	-
	Expenditure Category Total:	177.1	159.5		159.5
Fund	Source				
Appropr	iated Funds				
AA1000	General Fund (Appropriated)	105.0	85.1	-	85.1
Non-App	Appropriated Funds Total:	105.0	85.1	-	85.1
AH2000	· Federal Grants Fund (Non-Appropriated)	72.1	74.4	-	74.4
	Non-Appropriated Funds Total:	72.1	74.4		74.4
	Fund Source Total:	177.1	159.5	-	159.5
Travel	In-State				
	Travel In-State	-	35.9	-	35.9
	Motor Pool Charges	26.0	-	-	-
	Lodging	3.2	-	-	-
	Meals with Overnight Stay	8.0			-
	Expenditure Category Total:	30.0	35.9		35.9
	Source				
	iated Funds				
AA1000	General Fund (Appropriated)	16.9	20.7	<u> </u>	20.7
Non-App	Appropriated Funds Total:	16.9	20.7		20.7
AH2000	Federal Grants Fund (Non-Appropriated)	13.0	15.2	-	15.2
	Non-Appropriated Funds Total:	13.0	15.2	-	15.2
	Fund Source Total:	30.0	35.9	-	35.9
Travel	Out-Of-State				
	Airfare and Other Common Carrier Charges	(1.4)	-	-	-
	<u> </u>				

		FY 2024 Actuals	FY 2025 Expenditure Plan	FY 2026 Funding Issue	FY 2026 Total Request
Program:	AHA-6-0 Pesticide Compliance and V	Vorker Safety			
Non-Approp	riated Funds				
AH2000 Fe	ederal Grants Fund (Non-Appropriated)	(1.4)	-	_	-
	Non-Appropriated Funds Total:	(1.4)	-	-	
	Fund Source Total:	(1.4)	-		
Other Op	erating Expenditures				
Ot	ther Operating Expenses	-	80.2	-	80.2
	sk Management Charges to State gencies	2.5	-	-	-
	ternal Service Computer Processing, osting, Maintenance and Support Costs	1.3	-	-	-
	kternal Programming and System evelopment Costs	0.8	-	-	-
Cł	narges Imposed Related to AFIS.	8.0	-	-	
Ex	xternal Telecommunications Charges	17.6	-	-	
El	ectricity	0.9	-	-	
	ertificate of Participation (COP) Building ent Charges to State Agencies	15.0	-	-	
Ur	niforms	1.6	-	-	
Of	ffice Supplies	3.8	-	-	
Co	omputer Supplies	0.9	-	-	
Ot	ther Operating Supplies	4.2	-	-	
Co	onference Registration / Attendance Fees	3.2	-	-	
Ad	dvertising	11.8	-	-	
Ex	kternal Printing	7.1	-	-	
Po	ostage & Delivery	3.6	-	-	
Во	ooks, Subscriptions & Publications	1.3	<u> </u>	<u> </u>	
	Expenditure Category Total:	76.3	80.2		80.2
Fund Sou	ırce				
Appropriate	d Funds				
AA1000 G	eneral Fund (Appropriated)	46.4	45.1	-	45.1
Non-Approp	Appropriated Funds Total:	46.4	45.1	-	45.1
AH2000 Fe	ederal Grants Fund (Non-Appropriated)	29.9	35.1	-	35.1
	Non-Appropriated Funds Total:	29.9	35.1	-	35.1
	Fund Source Total:	76.3	80.2		80.2

		FY 2024 Actuals	FY 2025 Expenditure Plan	FY 2026 Funding Issue	FY 2026 Total Request
Progran	n: AHA-6-0 Pesticide Compliance and V	Worker Safety			
Capita	al Equipment				
Cupito	Capital Equipment		0.5		0.5
	Expenditure Category Total:	<u> </u>	0.5		0.5
					0.0
	Source				
	iated Funds				
AA1000	General Fund (Appropriated)	<u> </u>	0.5	<del>-</del> -	0.5
Appropriated Funds Total:		0.5		0.5	
	Fund Source Total:		0.5		0.5
Non-C	apital Equipment				
	Non-Capital Resources	-	0.5	-	0.5
	Computer Equipment – Non- Capitalized Purchases	2.5	-	-	-
	Other Equipment - Non- Capital Purchase	2.9	-	-	-
	Expenditure Category Total:	5.4	0.5	-	0.5
Fund	Source				
Appropr	iated Funds				
AA1000	General Fund (Appropriated)	1.4	0.5	-	0.5
	Appropriated Funds Total:	1.4	0.5	-	0.5
Non-App	propriated Funds				
AH2000	Federal Grants Fund (Non-Appropriated)	4.0	<u> </u>	<u> </u>	-
	Non-Appropriated Funds Total:	4.0	<u> </u>	<u> </u>	-
	Fund Source Total:	5.4	0.5		0.5
Transf	fers-Out				
	Transfers	_	64.2	_	64.2
	Indirect Cost Transfers Out – Not Subject to Cost Allocation	18.9	-	-	-
	Expenditure Category Total:	18.9	64.2	-	64.2
Fund	Source				
	propriated Funds				
AH2000	Federal Grants Fund (Non-Appropriated)	18.9	64.2	-	64.2
	Non-Appropriated Funds Total:	18.9	64.2		64.2

Agency: Arizona Department of Agr	iculture			
	FY 2024 Actuals	FY 2025 Expenditure Plan	FY 2026 Funding Issue	FY 2026 Total Request
Program: AHA-6-0 Pesticide Compliance and	Worker Safety			
Fund Source Total:	18.9	64.2	-	64.2
Employee Retirement Coverage				
Retirement System	FTE	Personal Services	Fund#	
Arizona State Retirement System	3.5	183.6	AA1000-A	
Arizona State Retirement System	3.0	198.1	AH2000-N	
Sub Program: AHA-6-1 Pesticide Compliance and	Worker Safety			
FTE				
FTE	6.5	6.5	_	6.5
Expenditure Category Total:	-	-		
Fund Source				
Appropriated Funds				
AA1000 General Fund (Appropriated)	3.5	3.5	-	3.5
Appropriated Funds Total:  Non-Appropriated Funds	3.5	3.5		3.5
AH2000 Federal Grants Fund (Non-Appropriated)	3.0	3.0	-	3.0
Non-Appropriated Funds Total:	3.0	3.0	-	3.0
Fund Source Total:	6.5	6.5		6.5
Personal Services				
Personal Services	404.5	381.7	-	381.7
Expenditure Category Total:	404.5	381.7	-	381.7
Fund Source				
Appropriated Funds				
AA1000 General Fund (Appropriated)	241.3	183.6	<del>-</del> -	183.6
Appropriated Funds Total:  Non-Appropriated Funds	241.3	183.6	<u> </u>	183.6
AH2000 Federal Grants Fund (Non-Appropriated)	163.2	198.1	<del>-</del>	198.1
Non-Appropriated Funds Total:	163.2	198.1		198.1
Fund Source Total:	404.5	381.7		381.7

Agency	: Arizona Department of Ag	griculture			
		FY 2024 Actuals	FY 2025 Expenditure Plan	FY 2026 Funding Issue	FY 2026 Total Request
Progran	n: AHA-6-0 Pesticide Compliance and	d Worker Safety			
Sub Pro	ogram: AHA-6-1 Pesticide Compliance and	d Worker Safety			
Emplo	yee Related Expenditures				
	Employee Related Expenses	-	159.5	-	159.5
	FICA Taxes	29.5	-	-	-
	Medical Insurance	89.5	-	-	-
	Basic Life	0.1	-	-	-
	Long-Term Disability (ASRS)	0.6	-	-	-
Dental Insurance		0.6	-	-	-
	Workers' Compensation	2.9	-	-	-
	Arizona State Retirement System	46.4	-	-	-
	Personnel Board Pro-Rata Charges	3.5	-	-	-
	Information Technology Pro Rata Charge	2.5	-	-	-
	Accumulated Sick Leave Fund Charge	1.6	<u>-</u>	<u>-</u>	-
	Expenditure Category Total:	177.1	159.5		159.5
Fund	Source				
Appropri	iated Funds				
AA1000	General Fund (Appropriated)	105.0	85.1	-	85.1
Non-App	Appropriated Funds Total: propriated Funds	105.0	85.1	-	85.1
AH2000	Federal Grants Fund (Non-Appropriated)	72.1	74.4	-	74.4
	Non-Appropriated Funds Total:	72.1	74.4	-	74.4
	Fund Source Total:	177.1	159.5		159.5

Agency: Arizona	Department of Agri	culture			
		FY 2024 Actuals	FY 2025 Expenditure Plan	FY 2026 Funding Issue	FY 2026 Total Request
Program: AHA-6-0 Pesticio	de Compliance and \	Norker Safety			
Sub Program: AHA-6-1 Pesticio	de Compliance and \	Norker Safety			
Travel In-State					
Travel In-State	_	-	35.9	-	35.9
Motor Pool Charges		26.0	-	-	-
Lodging		3.2	-	-	-
Meals with Overnight Stay		0.8	-	-	-
Expenditur	re Category Total:	30.0	35.9	-	35.9
Fund Source					
Appropriated Funds					
AA1000 General Fund (Appropriated)	)	16.9	20.7	-	20.7
Appropriated Funds	ated Funds Total:	16.9	20.7	<u> </u>	20.7
AH2000 Federal Grants Fund (Non-A	ppropriated)	13.0	15.2	-	15.2
Non-Appropri	ated Funds Total:	13.0	15.2	-	15.2
Fu	und Source Total:	30.0	35.9	-	35.9
Travel Out-Of-State					
Airfare and Other Common C Charges	Carrier	(1.4)	-	-	-
Expenditur	re Category Total:	(1.4)	-	-	-
Fund Source					
Non-Appropriated Funds					
AH2000 Federal Grants Fund (Non-A	ppropriated)	(1.4)	-	-	-
Non-Appropri	ated Funds Total:	(1.4)	-	-	-
Fi	und Source Total:	(1.4)	-	-	-

		FY 2024 Actuals	FY 2025 Expenditure Plan	FY 2026 Funding Issue	FY 2026 Total Request
Program	: AHA-6-0 Pesticide Compliance and	Worker Safety			
Sub Prog	gram: AHA-6-1 Pesticide Compliance and	Worker Safety			
Other C	Operating Expenditures				
	Other Operating Expenses	-	80.2	-	80.2
	Risk Management Charges to State Agencies	2.5	-	-	
	Internal Service Computer Processing, Hosting, Maintenance and Support Costs	1.3	-	-	
	External Programming and System Development Costs	0.8	-	-	
	Charges Imposed Related to AFIS.	0.8	-	-	
	External Telecommunications Charges	17.6	-	-	
	Electricity	0.9	-	-	
	Certificate of Participation (COP) Building Rent Charges to State Agencies	15.0	-	-	
	Uniforms	1.6	-	-	
	Office Supplies	3.8	-	-	
	Computer Supplies	0.9	-	-	
	Other Operating Supplies	4.2	-	-	
	Conference Registration / Attendance Fees	3.2	-	-	
	Advertising	11.8	-	-	
	External Printing	7.1	-	-	
	Postage & Delivery	3.6	-	-	
	Books, Subscriptions & Publications	1.3			
	Expenditure Category Total:	76.3	80.2		80.2
Fund S	ource				
Appropria	ited Funds				
AA1000	General Fund (Appropriated)	46.4	45.1	-	45.
	Appropriated Funds Total:	46.4	45.1	-	45.′
Non-Appr	opriated Funds				
AH2000	Federal Grants Fund (Non-Appropriated)	29.9	35.1	-	35.1
	Non-Appropriated Funds Total:	29.9	35.1	-	35.1
	Fund Source Total:	76.3	80.2	-	80.2

Agency:	Arizona Department of Agri	Arizona Department of Agriculture				
		FY 2024 Actuals	FY 2025 Expenditure Plan	FY 2026 Funding Issue	FY 2026 Total Request	
Program:	AHA-6-0 Pesticide Compliance and \	Worker Safety				
Sub Program:	AHA-6-1 Pesticide Compliance and \	Worker Safety				
Capital Equip	ment					
Capital	Equipment	-	0.5	_	0.5	
·	Expenditure Category Total:	-	0.5	-	0.5	
Fund Source						
Appropriated Fu	nds					
AA1000 Genera	al Fund (Appropriated)	-	0.5	-	0.5	
	Appropriated Funds Total:	-	0.5	-	0.5	
	Fund Source Total:	-	0.5	-	0.5	
Non-Capital E	Equipment					
Non-Ca	apital Resources	-	0.5	_	0.5	
Compu Purcha	ıter Equipment – Non- Capitalized ıses	2.5	-	-	-	
Other I	Equipment - Non- Capital Purchase	2.9	-	-	-	
	Expenditure Category Total:	5.4	0.5	-	0.5	
Fund Source						
Appropriated Fu	nds					
AA1000 Genera	al Fund (Appropriated)	1.4	0.5	-	0.5	
Appropriated Funds Total:		1.4	0.5	-	0.5	
AH2000 Federa	al Grants Fund (Non-Appropriated)	4.0	-	-	-	
	Non-Appropriated Funds Total:	4.0	-	-	-	
	Fund Source Total:	5.4	0.5	-	0.5	

Agency:	Arizona Department of A	griculture			
		FY 2024 Actuals	FY 2025 Expenditure Plan	FY 2026 Funding Issue	FY 2026 Total Request
Program:	AHA-6-0 Pesticide Compliance an	d Worker Safety			
Sub Program:	AHA-6-1 Pesticide Compliance an	d Worker Safety			
Transfers-Out					
Transfe	ers	-	64.2	-	64.2
	Cost Transfers Out – Not Subject Allocation	18.9	-	-	-
	<b>Expenditure Category Total:</b>	18.9	64.2		64.2
Fund Source Non-Appropriate	d Funds				
AH2000 Federa	I Grants Fund (Non-Appropriated)	18.9	64.2	-	64.2
	Non-Appropriated Funds Total:	18.9	64.2	-	64.2
	Fund Source Total:	18.9	64.2	-	64.2

#### **Employee Retirement Coverage**

Retirement System	FTE	Services	Fund#
Arizona State Retirement System	3.5	3.5	AA1000-A
Arizona State Retirement System	3.0	3.0	AH2000-N

Agency	Arizona Department of Agri	culture	Agency: Arizona Department of Agriculture								
		FY 2024 Actuals	FY 2025 Expenditure Plan	FY 2026 Funding Issue	FY 2026 Total Request						
Progran	m: AHA-7-0 Administrative Services										
FTE											
	FTE	78.2	78.2	4.0	82.2						
	Expenditure Category Total:	- 10.2	-		02.2						
				<u> </u>							
	Source										
Appropr	riated Funds										
AA1000	General Fund (Appropriated)	78.2	78.2	4.0	82.2						
	Appropriated Funds Total:	78.2	78.2	4.0	82.2						
	Fund Source Total:	78.2	78.2	4.0	82.2						
Perso	onal Services										
	Personal Services	1,867.4	1,835.2	299.0	2,134.2						
	Expenditure Category Total:	1,867.4	1,835.2	299.0	2,134.2						
Fund	Source										
Appropr	riated Funds										
AA1000	General Fund (Appropriated)	1,604.7	1,269.1	299.0	1,568.1						
	Appropriated Funds Total:	1,604.7	1,269.1	299.0	1,568.1						
Non-App	propriated Funds										
AH3011	Agriculture Designated/Donations Fund (Non-Appropriated)	200.8	504.1	-	504.1						
AH9000	Indirect Cost Recovery Fund (Non- Appropriated)	61.9	62.0	-	62.0						
	Non-Appropriated Funds Total:	262.7	566.1	-	566.1						
	Fund Source Total:	1,867.4	1,835.2	299.0	2,134.2						
Emplo	oyee Related Expenditures										
	Employee Related Expenses	_	677.8	124.3	802.1						
	FICA Taxes	139.1	-	-	_						
	Medical Insurance	258.0	-	-	-						
	Basic Life	0.2	-	-	-						
	Long-Term Disability (ASRS)	2.5	-	-	-						
	Dental Insurance	2.2	-	-	-						
	Workers' Compensation	13.0	-	-	-						
	Arizona State Retirement System	201.8	_	_	-						
	Personnel Board Pro-Rata Charges	16.1									

		FY 2024 Actuals	FY 2025 Expenditure Plan	FY 2026 Funding Issue	FY 2026 Total Request
Prograr	m: AHA-7-0 Administrative Services				
	Information Technology Pro Rata Charge	11.4	-	-	-
	Accumulated Sick Leave Fund Charge	7.5	-	-	-
	Expenditure Category Total:	651.6	677.8	124.3	802.1
Fund	Source				
	iated Funds				
AA1000	General Fund (Appropriated)	552.3	456.0	124.3	580.3
	Appropriated Funds Total:	552.3	456.0	124.3	580.3
Non-App	propriated Funds	<del></del>			
AH3011	Agriculture Designated/Donations Fund (Non-Appropriated)	75.2	197.8	-	197.8
AH9000	Indirect Cost Recovery Fund (Non-Appropriated)	24.2	24.0	-	24.0
	Non-Appropriated Funds Total:	99.4	221.8		221.8
	Fund Source Total:	651.6	677.8	124.3	802.1
Profes	ssional & Outside Services				
	Professional and Outside Services	-	116.5	242.7	359.2
	Attorney General Legal Services	116.6	-	-	-
	Temporary Agency Services	326.6	-	-	-
	External Information and Communications Technology Consulting Services	54.9	-	-	-
	Other Professional & Outside Services	0.5	<u>-</u>	<u>-</u>	-
	Expenditure Category Total:	498.5	116.5	242.7	359.2
	Source				
Appropr	iated Funds				
AA1000	General Fund (Appropriated)	498.5	<u> </u>	242.7	242.7
Non-App	Appropriated Funds Total:	498.5		242.7	242.7
AH3011	Agriculture Designated/Donations Fund (Non-Appropriated)	-	116.5	-	116.5
	Non-Appropriated Funds Total:	-	116.5	-	116.5
	Fund Source Total:	498.5	116.5	242.7	359.2
Travel	I In-State				

Agency: Arizona Department of Agriculture  FY 2025 FY 2026 FY 2026 FY 2024 Expenditure Funding Total							
		FY 2024 Actuals					
Program:	AHA-7-0 Administrative Services						
	Mileage - Private Vehicle	3.2	-	-	-		
ı	Motor Pool Charges	405.5	-	-	-		
1	Lodging	1.4	-	-	-		
i	Meals with Overnight Stay	0.4	-	-	-		
(	Other Miscellaneous In- State Travel	0.0	-	-	-		
	Expenditure Category Total:	410.4	5.0	-	5.0		
Fund Sc							
Appropriat	ted Funds						
AA1000	General Fund (Appropriated)	3.4	5.0	<u> </u>	5.0		
Non-Appro	Appropriated Funds Total:	3.4	5.0		5.0		
	Agriculture Designated/Donations Fund (Non-Appropriated)	249.5	-	-	-		
	Indirect Cost Recovery Fund (Non- Appropriated)	157.6	-	-	-		
	Non-Appropriated Funds Total:	407.1	-	-	-		
	Fund Source Total:	410.4	5.0		5.0		
Travel C	Out-Of-State						
-	Travel Out of State	-	5.0	-	5.0		
	Airfare and Other Common Carrier Charges	2.6	-	-	-		
(	Car Rental Out-of-State	0.1	-	-	-		
I	Lodging Out-of-State	3.1	-	-	-		
I	Meals with Overnight Stay	0.8	-	-	-		
(	Other Miscellaneous Out-of- State Travel	0.3	<u> </u>		-		
	Expenditure Category Total:	6.8	5.0	<u> </u>	5.0		
Fund Sc							
Appropriat	ted Funds						
AA1000	General Fund (Appropriated)	4.9	5.0		5.0		
Non-Appro	Appropriated Funds Total:	4.9	5.0	<u> </u>	5.0		
	Indirect Cost Recovery Fund (Non- Appropriated)	1.8	<u>-</u>		-		
	Non-Appropriated Funds Total:	1.8	<u> </u>	<u> </u>	-		

Agency	: Arizona Department of Agri	FY 2024 Actuals	FY 2025 Expenditure	FY 2026 Funding	FY 2026 Total
		Actuals	Plan	Issue	Request
Progran	n: AHA-7-0 Administrative Services				
	Fund Source Total:	6.8	5.0	-	5.0
Other	Operating Expenditures				
	Other Operating Expenses	-	533.6	4,542.3	5,075.9
	Risk Management Charges to State Agencies	8.4	-	-	
	Internal Service Computer Processing, Hosting, Maintenance and Support Costs	188.2	-	-	
	External Programming and System Development Costs	25.9	-	-	
	Charges Imposed Related to AFIS.	6.4	-	-	
	External Telecommunications Charges	46.3	-	-	
	Certificate of Participation (COP) Building Rent Charges to State Agencies	197.6	-	-	
	Repair & Maintenance - Buildings	3.6	-	-	
	Repair & Maintenance - Vehicles	1.6	-	-	
	Repair & Maintenance - Computer Equipment	0.2	-	-	
	Repair & Maintenance - Other Equipment	0.9	-	-	
	Software Support, Maintenance Short-term Licensing	74.4	-	-	
	Office Supplies	6.3	-	-	
	Computer Supplies	110.7	-	-	
	Other Operating Supplies	0.0	-	-	
	Conference Registration / Attendance Fees	3.1	-	-	
	External Printing	0.4	-	-	
	Postage & Delivery	0.5	-	-	
	Document Shredding and Destruction Services	0.1	-	-	
	Awards	0.3	-	-	
	Dues	16.5	-	-	
	Books, Subscriptions & Publications	4.9	-	-	
	Other Miscellaneous Operating	0.3	<u>-</u> _		
	Expenditure Category Total:	696.6	533.6	4,542.3	5,075.
	Source				
Appropri	iated Funds				
A1000	General Fund (Appropriated)	671.2	172.0	4,542.3	4,714

Date Printed: 9/3/2024 9:52:44 AM

Agency	Arizona Department of Agri	- Cantaro			
		FY 2024 Actuals	FY 2025 Expenditure Plan	FY 2026 Funding Issue	FY 2026 Tota Reques
Progran	m: AHA-7-0 Administrative Services				
Non-App	Appropriated Funds Total:	671.2	172.0	4,542.3	4,714.3
AH3011	Agriculture Designated/Donations Fund (Non-Appropriated)	6.7	341.6	-	341.6
AH9000	Indirect Cost Recovery Fund (Non- Appropriated)	18.7	20.0	-	20.0
	Non-Appropriated Funds Total:	25.4	361.6	-	361.6
	Fund Source Total:	696.6	533.6	4,542.3	5,075.9
Capita	al Equipment				
	Other Equipment - Capital Purchase	6.2	-	-	
	Expenditure Category Total:	6.2	-	-	
Fund	Source				
Appropr	iated Funds				
AA1000	General Fund (Appropriated)	6.2			
	Appropriated Funds Total:	6.2	-	-	
	Fund Source Total:	6.2	<u> </u>		
Non-C	Capital Equipment				
	Non-Capital Resources	-	85.0	_	85.0
	Furniture - Non-Capital Purchase	5.9	-	-	
	Computer Equipment – Non- Capitalized Purchases	12.0	-	-	
	Expenditure Category Total:	17.8	85.0	-	85.0
Fund	Source				
Appropr	riated Funds				
AA1000	General Fund (Appropriated)	17.8	15.0		15.0
Non-App	Appropriated Funds Total:	17.8	15.0	-	15.0
AH3011	Agriculture Designated/Donations Fund (Non-Appropriated)	-	70.0	-	70.0
	Non-Appropriated Funds Total:	-	70.0	-	70.0
	Fund Source Total:	17.8	85.0		85.0

**Transfers-Out** 

Agency: Arizona Department of Agr	iculture			
	FY 2024 Actuals	FY 2025 Expenditure Plan	FY 2026 Funding Issue	FY 2026 Total Request
Program: AHA-7-0 Administrative Services				
Transfers Out – Not Subject to Cost Allocation	8.8	-	-	
Expenditure Category Total:	8.8	-		
Fund Source				
Appropriated Funds				
AA1000 General Fund (Appropriated)	0.3	-	-	
Appropriated Funds Total:  Non-Appropriated Funds	0.3	-		
AH3011 Agriculture Designated/Donations Fund (Non-Appropriated)	8.5	-	-	
Non-Appropriated Funds Total:	8.5	-		
Fund Source Total:	8.8	-		
Employee Retirement Coverage				
Retirement System	FTE	Personal Services	Fund#	
Arizona State Retirement System	78.2	1,269.1	AA1000-A	
Arizona State Retirement System	-	504.1	AH3011-N	
Arizona State Retirement System	-	62.0	AH9000-N	
Sub Program: AHA-7-1 Administrative Services				
FTE Administrative Services				
	78.2	78.2	4.0	82.2
FTE	78.2 -	78.2	4.0	82.2
FTE  Expenditure Category Total:  Fund Source	<del></del>			82.2
FTE  Expenditure Category Total:  Fund Source  Appropriated Funds	<u> </u>	-		
FTE  FTE  Expenditure Category Total:  Fund Source  Appropriated Funds  AA1000 General Fund (Appropriated)	78.2	78.2	4.0	82.2
FTE  Expenditure Category Total:  Fund Source  Appropriated Funds	<u> </u>	-		

Agency	Arizona Department of Agri	culture			
		FY 2024 Actuals	FY 2025 Expenditure Plan	FY 2026 Funding Issue	FY 2026 Total Request
Progran	m: AHA-7-0 Administrative Services				
Sub Pro	ogram: AHA-7-1 Administrative Services				
Perso	nal Services				
	Personal Services	1,867.4	1,835.2	299.0	2,134.2
	Expenditure Category Total:	1,867.4	1,835.2	299.0	2,134.2
	Source riated Funds				
AA1000	General Fund (Appropriated)	1,604.7	1,269.1	299.0	1,568.1
Non-App	Appropriated Funds Total:	1,604.7	1,269.1	299.0	1,568.1
AH3011	Agriculture Designated/Donations Fund (Non-Appropriated)	200.8	504.1	-	504.1
AH9000	Indirect Cost Recovery Fund (Non-Appropriated)	61.9	62.0	-	62.0
	Non-Appropriated Funds Total:	262.7	566.1	-	566.1
	Fund Source Total:	1,867.4	1,835.2	299.0	2,134.2

Agency	:	Arizona Department of Agric	culture			
			FY 2024 Actuals	FY 2025 Expenditure Plan	FY 2026 Funding Issue	FY 2026 Total Request
Progran	n: AHA-7-0	Administrative Services				
Sub Pro	ogram: AHA-7-1	Administrative Services				
Emplo	yee Related Exp	enditures				
	Employee Related	Expenses	-	677.8	124.3	802.1
	FICA Taxes		139.1	-	-	-
	Medical Insurance		258.0	-	-	-
	Basic Life		0.2	-	-	-
	Long-Term Disabil	lity (ASRS)	2.5	-	-	-
	Dental Insurance		2.2	-	-	-
	Workers' Compens	sation	13.0	-	-	-
	Arizona State Reti	rement System	201.8	-	-	-
	Personnel Board F	Pro-Rata Charges	16.1	-	-	-
	Information Techn	ology Pro Rata Charge	11.4	-	-	-
	Accumulated Sick	Leave Fund Charge	7.5	-	-	-
	E	xpenditure Category Total:	651.6	677.8	124.3	802.1
Fund	Source					
Appropr	iated Funds					
AA1000	General Fund (App	propriated)	552.3	456.0	124.3	580.3
Non-Ann	propriated Funds	Appropriated Funds Total:	552.3	456.0	124.3	580.3
	•	ated/Donations Fund l)	75.2	197.8	-	197.8
AH9000	Indirect Cost Reco Appropriated)		24.2	24.0	-	24.0
	Non-	-Appropriated Funds Total:	99.4	221.8	-	221.8
		Fund Source Total:	651.6	677.8	124.3	802.1

FY 2024 Expenditure Funding					
	•		Expenditure	Funding	FY 2026 Total Request
Program: AHA-7-0 Administrative	Services				
Sub Program: AHA-7-1 Administrative	Services				
Professional & Outside Services					
Professional and Outside Services		-	116.5	242.7	359.2
Attorney General Legal Services		116.6	-	-	-
Temporary Agency Services		326.6	-	-	-
External Information and Communica Technology Consulting Services	ations	54.9	-	-	-
Other Professional & Outside Service	es	0.5	-	-	-
Expenditure Categ	ory Total:	498.5	116.5	242.7	359.2
Fund Source					
Appropriated Funds  AA1000 General Fund (Appropriated)		498.5	_	242.7	242.7
Appropriated Ful	nds Total:	498.5		242.7	242.7
Non-Appropriated Funds					
AH3011 Agriculture Designated/Donations Fu (Non-Appropriated)	nd	-	116.5	-	116.5
Non-Appropriated Fu	nds Total:	-	116.5	-	116.5
Fund Sou	rce Total:	498.5	116.5	242.7	359.2

Agency	Arizona Department of Ag	priculture			
		FY 2024 Actuals	FY 2025 Expenditure Plan	FY 2026 Funding Issue	FY 2026 Total Request
Progra	m: AHA-7-0 Administrative Services				
Sub Pro	ogram: AHA-7-1 Administrative Services				
Trave	I In-State				
	Travel In-State	-	5.0	-	5.0
	Mileage - Private Vehicle	3.2	-	-	-
	Motor Pool Charges	405.5	-	-	-
	Lodging	1.4	-	-	-
	Meals with Overnight Stay	0.4	-	-	-
	Other Miscellaneous In- State Travel	0.0	-	-	-
	Expenditure Category Total:	410.4	5.0	-	5.0
	Source				
AA1000	riated Funds  General Fund (Appropriated)	3.4	5.0	_	5.0
7011000	Appropriated Funds Total:	3.4	5.0		5.0
Non-Ap	propriated Funds				0.0
AH3011	Agriculture Designated/Donations Fund (Non-Appropriated)	249.5	-	-	-
AH9000	Indirect Cost Recovery Fund (Non- Appropriated)	157.6	<u>-</u>	-	-
	Non-Appropriated Funds Total:	407.1	-	-	-
	Fund Source Total:	410.4	5.0	-	5.0

Agency	Arizona Department of Agri	culture			
		FY 2024 Actuals	FY 2025 Expenditure Plan	FY 2026 Funding Issue	FY 2026 Total Request
Progran	m: AHA-7-0 Administrative Services				
Sub Pro	ogram: AHA-7-1 Administrative Services				
Trave	l Out-Of-State				
	Travel Out of State	-	5.0	_	5.0
	Airfare and Other Common Carrier Charges	2.6	-	-	-
	Car Rental Out-of-State	0.1	-	-	-
	Lodging Out-of-State	3.1	-	-	-
	Meals with Overnight Stay	0.8	-	-	-
	Other Miscellaneous Out-of- State Travel	0.3	-	<u>-</u>	-
	Expenditure Category Total:	6.8	5.0	-	5.0
	Source				
	riated Funds				
AA1000	General Fund (Appropriated)	4.9	5.0		5.0
lon-App	Appropriated Funds Total:	4.9	5.0	<u> </u>	5.0
\H9000	Indirect Cost Recovery Fund (Non- Appropriated)	1.8	-	-	
	Non-Appropriated Funds Total:	1.8	-	-	
	Fund Source Total:	6.8	5.0	-	5.0
Other	Operating Expenditures				
	Other Operating Expenses	-	533.6	4,542.3	5,075.9
	Risk Management Charges to State Agencies	8.4	-	-	-
	Internal Service Computer Processing, Hosting, Maintenance and Support Costs	188.2	-	-	
	External Programming and System Development Costs	25.9	-	-	
	Charges Imposed Related to AFIS.	6.4	-	-	
	External Telecommunications Charges	46.3	-	-	
	Certificate of Participation (COP) Building Rent Charges to State Agencies	197.6	-	-	
	Repair & Maintenance - Buildings	3.6	-	-	
	Repair & Maintenance - Vehicles	1.6	-	-	
	Repair & Maintenance - Computer Equipment	0.2	-	-	

Agency	: Arizona Department of Agri	culture			
		FY 2024 Actuals	FY 2025 Expenditure Plan	FY 2026 Funding Issue	FY 2026 Total Request
Progran	n: AHA-7-0 Administrative Services				
Sub Pro	ogram: AHA-7-1 Administrative Services				
	Repair & Maintenance - Other Equipment	0.9	-	-	-
	Software Support, Maintenance Short-term Licensing	74.4	-	-	-
	Office Supplies	6.3	-	-	-
	Computer Supplies	110.7	-	-	-
	Other Operating Supplies	0.0	-	-	-
	Conference Registration / Attendance Fees	3.1	-	-	-
	External Printing	0.4	-	-	-
	Postage & Delivery	0.5	-	-	-
	Document Shredding and Destruction Services	0.1	-	-	-
	Awards	0.3	-	-	-
	Dues	16.5	-	-	-
	Books, Subscriptions & Publications	4.9	-	-	-
	Other Miscellaneous Operating	0.3	-	-	-
	Expenditure Category Total:	696.6	533.6	4,542.3	5,075.9
Fund	Source				
Appropr	iated Funds				
AA1000	General Fund (Appropriated)	671.2	172.0	4,542.3	4,714.3
	Appropriated Funds Total:	671.2	172.0	4,542.3	4,714.3
Non-App	propriated Funds			<del></del>	
AH3011	Agriculture Designated/Donations Fund (Non-Appropriated)	6.7	341.6	-	341.6
AH9000	Indirect Cost Recovery Fund (Non- Appropriated)	18.7	20.0	-	20.0
	Non-Appropriated Funds Total:	25.4	361.6	-	361.6
	Fund Source Total:	696.6	533.6	4,542.3	5,075.9

Agency	Arizona Department of Agri	culture			
		FY 2024 Actuals	FY 2025 Expenditure Plan	FY 2026 Funding Issue	FY 2026 Total Request
Progran	m: AHA-7-0 Administrative Services				
Sub Pro	ogram: AHA-7-1 Administrative Services				
Capita	al Equipment				
	Other Equipment - Capital Purchase	6.2	-	-	-
	Expenditure Category Total:	6.2	-	-	-
Fund	Source				
Appropr	riated Funds				
AA1000	General Fund (Appropriated)	6.2	-	-	-
	Appropriated Funds Total:	6.2	-	-	-
	Fund Source Total:	6.2	-	-	-
Non-C	Capital Equipment				
	Non-Capital Resources	-	85.0	-	85.0
	Furniture - Non-Capital Purchase	5.9	-	-	-
	Computer Equipment – Non- Capitalized Purchases	12.0	-	-	-
	Expenditure Category Total:	17.8	85.0	-	85.0
Fund	Source				
Appropr	riated Funds				
AA1000	General Fund (Appropriated)	17.8	15.0	-	15.0
Non-App	Appropriated Funds Total:	17.8	15.0	-	15.0
AH3011	Agriculture Designated/Donations Fund (Non-Appropriated)	-	70.0	-	70.0
	Non-Appropriated Funds Total:		70.0	-	70.0
	Fund Source Total:	17.8	85.0	-	85.0

Agency	r.	Arizona Department of Agr	iculture			
			FY 2024 Actuals	FY 2025 Expenditure Plan	FY 2026 Funding Issue	FY 2026 Total Request
Prograr	m: AHA-7-0	Administrative Services				
Sub Pro	ogram: AHA-7-1	Administrative Services				
Trans	fers-Out					
	Transfers Out – No Allocation	ot Subject to Cost	8.8	-	-	-
	E	xpenditure Category Total:	8.8	-	-	-
Fund	Source					
Appropr	riated Funds					
AA1000	General Fund (App	propriated)	0.3	-	-	-
Non-App	propriated Funds	Appropriated Funds Total:	0.3	-	-	-
AH3011	Agriculture Design (Non-Appropriated	ated/Donations Fund l)	8.5	-	-	-
	Non-	-Appropriated Funds Total:	8.5	-	-	-
		Fund Source Total:	8.8	-	-	-

#### **Employee Retirement Coverage**

		Personal	
Retirement System	FTE	Services	Fund#
Arizona State Retirement System	78.2	78.2	AA1000-A
Arizona State Retirement System	-	-	AH3011-N
Arizona State Retirement System	-	-	AH9000-N

	: Arizona Department of Agri	FY 2024 Actuals	FY 2025 Expenditure Plan	FY 2026 Funding Issue	FY 2026 Total Request
					Request
Program	n: AHA-8-0 State Agricultural Laborato	ry			
FTE					
	FTE	13.0	13.0	1.0	14.0
	Expenditure Category Total:	-		-	-
Fund S	Source				
	ated Funds				
AA1000	General Fund (Appropriated)	9.5	9.5	1.0	10.5
	Appropriated Funds Total:	9.5	9.5	1.0	10.5
Non-App	ropriated Funds				
AH2012	Commercial Feed Fund (Non- Appropriated)	0.5	0.5	-	0.5
AH2051	Pesticide Fund (Non-Appropriated)	0.2	0.2	-	0.2
AH2081	Fertilizer Materials Fund (Non- Appropriated)	1.7	1.7	-	1.7
AH3011	Agriculture Designated/Donations Fund (Non-Appropriated)	1.1	1.1	-	1.1
	Non-Appropriated Funds Total:	3.5	3.5	-	3.5
	Fund Source Total:	13.0	13.0	1.0	14.0
Persor	nal Services				
	Personal Services	944.2	939.7	74.0	1,013.7
	Expenditure Category Total:	944.2	939.7	74.0	1,013.7
Fund S	Source				
	ated Funds				
AA1000	General Fund (Appropriated)	739.7	700.0	74.0	774.0
Non-App	Appropriated Funds Total:	739.7	700.0	74.0	774.0
AH2012	Commercial Feed Fund (Non-Appropriated)	19.1	35.2	-	35.2
AH2051	Pesticide Fund (Non-Appropriated)	19.1	19.5	-	19.5
AH2081	Fertilizer Materials Fund (Non- Appropriated)	102.2	119.0	-	119.0
AH3011	Agriculture Designated/Donations Fund (Non-Appropriated)	64.0	66.0	-	66.0
	Non-Appropriated Funds Total:	204.5	239.7	-	239.7
	Fund Source Total:	944.2	939.7	74.0	1,013.7

Agency	r: Arizona Department of Agric	culture	EV 2025	EV 2020	EV 2022
		FY 2024 Actuals	FY 2025 Expenditure Plan	FY 2026 Funding Issue	FY 2026 Total Request
Prograr	m: AHA-8-0 State Agricultural Laborator	у			
Emplo	byee Related Expenditures				
	Employee Related Expenses	-	392.9	30.9	423.8
	FICA Taxes	69.1	-	-	-
	Medical Insurance	155.5	-	-	-
	Basic Life	0.1	-	-	-
	Long-Term Disability (ASRS)	1.4	-	-	-
	Dental Insurance	1.2	-	-	-
	Workers' Compensation	6.7	-	-	-
	Arizona State Retirement System	112.0	-	-	-
	Alternate Retirement Contributions – Reemployed Retirees	2.1	-	-	-
	Personnel Board Pro-Rata Charges	8.1	-	-	-
	Information Technology Pro Rata Charge	5.8	-	-	-
	Accumulated Sick Leave Fund Charge	3.7	-	-	-
	Expenditure Category Total:	365.6	392.9	30.9	423.8
Fund	Source				
Appropr	riated Funds				
AA1000	General Fund (Appropriated)	272.2	294.4	30.9	325.3
Non-App	Appropriated Funds Total:	272.2	294.4	30.9	325.3
AH2012	Commercial Feed Fund (Non- Appropriated)	6.4	16.0	-	16.0
AH2051	Pesticide Fund (Non-Appropriated)	6.4	7.0	-	7.0
AH2081	Fertilizer Materials Fund (Non- Appropriated)	46.7	59.5	-	59.5
AH3011	Agriculture Designated/Donations Fund (Non-Appropriated)	33.9	16.0	-	16.0
	Non-Appropriated Funds Total:	93.4	98.5	-	98.5
	Fund Source Total:	365.6	392.9	30.9	423.8
Profes	ssional & Outside Services				
	Professional and Outside Services	-	4.0	-	4.0
	Education & Training	0.2	-	-	-
	Other Professional & Outside Services	45.7	-	-	-
	Expenditure Category Total:	45.9	4.0	-	4.0

Agency	Arizona Department of Agric	culture			
		FY 2024 Actuals	FY 2025 Expenditure Plan	FY 2026 Funding Issue	FY 2026 Tota Request
Progran	m: AHA-8-0 State Agricultural Laborator	ry			
Fund	Source				
Appropr	riated Funds				
AA1000	General Fund (Appropriated)	45.9	4.0	_	4.0
	Appropriated Funds Total:	45.9	4.0		4.0
	Fund Source Total:	45.9	4.0	-	4.0
Trave	I In-State				
	Travel In-State	_	7.0	-	7.0
	Mileage - Private Vehicle	0.8	-	-	
	Motor Pool Charges	6.3	-	-	
	Lodging	0.7	-	-	
	Meals with Overnight Stay	0.5	-	-	
	Expenditure Category Total:	8.3	7.0	-	7.0
Fund	Source				
Appropr	riated Funds				
AA1000	General Fund (Appropriated)	7.6	7.0	<u>-</u>	7.0
Non-App	Appropriated Funds Total: propriated Funds	7.6	7.0	<del>-</del> -	7.0
AH3011	Agriculture Designated/Donations Fund (Non-Appropriated)	0.7	-	-	
	Non-Appropriated Funds Total:	0.7	<u> </u>	<u>-</u>	
	Fund Source Total:	8.3	7.0	<u> </u>	7.0
Travel	I Out-Of-State				
	Travel Out of State	-	2.5	-	2.5
	Airfare and Other Common Carrier Charges	3.2	-	-	
	Car Rental Out-of-State	1.1	-	-	
	Lodging Out-of-State	4.0	-	-	
	Meals with Overnight Stay	2.0	-	-	
	Other Miscellaneous Out-of- State Travel	0.8			
	Expenditure Category Total:	11.1	2.5	-	2.

#### **Fund Source**

Appropriated Funds

Agency:		Arizona Department of Agri	culture			
			FY 2024 Actuals	FY 2025 Expenditure Plan	FY 2026 Funding Issue	FY 2026 Total Request
Program:	AHA-8-0	State Agricultural Laborator	'n			
AA1000 Genera	l Fund (App	propriated)	0.6	-	-	-
		Appropriated Funds Total:	0.6	-	-	-
Non-Appropriate	d Funds					
	ure Design opropriated	ated/Donations Fund )	10.5	2.5	-	2.5
	Non-	-Appropriated Funds Total:	10.5	2.5	-	2.5
		Fund Source Total:	11.1	2.5		2.5
Other Operation	ng Expen	ditures				
Other C	perating E	xpenses	-	917.8	22.1	939.9
Risk Ma Agencie		Charges to State	4.8	-	-	-
	l Programn oment Cost	ning and System ss	6.7	-	-	-
Charge	s Imposed	Related to AFIS.	1.4	-	-	-
Externa	l Telecomn	nunications Charges	45.7	-	-	-
Rental	of Land & E	Buildings	460.1	-	-	-
Repair	& Maintena	nce - Buildings	8.7	-	-	-
Repair	& Maintena	nce - Other Equipment	41.1	-	-	-
Repair	& Maintena	ince - Other	2.0	-	-	-
Softwar Licensir		Maintenance Short-term	1.3	-	-	-
Uniform	ıs		0.2	-	-	-
Office S	Supplies		4.3	-	-	-
Compu	ter Supplies	S	5.7	-	-	-
Housek	eeping Sup	pplies	3.5	-	-	-
Medical	and Denta	l Supplies	158.1	-	-	-
		nce Supplies - Neither elated to Buildings	0.7	-	-	-
Repair to Build		nce Supplies - Related	0.1	-	-	-
Other C	perating S	upplies	1.4	-	-	-
Confere	ence Regist	tration / Attendance Fees	1.5	-	-	-
Other E	ducation &	Training Costs	0.7	-	-	-
Externa	l Printing		1.5	-	-	-
Postage	e & Deliver	y	5.6	-	-	-
Dues			0.1	-	-	-

		FY 2024 Actuals	FY 2025 Expenditure Plan	FY 2026 Funding Issue	FY 2026 Total Request
Prograr	m: AHA-8-0 State Agricultural Laborato	ry			
	Books, Subscriptions & Publications	7.0	-	-	-
	Other Miscellaneous Operating	0.1	-	-	-
	Expenditure Category Total:	762.2	917.8	22.1	939.9
Fund	Source				
Appropr	riated Funds				
AA1000	General Fund (Appropriated)	702.6	741.5	22.1	763.6
	Appropriated Funds Total:	702.6	741.5	22.1	763.6
Non-App	propriated Funds				
AH2012	Commercial Feed Fund (Non- Appropriated)	12.4	88.8	-	88.8
AH2051	Pesticide Fund (Non-Appropriated)	12.4	28.5	-	28.5
AH2081	Fertilizer Materials Fund (Non- Appropriated)	12.8	56.5	-	56.5
AH3011	Agriculture Designated/Donations Fund (Non-Appropriated)	22.0	2.5	-	2.5
	Non-Appropriated Funds Total:	59.7	176.3	-	176.3
	Fund Source Total:	762.2	917.8	22.1	939.9
Capita	al Equipment				
	Capital Equipment	-	1,075.0	-	1,075.0
	Other Equipment - Capital Purchase	90.1	-	-	-
	Expenditure Category Total:	90.1	1,075.0		1,075.0
Fund	Source				
	riated Funds				
AA1000	General Fund (Appropriated)	67.7	-	-	-
Non-Apr	Appropriated Funds Total:	67.7	-	-	
AH2012	Commercial Feed Fund (Non- Appropriated)	-	400.0	-	400.0
AH2051	Pesticide Fund (Non-Appropriated)	22.4	475.0	-	475.0
AH2081	Fertilizer Materials Fund (Non- Appropriated)	-	200.0	-	200.0
	Non-Appropriated Funds Total:	22.4	1,075.0	-	1,075.0
	Fund Source Total:	90.1	1,075.0	-	1,075.0

Agency	: Arizona Department of	Agriculture			
		FY 2024 Actuals	FY 2025 Expenditure Plan	FY 2026 Funding Issue	FY 2026 Total Request
Progran	n: AHA-8-0 State Agricultural Labo	ratory			
	Computer Equipment – Non- Capitalized Purchases	2.2	-	-	-
	Other Equipment - Non- Capital Purchase	2.9	-	-	-
	<b>Expenditure Category Total:</b>	5.1		-	-
	Source				
Appropri	iated Funds				
AA1000	General Fund (Appropriated)	0.9	-	-	-
Non-App	Appropriated Funds Total: propriated Funds	0.9	-		-
AH3011	Agriculture Designated/Donations Fund (Non-Appropriated)	4.1	-	-	-
	Non-Appropriated Funds Total:	4.1	-	-	-
	Fund Source Total:	5.1	_		-

#### **Employee Retirement Coverage**

Retirement System	FTE	Personal Services	Fund#
Arizona State Retirement System	9.5	700.0	AA1000-A
Arizona State Retirement System	0.5	35.2	AH2012-N
Arizona State Retirement System	0.2	19.5	AH2051-N
Arizona State Retirement System	1.7	119.0	AH2081-N
Arizona State Retirement System	1.1	66.0	AH3011-N
Sub Program: AHA-8-1 State Agricultural Laboratory			

Agency	Arizona Department of Agri	culture			
		FY 2024 Actuals	FY 2025 Expenditure Plan	FY 2026 Funding Issue	FY 2026 Total Request
Progran	m: AHA-8-0 State Agricultural Laborator	ry			
Sub Pro	ogram: AHA-8-1 State Agricultural Laborator	ry			
FTE					
•	FTE	13.0	13.0	1.0	14.0
	Expenditure Category Total:		-	-	-
Fund	Source				
Appropr	riated Funds				
AA1000	General Fund (Appropriated)	9.5	9.5	1.0	10.5
	Appropriated Funds Total:	9.5	9.5	1.0	10.5
Non-App	propriated Funds				
AH2012	Commercial Feed Fund (Non- Appropriated)	0.5	0.5	-	0.5
AH2051	Pesticide Fund (Non-Appropriated)	0.2	0.2	-	0.2
AH2081	Fertilizer Materials Fund (Non- Appropriated)	1.7	1.7	-	1.7
AH3011	Agriculture Designated/Donations Fund (Non-Appropriated)	1.1	1.1	-	1.1
	Non-Appropriated Funds Total:	3.5	3.5	-	3.5
	Fund Source Total:	13.0	13.0	1.0	14.0

Agency	Arizona Department of Agri	culture			
		FY 2024 Actuals	FY 2025 Expenditure Plan	FY 2026 Funding Issue	FY 2026 Total Request
Progran	m: AHA-8-0 State Agricultural Laborato	ry			
Sub Pro	ogram: AHA-8-1 State Agricultural Laborato	ry			
Perso	nal Services				
	Personal Services	944.2	939.7	74.0	1,013.7
	Expenditure Category Total:	944.2	939.7	74.0	1,013.7
	Source riated Funds				
AA1000	General Fund (Appropriated)	739.7	700.0	74.0	774.0
Non-App	Appropriated Funds Total:	739.7	700.0	74.0	774.0
AH2012	Commercial Feed Fund (Non- Appropriated)	19.1	35.2	-	35.2
AH2051	Pesticide Fund (Non-Appropriated)	19.1	19.5	-	19.5
AH2081	Fertilizer Materials Fund (Non- Appropriated)	102.2	119.0	-	119.0
AH3011	Agriculture Designated/Donations Fund (Non-Appropriated)	64.0	66.0	-	66.0
	Non-Appropriated Funds Total:	204.5	239.7	-	239.7
	Fund Source Total:	944.2	939.7	74.0	1,013.7

Agency	Arizona Department of Agric	culture			
		FY 2024 Actuals	FY 2025 Expenditure Plan	FY 2026 Funding Issue	FY 2026 Total Request
Prograi	m: AHA-8-0 State Agricultural Laborator	У			
Sub Pro	ogram: AHA-8-1 State Agricultural Laborator	у			
Emplo	oyee Related Expenditures				
	Employee Related Expenses	-	392.9	30.9	423.8
	FICA Taxes	69.1	-	_	-
	Medical Insurance	155.5	-	-	-
	Basic Life	0.1	-	-	-
	Long-Term Disability (ASRS)	1.4	-	-	-
	Dental Insurance	1.2	-	-	-
	Workers' Compensation	6.7	-	-	-
	Arizona State Retirement System	112.0	-	-	-
	Alternate Retirement Contributions – Reemployed Retirees	2.1	-	-	-
	Personnel Board Pro-Rata Charges	8.1	-	-	-
	Information Technology Pro Rata Charge	5.8	-	-	-
	Accumulated Sick Leave Fund Charge	3.7	-	-	-
	Expenditure Category Total:	365.6	392.9	30.9	423.8
	Source				
	riated Funds				
AA1000	General Fund (Appropriated)	272.2	294.4	30.9	325.3
Non-Ap <sub>l</sub>	Appropriated Funds Total:	272.2	294.4	30.9	325.3
AH2012	Commercial Feed Fund (Non- Appropriated)	6.4	16.0	-	16.0
AH2051	Pesticide Fund (Non-Appropriated)	6.4	7.0	-	7.0
AH2081	Fertilizer Materials Fund (Non- Appropriated)	46.7	59.5	-	59.5
AH3011	Agriculture Designated/Donations Fund (Non-Appropriated)	33.9	16.0		16.0
	Non-Appropriated Funds Total:	93.4	98.5		98.5
	Fund Source Total:	365.6	392.9	30.9	423.8

Agency	r: Arizona Department of Ag	griculture			
		FY 2024 Actuals	FY 2025 Expenditure Plan	FY 2026 Funding Issue	FY 2026 Total Request
Prograr	m: AHA-8-0 State Agricultural Labora	tory			
Sub Pro	ogram: AHA-8-1 State Agricultural Labora	tory			
Profes	ssional & Outside Services				
	Professional and Outside Services	-	4.0	-	4.0
	Education & Training	0.2	-	_	-
	Other Professional & Outside Services	45.7	-	-	-
	Expenditure Category Total:	45.9	4.0	-	4.0
Fund	Source		· ·		
Appropr	iated Funds				
AA1000	General Fund (Appropriated)	45.9	4.0	_	4.0
	Appropriated Funds Total:	45.9	4.0		4.0
	Fund Source Total:	45.9	4.0	-	4.0
Travel	I In-State				
	Travel In-State	_	7.0	-	7.0
	Mileage - Private Vehicle	0.8	-	_	-
	Motor Pool Charges	6.3	-	-	-
	Lodging	0.7	-	-	-
	Meals with Overnight Stay	0.5	-	-	-
	Expenditure Category Total:	8.3	7.0	-	7.0
Fund	Source				
Appropr	riated Funds				
AA1000	General Fund (Appropriated)	7.6	7.0	-	7.0
Non-App	Appropriated Funds Total:	7.6	7.0	-	7.0
AH3011	Agriculture Designated/Donations Fund (Non-Appropriated)	0.7	-	-	-
	Non-Appropriated Funds Total:	0.7	-	-	-
	Fund Source Total:	8.3	7.0	-	7.0

		FY 2024 Actuals	FY 2025 Expenditure Plan	FY 2026 Funding Issue	FY 2026 Tota Reques
Program:	AHA-8-0 State Agricultural Laborator	у			
Sub Progra	ım: AHA-8-1 State Agricultural Laborator	у			
Travel Ou	t-Of-State				
Tra	avel Out of State	_	2.5	_	2.5
	rfare and Other Common Carrier narges	3.2	-	-	
	ar Rental Out-of-State	1.1	-	-	
Lo	dging Out-of-State	4.0	-	-	
Me	eals with Overnight Stay	2.0	-	-	
Ot	her Miscellaneous Out-of- State Travel	0.8	-	-	
	Expenditure Category Total:	11.1	2.5	-	2.
Fund Sou					
AA1000 Ge	eneral Fund (Appropriated)	0.6	-	-	
Non-Approp	Appropriated Funds Total:	0.6	-	-	
	griculture Designated/Donations Fund on-Appropriated)	10.5	2.5	-	2.5
·	Non-Appropriated Funds Total:	10.5	2.5		2.5
	Fund Source Total:	11.1	2.5		2.
Other Ope	erating Expenditures				
Ot	her Operating Expenses	<u>-</u>	917.8	22.1	939.9
	sk Management Charges to State gencies	4.8	-	-	
	ternal Programming and System evelopment Costs	6.7	-	-	
Ch	narges Imposed Related to AFIS.	1.4	-	-	
Ex	ternal Telecommunications Charges	45.7	-	-	
Re	ental of Land & Buildings	460.1	-	-	
Re	epair & Maintenance - Buildings	8.7	-	-	
Re	epair & Maintenance - Other Equipment	41.1	-	-	
Re	epair & Maintenance - Other	2.0	-	-	
	oftware Support, Maintenance Short-term censing	1.3	-	-	
Hr	niforms	0.2	_	_	

			FY 2024 Actuals	FY 2025 Expenditure Plan	FY 2026 Funding Issue	FY 2026 Total Request
Program:	AHA-8-0	State Agricultural Laborator	у			
Sub Prog	ram: AHA-8-1	State Agricultural Laborator	у			
	Office Supplies		4.3	-	-	-
	Computer Supplies	3	5.7	-	-	-
	Housekeeping Sup	plies	3.5	-	-	-
	Medical and Denta	l Supplies	158.1	-	-	-
	Repair & Maintena Automotive Nor Re	nce Supplies - Neither lated to Buildings	0.7	-	-	-
	Repair & Maintena to Buildings	nce Supplies - Related	0.1	-	-	-
	Other Operating Su	upplies	1.4	-	-	-
	Conference Regist	ration / Attendance Fees	1.5	-	-	-
	Other Education &	Training Costs	0.7	-	-	-
	External Printing		1.5	-	-	-
	Postage & Delivery	1	5.6	-	-	-
	Dues		0.1	-	-	-
	Books, Subscriptio	ns & Publications	7.0	-	-	-
	Other Miscellaneou	us Operating	0.1		<u>-</u>	-
	E	xpenditure Category Total:	762.2	917.8	22.1	939.9
Fund So	ource					
Appropria	ted Funds					
AA1000	General Fund (App	propriated)	702.6	741.5	22.1	763.6
		Appropriated Funds Total:	702.6	741.5	22.1	763.6
Non-Appro	opriated Funds				_	
	Commercial Feed l Appropriated)	Fund (Non-	12.4	88.8	-	88.8
AH2051	Pesticide Fund (No	on-Appropriated)	12.4	28.5	-	28.5
	Fertilizer Materials Appropriated)	Fund (Non-	12.8	56.5	-	56.5
	Agriculture Designa (Non-Appropriated	ated/Donations Fund )	22.0	2.5		2.5
	Non-	Appropriated Funds Total:	59.7	176.3		176.3
		Fund Source Total:	762.2	917.8	22.1	939.9

Agency: Arizona Department of Agric	ulture			
	FY 2024 Actuals	FY 2025 Expenditure Plan	FY 2026 Funding Issue	FY 2026 Total Request
Program: AHA-8-0 State Agricultural Laboratory	/			
Sub Program: AHA-8-1 State Agricultural Laboratory	/			
Capital Equipment				
Capital Equipment	-	1,075.0	-	1,075.0
Other Equipment - Capital Purchase	90.1	-	-	-
Expenditure Category Total:	90.1	1,075.0	-	1,075.0
Fund Source				
Appropriated Funds				
AA1000 General Fund (Appropriated)	67.7	-	-	-
Appropriated Funds Total:  Non-Appropriated Funds	67.7	-	-	-
AH2012 Commercial Feed Fund (Non- Appropriated)	-	400.0	-	400.0
AH2051 Pesticide Fund (Non-Appropriated)	22.4	475.0	-	475.0
AH2081 Fertilizer Materials Fund (Non- Appropriated)	-	200.0	-	200.0
Non-Appropriated Funds Total:	22.4	1,075.0	-	1,075.0
Fund Source Total:	90.1	1,075.0	-	1,075.0
Non-Capital Equipment				
Computer Equipment – Non- Capitalized Purchases	2.2	-	-	-
Other Equipment - Non- Capital Purchase	2.9	-	-	-
Expenditure Category Total:	5.1	-	-	
Fund Source				
Appropriated Funds				
AA1000 General Fund (Appropriated)	0.9	<u>-</u>	<u>-</u>	-
Appropriated Funds Total:  Non-Appropriated Funds	0.9	-		-
AH3011 Agriculture Designated/Donations Fund (Non-Appropriated)	4.1	-	-	-
Non-Appropriated Funds Total:	4.1	-	-	
Fund Source Total:	5.1		-	

**Employee Retirement Coverage** 

Agency: Arizona Department of Agriculture

FY 2024 Actuals FY 2025 Expenditure Plan FY 2026 Funding Issue FY 2026 Total Request

Program: AHA-8-0 State Agricultural Laboratory

Sub Program: AHA-8-1 State Agricultural Laboratory

Retirement System	FTE	Personal Services	Fund#
Arizona State Retirement System	9.5	9.5	AA1000-A
Arizona State Retirement System	0.5	0.5	AH2012-N
Arizona State Retirement System	0.2	0.2	AH2051-N
Arizona State Retirement System	1.7	1.7	AH2081-N
Arizona State Retirement System	1.1	1.1	AH3011-N

		FY 2024 Actuals	FY 2025 Expenditure Plan	FY 2026 Funding Issue	FY 2026 Total Request
Progran	m: AHA-9-0 Agricultural Consultation a	nd Training			
FTE					
	FTE	8.8	8.8		8.8
	Expenditure Category Total:	-	<u> </u>	-	-
Fund	Source				
Appropr	riated Funds				
AA1000	General Fund (Appropriated)	2.3	2.3	_	2.3
	Appropriated Funds Total:	2.3	2.3	-	2.3
Non-App	propriated Funds	<del></del> -			
AH2000	Federal Grants Fund (Non-Appropriated)	1.6	1.6	-	1.6
AH2374	Livestock Operator Fire and Flood Assistance Fund (Non-Appropriated)	1.4	1.4	-	1.4
AH2436	Agriculture Administrative Support Fund (Non-Appropriated)	0.4	0.4	-	0.4
AH3011	Agriculture Designated/Donations Fund (Non-Appropriated)	3.1	3.1	-	3.1
	Non-Appropriated Funds Total:	6.5	6.5		6.5
	Fund Source Total:	8.8	8.8	<u> </u>	8.8
Perso	nal Services				
	Personal Services	507.9	572.1	_	572.1
	Expenditure Category Total:	507.9	572.1	-	572.1
Fund	Source				
	riated Funds				
AA1000	General Fund (Appropriated)	153.4	144.7	_	144.7
	Appropriated Funds Total:	153.4	144.7	-	144.7
Non-App	propriated Funds				
AH2000	Federal Grants Fund (Non-Appropriated)	66.2	100.2	-	100.2
AH2374	Livestock Operator Fire and Flood Assistance Fund (Non-Appropriated)	86.3	102.1	-	102.1
AH2378	Livestock and Crop Conservation Fund (Non-Appropriated)	0.7	0.8	-	0.8
AH2436	Agriculture Administrative Support Fund (Non-Appropriated)	27.9	30.6	-	30.6
AH3011	Agriculture Designated/Donations Fund (Non-Appropriated)	173.3	193.7	<u>-</u>	193.7
	Non-Appropriated Funds Total:	354.5	427.4	<u> </u>	427.4

Agency	Arizona Department of Agri	culture			
		FY 2024 Actuals	FY 2025 Expenditure Plan	FY 2026 Funding Issue	FY 2026 Total Request
Prograr	n: AHA-9-0 Agricultural Consultation a	nd Training			
	Fund Source Total:	507.9	572.1	-	572.1
Emplo	byee Related Expenditures				
·	Employee Related Expenses	_	258.2	_	258.2
	FICA Taxes	37.2	-	_	-
	Medical Insurance	105.7	-	_	-
	Basic Life	0.1	-	-	-
	Long-Term Disability (ASRS)	0.7	-	-	-
	Dental Insurance	0.6	-	-	-
	Workers' Compensation	3.5	-	-	-
	Arizona State Retirement System	59.7	-	-	-
	Personnel Board Pro-Rata Charges	4.4	-	-	-
	Information Technology Pro Rata Charge	3.1	-	-	-
	Accumulated Sick Leave Fund Charge	2.0	-	-	-
	Expenditure Category Total:	217.0	258.2	-	258.2
	Source riated Funds				
<b>Арргорг</b> АА1000	General Fund (Appropriated)	55.3	57.3		57.3
AA 1000	Appropriated Funds Total:	55.3	57.3	<u>-</u>	57.3
Non-App	propriated Funds	33.3	37.3		01.0
AH2000	Federal Grants Fund (Non-Appropriated)	41.5	58.7	-	58.7
AH2374	Livestock Operator Fire and Flood Assistance Fund (Non-Appropriated)	38.6	47.8	-	47.8
AH2378	Livestock and Crop Conservation Fund (Non-Appropriated)	0.2	0.3	-	0.3
AH2436	Agriculture Administrative Support Fund (Non-Appropriated)	8.7	10.1	-	10.1
AH3011	Agriculture Designated/Donations Fund (Non-Appropriated)	72.7	84.0	-	84.0
	Non-Appropriated Funds Total:	161.7	200.9	<u> </u>	200.9
	Fund Source Total:	217.0	258.2		258.2
Profes	ssional & Outside Services				
	Professional and Outside Services	-	319.2	-	319.2
	Education & Training	95.1	-	-	-
	Other Professional & Outside Services	55.8	-	-	-

Agency: Arizona Department of Agriculture							
		FY 2024 Actuals	FY 2025 Expenditure Plan	FY 2026 Funding Issue	FY 2026 Total Request		
Progra	m: AHA-9-0 Agricultural Consultation a	nd Training					
	Expenditure Category Total:	150.9	319.2		319.2		
Fund	Source						
Appropi	riated Funds						
AA1000	General Fund (Appropriated)	0.0	-	-	-		
	Appropriated Funds Total:	0.0	-	-	-		
Non-Ap	propriated Funds						
AH2000	Federal Grants Fund (Non-Appropriated)	95.1	270.0	-	270.0		
AH2201	Arizona Grain Research Fund (Non- Appropriated)	55.8	48.5	-	48.5		
AH2378	Livestock and Crop Conservation Fund (Non-Appropriated)	-	0.1	-	0.1		
AH3011	Agriculture Designated/Donations Fund (Non-Appropriated)	-	0.6	-	0.6		
	Non-Appropriated Funds Total:	150.9	319.2	-	319.2		
	Fund Source Total:	150.9	319.2	-	319.2		
Trave	I In-State						
	Travel In-State	-	49.3	-	49.3		
	Mileage - Private Vehicle	0.0	-	-	-		
	Motor Pool Charges	20.4	-	-	_		
	Lodging	3.1	-	-	-		
	Meals with Overnight Stay	0.5	-	-	_		
	Meals without Overnight Stay	0.0	-	-	-		
	Expenditure Category Total:	24.1	49.3	-	49.3		
	Source						
Appropi	riated Funds						
AA1000	General Fund (Appropriated)	13.9	16.7		16.7		
	Appropriated Funds Total:	13.9	16.7	-	16.7		

All dollars are presented in thousands (not FTE)

# **Program Expenditure Schedule**

Agency	: Arizona Department of Agri	culture			
		FY 2024 Actuals	FY 2025 Expenditure Plan	FY 2026 Funding Issue	FY 2026 Total Request
Progran	n: AHA-9-0 Agricultural Consultation a	nd Training			
Non-App	propriated Funds				
AH2000	Federal Grants Fund (Non-Appropriated)	0.6	5.4	-	5.4
AH2374	Livestock Operator Fire and Flood Assistance Fund (Non-Appropriated)	1.7	9.9	-	9.9
AH2378	Livestock and Crop Conservation Fund (Non-Appropriated)	-	2.0	-	2.0
AH2436	Agriculture Administrative Support Fund (Non-Appropriated)	1.7	3.5	-	3.5
AH3011	Agriculture Designated/Donations Fund (Non-Appropriated)	6.2	11.8	-	11.8
	Non-Appropriated Funds Total:	10.2	32.6	-	32.6
	Fund Source Total:	24.1	49.3		49.3
Travel	Out-Of-State				
	Travel Out of State	-	12.5	-	12.5
	Airfare and Other Common Carrier Charges	2.4	-	-	-
	Lodging Out-of-State	3.0	-	-	-
	Meals with Overnight Stay	0.8	-	-	-
	Other Miscellaneous Out-of- State Travel	0.4	-	-	-
	Expenditure Category Total:	6.6	12.5		12.5
Fund	Source				
Appropr	iated Funds				
AA1000	General Fund (Appropriated)	0.4	3.3	-	3.3
Non-Ann	Appropriated Funds Total:	0.4	3.3	-	3.3
AH1239	Agricultural Consulting and Training Fund (Non-Appropriated)	-	1.4	-	1.4
AH2000	Federal Grants Fund (Non-Appropriated)	2.0	2.6	-	2.6
AH3011	Agriculture Designated/Donations Fund (Non-Appropriated)	4.1	5.2	-	5.2
	Non-Appropriated Funds Total:	6.2	9.2		9.2
	Fund Source Total:	6.6	12.5	-	12.5
Aid To	Organizations & Individuals				
	Aid to Organizations and Individuals	-	6,969.4	-	6,969.4
	Aid to Other Governments	1,934.7	-	-	-

Operating Schedules

Date Printed:

9/3/2024 9:52:44 AM

Agency: Arizona Department of Agriculture						
		FY 2024 Actuals	FY 2025 Expenditure Plan	FY 2026 Funding Issue	FY 2026 Total Request	
Progran	m: AHA-9-0 Agricultural Consultation a	nd Training				
	Aid to Other Organizations	250.6	-	-	-	
	Expenditure Category Total:	2,185.3	6,969.4	-	6,969.4	
	Source propriated Funds					
AH2000	Federal Grants Fund (Non-Appropriated)	2,046.7	3,685.4	-	3,685.4	
AH2201	Arizona Grain Research Fund (Non- Appropriated)	48.8	40.0	-	40.0	
AH2259	Iceberg Lettuce Fund (Non-Appropriated)	59.8	65.8	-	65.8	
AH2299	Arizona Citrus Research Council Fund (Non-Appropriated)	29.9	73.2	-	73.2	
AH2374	Livestock Operator Fire and Flood Assistance Fund (Non-Appropriated)	-	3,000.0	-	3,000.0	
AH2378	Livestock and Crop Conservation Fund (Non-Appropriated)	-	105.0	-	105.0	
	Non-Appropriated Funds Total:	2,185.3	6,969.4	-	6,969.4	
	Fund Source Total:	2,185.3	6,969.4	<u> </u>	6,969.4	
Other	Operating Expenditures					
	Other Operating Expenses	-	281.1	-	281.1	
	Risk Management Charges to State Agencies	2.6	-	-	-	
	Internal Service Computer Processing, Hosting, Maintenance and Support Costs	1.3	-	-	-	
	External Programming and System Development Costs	1.8	-	-	-	
	Charges Imposed Related to AFIS.	0.9	-	-	-	
	External Telecommunications Charges	8.3	-	-	-	
	Certificate of Participation (COP) Building Rent Charges to State Agencies	31.7	-	-	-	
	Miscellaneous Rent	5.1	-	-	-	
	Internal Accounting, Budgeting & Financial Services	46.8	-	-	-	
	Repair & Maintenance - Other Equipment	0.8	-	-	-	
	Office Supplies	5.6	-	-	-	
	Other Operating Supplies	0.6	-	-	-	
	Conference Registration / Attendance Fees	2.1	-	-	-	
	Other Education & Training Costs	11.8	-	-	-	
	Advertising	8.0	-	-	-	

Agency	: Arizona Department of Agri	culture			
		FY 2024 Actuals	FY 2025 Expenditure Plan	FY 2026 Funding Issue	FY 2026 Total Request
Progran	n: AHA-9-0 Agricultural Consultation a	nd Training			
	External Printing	34.3	-	-	-
	Postage & Delivery	2.8	-	-	-
	Dues	0.1	-	-	-
	Books, Subscriptions & Publications	0.1	<u> </u>		-
	Expenditure Category Total:	157.6	281.1		281.1
Fund	Source				
Appropr	iated Funds				
AA1000	General Fund (Appropriated)	71.5	66.1	-	66.1
	Appropriated Funds Total:	71.5	66.1	-	66.1
Non-App	propriated Funds				
AH1239	Agricultural Consulting and Training Fund (Non-Appropriated)	0.0	3.0	-	3.0
AH2000	Federal Grants Fund (Non-Appropriated)	45.4	142.2	-	142.2
AH2201	Arizona Grain Research Fund (Non- Appropriated)	7.5	7.5	-	7.5
AH2259	Iceberg Lettuce Fund (Non-Appropriated)	9.2	9.2	-	9.2
AH2299	Arizona Citrus Research Council Fund (Non-Appropriated)	6.8	6.8	-	6.8
AH2374	Livestock Operator Fire and Flood Assistance Fund (Non-Appropriated)	3.5	14.2	-	14.2
AH2378	Livestock and Crop Conservation Fund (Non-Appropriated)	1.5	3.9	-	3.9
AH2436	Agriculture Administrative Support Fund (Non-Appropriated)	3.3	4.8	-	4.8
AH3011	Agriculture Designated/Donations Fund (Non-Appropriated)	8.9	23.4	-	23.4
	Non-Appropriated Funds Total:	86.1	215.0	<u> </u>	215.0
	Fund Source Total:	157.6	281.1	<u> </u>	281.1
Non-C	Capital Equipment				
	Non-Capital Resources	-	17.1	-	17.1
	Computer Equipment – Non- Capitalized Purchases	6.4	-	-	-
	Telecommunications Equipment - Non- Capital Purchase	(0.0)	-	-	-
	Other Equipment - Non- Capital Purchase	2.3	<u> </u>		-
	Expenditure Category Total:	8.7	17.1	<u> </u>	17.1

Agency	Arizona Department of Agri	culture			
		FY 2024 Actuals	FY 2025 Expenditure Plan	FY 2026 Funding Issue	FY 2026 Total Request
Prograi	m: AHA-9-0 Agricultural Consultation a	nd Training			
Fund	Source				
Appropi	riated Funds				
AA1000	General Fund (Appropriated)	3.7	12.1	-	12.1
Non-Ap <sub>l</sub>	Appropriated Funds Total:	3.7	12.1	-	12.1
AH2000	Federal Grants Fund (Non-Appropriated)	0.4	-	-	-
AH2374	Livestock Operator Fire and Flood Assistance Fund (Non-Appropriated)	4.3	-	-	-
AH3011	Agriculture Designated/Donations Fund (Non-Appropriated)	0.4	5.0	-	5.0
	Non-Appropriated Funds Total:	5.0	5.0	-	5.0
	Fund Source Total:	8.7	17.1	-	17.1
Trans	fers-Out				
	Transfers	-	237.4	-	237.4
	Indirect Cost Transfers Out – Not Subject to Cost Allocation	233.4	-	-	-
	Expenditure Category Total:	233.4	237.4	-	237.4
Fund	Source				
Non-App	propriated Funds				
AH2000	Federal Grants Fund (Non-Appropriated)	186.3	187.5	-	187.5
AH3011	Agriculture Designated/Donations Fund (Non-Appropriated)	47.1	49.9	-	49.9
	Non-Appropriated Funds Total:	233.4	237.4	-	237.4
	Fund Source Total:	233.4	237.4	-	237.4

Agency	Arizona Department of Agi	riculture			
		FY 2024 Actuals	FY 2025 Expenditure Plan	FY 2026 Funding Issue	FY 2026 Total Request
Progra	m: AHA-9-0 Agricultural Consultation a	and Training			
Emplo	oyee Retirement Coverage				
Retirem	ent System	FTE	Personal Services	Fund#	
Arizona	State Retirement System	2.3	144.7	AA1000-A	
Arizona	State Retirement System	1.6	100.2	AH2000-N	
Arizona	State Retirement System	1.4	102.1	AH2374-N	
Arizona	State Retirement System	-	0.8	AH2378-N	
Arizona	State Retirement System	0.4	30.6	AH2436-N	
Arizona	State Retirement System	3.1	193.7	AH3011-N	
Sub Pro	ogram: AHA-9-1 Agricultural Consultation a	and Training			
FTE					
	FTE	7.1	7.1	-	7.1
	Expenditure Category Total:	-	-		-
Fund	Source				
Appropi	riated Funds				
AA1000	General Fund (Appropriated)	1.0	1.0	<u> </u>	1.0
Non-Ap	Appropriated Funds Total: propriated Funds	1.0	1.0		1.0
AH2000		1.6	1.6	-	1.6
AH2374	Livestock Operator Fire and Flood Assistance Fund (Non-Appropriated)	1.4	1.4	-	1.4
AH3011	Agriculture Designated/Donations Fund (Non-Appropriated)	3.1	3.1	-	3.1
	Non-Appropriated Funds Total:	6.1	6.1	-	6.1

**Fund Source Total:** 

7.1

7.1

7.1

Agency:	Arizona Department of Agri	culture			
		FY 2024 Actuals	FY 2025 Expenditure Plan	FY 2026 Funding Issue	FY 2026 Total Request
Program	n: AHA-9-0 Agricultural Consultation a	nd Training			
Sub Prog	gram: AHA-9-1 Agricultural Consultation a	nd Training			
Person	nal Services				
	Personal Services	402.2	463.9	-	463.9
	Expenditure Category Total:	402.2	463.9	-	463.9
Fund S	Source				
Appropria	ated Funds				
AA1000	General Fund (Appropriated)	75.7	67.1	-	67.1
N	Appropriated Funds Total:	75.7	67.1	-	67.1
Non-Appr	ropriated Funds				
AH2000	Federal Grants Fund (Non-Appropriated)	66.2	100.2	-	100.2
AH2374	Livestock Operator Fire and Flood Assistance Fund (Non-Appropriated)	86.3	102.1	-	102.1
AH2378	Livestock and Crop Conservation Fund (Non-Appropriated)	0.7	0.8	-	0.8
AH2436	Agriculture Administrative Support Fund (Non-Appropriated)	-	-	-	-
AH3011	Agriculture Designated/Donations Fund (Non-Appropriated)	173.3	193.7	-	193.7
	Non-Appropriated Funds Total:	326.5	396.8	-	396.8
	Fund Source Total:	402.2	463.9	-	463.9

Agency	Arizona Department of Agr	iculture			
		FY 2024 Actuals	FY 2025 Expenditure Plan	FY 2026 Funding Issue	FY 2026 Total Request
Prograi	m: AHA-9-0 Agricultural Consultation a	nd Training			
Sub Pro	ogram: AHA-9-1 Agricultural Consultation a	nd Training			
Emplo	oyee Related Expenditures				
	Employee Related Expenses	-	220.3	-	220.3
	FICA Taxes	28.5	-	-	_
	Medical Insurance	94.2	-	-	-
	Basic Life	0.0	-	_	-
	Long-Term Disability (ASRS)	0.6	-	-	-
	Dental Insurance	0.5	-	-	-
	Workers' Compensation	2.7	-	-	-
	Arizona State Retirement System	46.7	-	-	
	Personnel Board Pro-Rata Charges	3.4	-	-	-
	Information Technology Pro Rata Charge	2.4	-	-	
	Accumulated Sick Leave Fund Charge	1.6	-	-	-
	Expenditure Category Total:	180.6	220.3	-	220.3
	Source riated Funds				
AA1000	General Fund (Appropriated)	27.6	29.5	-	29.5
Non-Ap <sub>l</sub>	Appropriated Funds Total: propriated Funds	27.6	29.5	<u> </u>	29.5
AH2000	Federal Grants Fund (Non-Appropriated)	41.5	58.7	-	58.7
AH2374	Livestock Operator Fire and Flood Assistance Fund (Non-Appropriated)	38.6	47.8	-	47.8
AH2378	Livestock and Crop Conservation Fund (Non-Appropriated)	0.2	0.3	-	0.3
AH3011	Agriculture Designated/Donations Fund (Non-Appropriated)	72.7	84.0		84.0
	Non-Appropriated Funds Total:	153.0	190.8	-	190.8
	Fund Source Total:	180.6	220.3	-	220.3

Agency	Arizona Department of A	griculture			
		FY 2024 Actuals	FY 2025 Expenditure Plan	FY 2026 Funding Issue	FY 2026 Total Request
Progran	m: AHA-9-0 Agricultural Consultation	and Training			
Sub Pro	ogram: AHA-9-1 Agricultural Consultation	and Training			
Profes	ssional & Outside Services				
	Professional and Outside Services	-	270.7	-	270.7
	Education & Training	95.1	-	-	-
	Other Professional & Outside Services	0.0	-	-	-
	Expenditure Category Total:	95.1	270.7	-	270.7
Fund	Source				
Appropr	riated Funds				
AA1000	General Fund (Appropriated)	0.0	-	-	-
Non-App	Appropriated Funds Total: propriated Funds	0.0	-	-	-
AH2000	Federal Grants Fund (Non-Appropriated)	95.1	270.0	-	270.0
AH2378	Livestock and Crop Conservation Fund (Non-Appropriated)	-	0.1	-	0.1
AH3011	Agriculture Designated/Donations Fund (Non-Appropriated)	-	0.6	-	0.6
	Non-Appropriated Funds Total:	95.1	270.7	-	270.7
	Fund Source Total:	95.1	270.7	-	270.7

Agency	Arizona Department of Agr	riculture			
		FY 2024 Actuals	FY 2025 Expenditure Plan	FY 2026 Funding Issue	FY 2026 Total Request
Progran	m: AHA-9-0 Agricultural Consultation a	and Training			
Sub Pro	ogram: AHA-9-1 Agricultural Consultation a	and Training			
Trave	I In-State				
	Travel In-State	-	37.7	-	37.7
	Mileage - Private Vehicle	0.0	-	-	-
	Motor Pool Charges	8.2	-	-	-
	Lodging	2.6	-	-	-
	Meals with Overnight Stay	0.5	-	-	-
	Meals without Overnight Stay	0.0	-	-	-
	Expenditure Category Total:	11.3	37.7	-	37.7
Fund	Source				
Appropr	riated Funds				
AA1000	General Fund (Appropriated)	2.8	8.6	-	8.6
Non-App	Appropriated Funds Total:	2.8	8.6	-	8.6
AH2000	Federal Grants Fund (Non-Appropriated)	0.6	5.4	-	5.4
AH2374	Livestock Operator Fire and Flood Assistance Fund (Non-Appropriated)	1.7	9.9	-	9.9
AH2378	Livestock and Crop Conservation Fund (Non-Appropriated)	-	2.0	-	2.0
AH3011	Agriculture Designated/Donations Fund (Non-Appropriated)	6.2	11.8	-	11.8
	Non-Appropriated Funds Total:	8.5	29.1	-	29.1
	Fund Source Total:	11.3	37.7	_	37.7

Agency	Arizona Department of Agr	iculture			
		FY 2024 Actuals	FY 2025 Expenditure Plan	FY 2026 Funding Issue	FY 2026 Total Request
Progran	m: AHA-9-0 Agricultural Consultation a	and Training			
Sub Pro	ogram: AHA-9-1 Agricultural Consultation a	and Training			
Trave	Out-Of-State				
	Travel Out of State	-	12.5	-	12.5
	Airfare and Other Common Carrier Charges	2.4	-	-	-
	Lodging Out-of-State	2.9	-	-	-
	Meals with Overnight Stay	0.7	-	-	-
	Other Miscellaneous Out-of- State Travel	0.4	-	-	-
	Expenditure Category Total:	6.4	12.5	-	12.5
Fund	Source				
Appropr	iated Funds				
AA1000	General Fund (Appropriated)	0.2	3.3	-	3.3
Non-App	Appropriated Funds Total:	0.2	3.3	-	3.3
AH1239	Agricultural Consulting and Training Fund (Non-Appropriated)	-	1.4	-	1.4
AH2000	Federal Grants Fund (Non-Appropriated)	2.0	2.6	-	2.6
AH3011	Agriculture Designated/Donations Fund (Non-Appropriated)	4.1	5.2	-	5.2
	Non-Appropriated Funds Total:	6.2	9.2	-	9.2
	Fund Source Total:	6.4	12.5	-	12.5

Agency: Arizona Department of Agriculture						
		FY 2024 Actuals	FY 2025 Expenditure Plan	FY 2026 Funding Issue	FY 2026 Total Request	
Prograi	m: AHA-9-0 Agricultural Consultation a	nd Training				
Sub Pro	ogram: AHA-9-1 Agricultural Consultation a	nd Training				
Aid To	o Organizations & Individuals					
	Aid to Organizations and Individuals	_	6,790.4	_	6,790.4	
	Aid to Other Governments	1,796.1	-	-	_	
	Aid to Other Organizations	250.6	-	_	_	
	Expenditure Category Total:	2,046.7	6,790.4		6,790.4	
Fund	Source					
	propriated Funds					
AH2000	Federal Grants Fund (Non-Appropriated)	2,046.7	3,685.4	-	3,685.4	
AH2374	Livestock Operator Fire and Flood Assistance Fund (Non-Appropriated)	-	3,000.0	-	3,000.0	
AH2378	Livestock and Crop Conservation Fund (Non-Appropriated)	-	105.0	-	105.0	
	Non-Appropriated Funds Total:	2,046.7	6,790.4	-	6,790.4	
	Fund Source Total:	2,046.7	6,790.4	-	6,790.4	
Other	Operating Expenditures					
	Other Operating Expenses	-	214.5	-	214.5	
	Risk Management Charges to State Agencies	2.0	-	-	-	
	Internal Service Computer Processing, Hosting, Maintenance and Support Costs	0.5	-	-	-	
	External Programming and System Development Costs	1.5	-	-	-	
	Charges Imposed Related to AFIS.	0.6	-	-	-	
	External Telecommunications Charges	4.2	-	-	-	
	Certificate of Participation (COP) Building Rent Charges to State Agencies	24.8	-	-	-	
	Miscellaneous Rent	4.1	-	-	-	
	Repair & Maintenance - Other Equipment	0.7	-	-	-	
	Office Supplies	3.9	-	-	-	
	Other Operating Supplies	0.6	-	-	-	
	Conference Registration / Attendance Fees	1.6	-	-	-	
	Other Education & Training Costs	11.8	-	-	-	
	Advertising	0.4	-	-	-	
	External Printing	34.3	-	-		

Date Printed: 9/3/2024 9:52:44 AM

**Operating Schedules** 

All dollars are presented in thousands (not FTE)

Agency:		Arizona Department of Agri	iculture			
			FY 2024 Actuals	FY 2025 Expenditure Plan	FY 2026 Funding Issue	FY 2026 Total Request
Program:	AHA-9-0	Agricultural Consultation a	nd Training			
Sub Progra	<b>m</b> : AHA-9-1	Agricultural Consultation a	nd Training			
Po	stage & Deliver	у	1.4	-	-	-
Du	ies		0.1	-	-	-
Во	oks, Subscriptio	ons & Publications	0.1	-	-	-
	E	expenditure Category Total:	92.5	214.5	•	214.5
Fund Sou	rce					
Appropriated	d Funds					
AA1000 Ge	eneral Fund (Ap	propriated)	33.2	27.8	-	27.8
		Appropriated Funds Total:	33.2	27.8	-	27.8
Non-Appropi	riated Funds					
	ricultural Consu on-Appropriated	ılting and Training Fund I)	0.0	3.0	-	3.0
AH2000 Fe	deral Grants Fu	ind (Non-Appropriated)	45.4	142.2	-	142.2
		r Fire and Flood Non-Appropriated)	3.5	14.2	-	14.2
	estock and Cro	p Conservation Fund I)	1.5	3.9	-	3.9
	riculture Design on-Appropriated	nated/Donations Fund d)	8.9	23.4	-	23.4
	Non	-Appropriated Funds Total:	59.3	186.7	-	186.7
		Fund Source Total:	92.5	214.5	-	214.5

Agency	r: Arizona Department of A	griculture			
		FY 2024 Actuals	FY 2025 Expenditure Plan	FY 2026 Funding Issue	FY 2026 Total Request
Progran	m: AHA-9-0 Agricultural Consultation	n and Training			
Sub Pro	ogram: AHA-9-1 Agricultural Consultation	n and Training			
Non-C	Capital Equipment				
	Non-Capital Resources	-	9.9	-	9.9
	Computer Equipment – Non- Capitalized Purchases	4.6	-	-	
	Telecommunications Equipment - Non- Capital Purchase	(0.0)	-	-	-
	Other Equipment - Non- Capital Purchase	2.3	<u> </u>	<u> </u>	
	Expenditure Category Total:	6.9	9.9	<u> </u>	9.9
Fund	Source				
Appropr	iated Funds				
AA1000	General Fund (Appropriated)	1.9	4.9	<u>-</u> _	4.9
Non-App	Appropriated Funds Total: propriated Funds	1.9	4.9	<u> </u>	4.9
AH2000	Federal Grants Fund (Non-Appropriated)	0.4	-	-	
AH2374	Livestock Operator Fire and Flood Assistance Fund (Non-Appropriated)	4.3	-	-	
AH3011	Agriculture Designated/Donations Fund (Non-Appropriated)	0.4	5.0		5.0
	Non-Appropriated Funds Total:	5.0	5.0	-	5.0
	Fund Source Total:	6.9	9.9	<u> </u>	9.9
Trans	fers-Out				
	Transfers	-	237.4	-	237.4
	Indirect Cost Transfers Out – Not Subject to Cost Allocation	233.4	-	<u>-</u> , _	-
	Expenditure Category Total:	233.4	237.4		237.4
Fund	Source				
Non-App	propriated Funds				
AH2000	Federal Grants Fund (Non-Appropriated)	186.3	187.5	-	187.5
AH3011	Agriculture Designated/Donations Fund (Non-Appropriated)	47.1	49.9	-	49.9
	Non-Appropriated Funds Total:	233.4	237.4	-	237.4
	Fund Source Total:	233.4	237.4		237.4

Agency: Arizona Department of Agr	riculture			
	FY 2024 Actuals	FY 2025 Expenditure Plan	FY 2026 Funding Issue	FY 2026 Total Request
Program: AHA-9-0 Agricultural Consultation a	and Training			
Sub Program: AHA-9-1 Agricultural Consultation a	and Training			
Employee Retirement Coverage				
Retirement System	FTE	Personal Services	Fund#	
Arizona State Retirement System	1.0	1.0	AA1000-A	
Arizona State Retirement System	1.6	1.6	AH2000-N	
Arizona State Retirement System	1.4	1.4	AH2374-N	
Arizona State Retirement System	<del>-</del>	-	AH2378-N	
Arizona State Retirement System	3.1	3.1	AH3011-N	
Sub Program: AHA-9-2 SLI Agricultural Consultati	on and Training	<u> </u>		
FTE				
FTE	1.3	1.3	-	1.3
Expenditure Category Total:	-	-		-
Fund Source				
Appropriated Funds				
AA1000 General Fund (Appropriated)	1.3	1.3	-	1.3
Appropriated Funds Total:	1.3	1.3	-	1.3
Fund Source Total:	1.3	1.3	-	1.3
Personal Services				
Personal Services	77.7	77.6	-	77.6
Expenditure Category Total:	77.7	77.6		77.6
Fund Source				
Appropriated Funds				
AA1000 General Fund (Appropriated)	77.7	77.6	-	77.6
Appropriated Funds Total:	77.7	77.6	-	77.6
Fund Source Total:	77.7	77.6		77.6

		FY 2024 Actuals	FY 2025 Expenditure Plan	FY 2026 Funding Issue	FY 2026 Total Request
Prograr	n: AHA-9-0 Agricultural Consultation	and Training			
Sub Pro	ogram: AHA-9-2 SLI Agricultural Consultat	tion and Training	]		
Emplo	yee Related Expenditures				
	Employee Related Expenses	-	27.8	-	27.8
	FICA Taxes	6.6	_	_	-
	Medical Insurance	9.0	-	-	-
	Basic Life	0.0	-	-	-
	Long-Term Disability (ASRS)	0.1	-	-	-
	Dental Insurance	0.1	-	-	-
	Workers' Compensation	0.6	-	-	-
	Arizona State Retirement System	9.6	-	-	-
	Personnel Board Pro-Rata Charges	0.8	-	-	-
	Information Technology Pro Rata Charge	0.5	-	-	-
	Accumulated Sick Leave Fund Charge	0.4		<u> </u>	<u>-</u>
	Expenditure Category Total:	27.7	27.8		27.8
	Source iated Funds				
AA1000	General Fund (Appropriated)	27.7	27.8	<u>-</u>	27.8
	Appropriated Funds Total:	27.7	27.8		27.8
	Fund Source Total:	27.7	27.8		27.8
Travel	In-State				
	Travel In-State	-	8.1	-	8.1
	Motor Pool Charges	10.6	-	-	-
	Lodging	0.5	-	-	-
	Meals with Overnight Stay	0.1	-	-	-
	Expenditure Category Total:	11.1	8.1	-	8.1
Fund	Source				
Appropr	iated Funds				
AA1000	General Fund (Appropriated)	11.1	8.1	-	8.1
	Appropriated Funds Total:	11.1	8.1	-	8.1
	Fund Source Total:	11.1	8.1	-	8.1

		FY 2024 Actuals	FY 2025 Expenditure Plan	FY 2026 Funding Issue	FY 2026 Total Request
Program:	AHA-9-0 Agricultural Consultation a	nd Training			
Sub Program	: AHA-9-2 SLI Agricultural Consultation	on and Training	1		
Travel Out-					
	ing Out-of-State	0.2	_	_	
_	ls with Overnight Stay	0.1	_	_	
Wicai	Expenditure Category Total:	0.2			
Fund Sourc Appropriated F					
	eral Fund (Appropriated)	0.2			
ANTOOU GENE	Appropriated Funds Total:	0.2			
	Fund Source Total:	0.2			
Other Opera	ating Expenditures				
Othe	r Operating Expenses	-	15.0	-	15.0
Risk Ager	Management Charges to State ncies	0.5	-	-	
	nal Service Computer Processing, ing, Maintenance and Support Costs	0.8	-	-	
Exte	rnal Telecommunications Charges	3.4	-	-	
	ficate of Participation (COP) Building Charges to State Agencies	7.0	-	-	
Misc	ellaneous Rent	0.9	-	-	
Repa	air & Maintenance - Other Equipment	0.0	-	-	
Office	e Supplies	1.2	-	-	
Conf	erence Registration / Attendance Fees	0.6	-	-	
Adve	ertising	0.4	-	-	
Posta	age & Delivery	0.2	<u> </u>	<u>-</u>	
	Expenditure Category Total:	15.0	15.0	<u> </u>	15.0
Fund Sourc	e				
Appropriated F	Funds				
AA1000 Gene	eral Fund (Appropriated)	15.0	15.0		15.0
	Appropriated Funds Total:	15.0	15.0		15.0
	Fund Source Total:	15.0	15.0	-	15.

		FY 2024	FY 2025 Expenditure	FY 2026 Funding	FY 2026 Total
	_	Actuals	Plan	Issue	Request
Program:	AHA-9-0 Agricultural Consultation	and Training			
Sub Progran	n: AHA-9-2 SLI Agricultural Consultat	ion and Training	J		
Non-Capita	al Equipment				
Nor	n-Capital Resources	-	7.2	-	7.2
	mputer Equipment – Non- Capitalized chases	1.8	-	-	
	Expenditure Category Total:	1.8	7.2		7.2
Fund Sour	ce				
Appropriated	Funds				
AA1000 Ger	neral Fund (Appropriated)	1.8	7.2	-	7.2
	Appropriated Funds Total:	1.8	7.2	-	7.2
	Fund Source Total:	1.8	7.2	-	7.2
Employee	Retirement Coverage				
Retirement Sy	ystem	FTE	Personal Services	Fund#	
	ystem Retirement System	FTE 1.3	Services	Fund# AA1000-A	
Arizona State		1.3	Services 1.3		
Arizona State	Retirement System	1.3	Services 1.3		
Arizona State   Sub Prograr Other Ope	Retirement System  n: AHA-9-3 SLI Agricultural Employmerating Expenditures	1.3	Services 1.3 pard		23.3
Arizona State   Sub Program Other Opel Oth	Retirement System  n: AHA-9-3 SLI Agricultural Employme	1.3	Services 1.3		23.3
Arizona State   Sub Program Other Opel Oth	Retirement System  m: AHA-9-3 SLI Agricultural Employmentating Expenditures  per Operating Expenses  pernal Accounting, Budgeting & Financial	1.3 ent Relations Bo	Services 1.3 pard		-
Arizona State   Sub Program Other Opel Oth	Retirement System  m: AHA-9-3 SLI Agricultural Employmentating Expenditures  per Operating Expenses  pernal Accounting, Budgeting & Financial vices  Expenditure Category Total:	1.3 ent Relations Bo	Services  1.3  pard  23.3  -		23.3
Arizona State  Sub Program  Other Opel  Oth  Inte	Retirement System  m: AHA-9-3 SLI Agricultural Employmentating Expenditures  per Operating Expenses  pernal Accounting, Budgeting & Financial vices  Expenditure Category Total:	1.3 ent Relations Bo	Services  1.3  pard  23.3  -		-
Arizona State   Sub Program Other Oper Oth Inte Ser Fund Sour Appropriated	Retirement System  m: AHA-9-3 SLI Agricultural Employmentating Expenditures  per Operating Expenses  pernal Accounting, Budgeting & Financial vices  Expenditure Category Total:	1.3 ent Relations Bo	Services  1.3  pard  23.3  -		23.3
Arizona State   Sub Program Other Oper Oth Inte Ser Fund Sour Appropriated	Retirement System  m: AHA-9-3 SLI Agricultural Employmentating Expenditures  per Operating Expenses  pernal Accounting, Budgeting & Financial vices  Expenditure Category Total:  CCE  Funds	1.3 ent Relations Bo	23.3 - 23.3		-
Arizona State  Sub Program  Other Oper  Oth  Inte Ser  Fund Sour  Appropriated	Retirement System  m: AHA-9-3 SLI Agricultural Employmentating Expenditures  per Operating Expenses  pernal Accounting, Budgeting & Financial vices  Expenditure Category Total:  CCE  Funds  peral Fund (Appropriated)	1.3 ent Relations Bo - 23.3 23.3	23.3 - 23.3 23.3		<b>23.</b> 3
Arizona State  Sub Program  Other Oper  Other Ser  Fund Sour  Appropriated  AA1000 Ger	Retirement System  m: AHA-9-3 SLI Agricultural Employmentating Expenditures  per Operating Expenses  pernal Accounting, Budgeting & Financial vices  Expenditure Category Total:  CCE  Funds  peral Fund (Appropriated)  Appropriated Funds Total:	1.3 ent Relations Bo  - 23.3 23.3 23.3	23.3 23.3 23.3 23.3		23.3 23.3 23.3

Agency	Arizona Department of A	griculture			
		FY 2024 Actuals	FY 2025 Expenditure Plan	FY 2026 Funding Issue	FY 2026 Total Request
Progran	m: AHA-9-0 Agricultural Consultation	n and Training			
Sub Pro	ogram: AHA-9-4 Commodity Councils and	d Board and Com	mission Support		
FTE					
	FTE	0.4	0.4	-	0.4
	Expenditure Category Total:		_	-	
Fund	Source				
Non-App	propriated Funds				
AH2436	Agriculture Administrative Support Fund (Non-Appropriated)	0.4	0.4	-	0.4
	Non-Appropriated Funds Total:	0.4	0.4	-	0.4
	Fund Source Total:	0.4	0.4	-	0.4
Perso	nal Services				
	Personal Services	27.9	30.6	-	30.6
	<b>Expenditure Category Total:</b>	27.9	30.6	-	30.6
Fund	Source				
Non-App	propriated Funds				
AH2436	Agriculture Administrative Support Fund (Non-Appropriated)	27.9	30.6	-	30.6
	Non-Appropriated Funds Total:	27.9	30.6	-	30.6
	Fund Source Total:	27.9	30.6	-	30.6

		FY 2024 Actuals	FY 2025 Expenditure Plan	FY 2026 Funding Issue	FY 2026 Total Request
Progran	n: AHA-9-0 Agricultural Consultation a	nd Training			
Emplo	yee Related Expenditures				
	Employee Related Expenses	-	10.1	-	10.1
	FICA Taxes	2.1	-	-	-
	Medical Insurance	2.5	-	-	-
	Basic Life	0.0	-	-	-
	Long-Term Disability (ASRS)	0.0	-	-	-
	Dental Insurance	0.0	-	-	-
	Workers' Compensation	0.2	-	-	-
	Arizona State Retirement System	3.4	-	-	-
	Personnel Board Pro-Rata Charges	0.2	-	-	-
	Information Technology Pro Rata Charge	0.2	-	-	-
	Accumulated Sick Leave Fund Charge	0.1	-	-	-
	Expenditure Category Total:	8.7	10.1	-	10.1
	Source propriated Funds				
AH2436	Agriculture Administrative Support Fund (Non-Appropriated)	8.7	10.1	-	10.1
	Non-Appropriated Funds Total:	8.7	10.1	-	10.1
	Fund Source Total:	8.7	10.1	•	10.1
Profes	ssional & Outside Services				
	Professional and Outside Services	-	48.5	-	48.5
	Other Professional & Outside Services	55.8	-	-	-
	Expenditure Category Total:	55.8	48.5	-	48.5
	Source propriated Funds				
AH2201	Arizona Grain Research Fund (Non- Appropriated)	55.8	48.5	-	48.5
	Non-Appropriated Funds Total:	55.8	48.5	-	48.5
	Fund Source Total:	55.8	48.5	_	48.5

Agency	Arizona Department of Agri	culture			
		FY 2024 Actuals	FY 2025 Expenditure Plan	FY 2026 Funding Issue	FY 2026 Total Request
Progra	m: AHA-9-0 Agricultural Consultation a	nd Training			
Trave	I In-State				
	Travel In-State	-	3.5	-	3.5
	Motor Pool Charges	1.7	-	-	
	Expenditure Category Total:	1.7	3.5	-	3.5
Fund	Source				
Non-Ap	propriated Funds				
AH2436	Agriculture Administrative Support Fund (Non-Appropriated)	1.7	3.5	-	3.5
	Non-Appropriated Funds Total:	1.7	3.5	-	3.5
	Fund Source Total:	1.7	3.5	-	3.5
Aid T	o Organizations & Individuals				
	Aid to Organizations and Individuals	-	179.0	-	179.0
	Aid to Other Governments	138.5	-	-	-
	Expenditure Category Total:	138.5	179.0	-	179.0
Fund	Source				
Non-Ap	propriated Funds				
AH2201	Arizona Grain Research Fund (Non- Appropriated)	48.8	40.0	-	40.0
AH2259	Iceberg Lettuce Fund (Non-Appropriated)	59.8	65.8	-	65.8
AH2299	Arizona Citrus Research Council Fund (Non-Appropriated)	29.9	73.2		73.2
	Non-Appropriated Funds Total:	138.5	179.0	-	179.0
	Fund Source Total:	138.5	179.0	<u>-</u>	179.0

Agency	Arizona Department of Agr	riculture			
		FY 2024 Actuals	FY 2025 Expenditure Plan	FY 2026 Funding Issue	FY 2026 Total Request
Progran	m: AHA-9-0 Agricultural Consultation a	and Training			
Other	Operating Expenditures				
	Other Operating Expenses	-	28.3	-	28.3
	Risk Management Charges to State Agencies	0.1	-	-	-
	External Programming and System Development Costs	0.3	-	-	-
	Charges Imposed Related to AFIS.	0.3	-	-	-
	External Telecommunications Charges	0.7	-	-	-
	Miscellaneous Rent	0.1	-	-	-
	Internal Accounting, Budgeting & Financial Services	23.5	-	-	-
	Repair & Maintenance - Other Equipment	0.1	-	-	-
	Office Supplies	0.5	-	-	-
	Postage & Delivery	1.1	-	-	-
	Expenditure Category Total:	26.8	28.3	-	28.3
	Source propriated Funds				
AH2201	Arizona Grain Research Fund (Non- Appropriated)	7.5	7.5	-	7.5
AH2259	Iceberg Lettuce Fund (Non-Appropriated)	9.2	9.2	-	9.2
AH2299	Arizona Citrus Research Council Fund (Non-Appropriated)	6.8	6.8	-	6.8
AH2436	Agriculture Administrative Support Fund (Non-Appropriated)	3.3	4.8	-	4.8
	Non-Appropriated Funds Total:	26.8	28.3	-	28.3
	Fund Source Total:	26.8	28.3	-	28.3
Emplo	oyee Retirement Coverage				
Retirem	ent System	FTE	Personal Services	Fund#	

Arizona State Retirement System

0.4

0.4 AH2436-N

		FY 2024 Actuals	FY 2025 Expenditure Plan	FY 2026 Funding Issue	FY 2026 Total Request
Progran	Process				
FTE					
	ETE	30.0	31.5	_	31.5
		-	-		
Non-App	propriated Funds				
CR2000	Federal Grants Fund (Non-Appropriated)	6.0	5.0	-	5.0
CR2013		24.0	26.5	-	26.5
	Non-Appropriated Funds Total:	30.0	31.5		31.5
	Fund Source Total:	30.0	31.5	-	31.5
Perso	nal Services				
	Personal Services	1,686.5	1,820.0	-	1,820.0
	Expenditure Category Total:	1,686.5	1,820.0	-	1,820.0
Fund 9	Source				
CR2000	Federal Grants Fund (Non-Appropriated)	362.6	125.0	<u>-</u>	125.0
CR2013	Cotton Research and Protection Council			-	1,695.0
		1,686.5	1,820.0	-	1,820.0
		1,686.5	1,820.0	-	1,820.0
Emplo	yee Related Expenditures				
	Employee Related Expenses	_	702.3	_	702.3
		124.7	-	-	
	Medical Insurance	276.1	-	-	
	Basic Life	0.2	-	-	
	Long-Term Disability (ASRS)	2.2	-	-	
	Dental Insurance	2.0	-	-	
	Workers' Compensation	10.3	-	-	
	Arizona State Retirement System	179.9	-	-	
	Alternate Retirement Contributions – Reemployed Retirees	6.0	-	-	

All dollars are presented in thousands (not FTE)

# **Program Expenditure Schedule**

		FY 2024 Actuals	FY 2025 Expenditure Plan	FY 2026 Funding Issue	FY 2026 Total Request
Progran	n: AHA-10-0 Commodity Development a	nd Promotion			
	Accumulated Sick Leave Fund Charge	6.6	-	<u>-</u>	-
	Expenditure Category Total:	618.4	702.3	-	702.3
	Source propriated Funds				
CR2000	Federal Grants Fund (Non-Appropriated)	134.4	62.3	-	62.3
CR2013	Cotton Research and Protection Council Fund (Non-Appropriated)	483.9	640.0	-	640.0
	Non-Appropriated Funds Total:	618.4	702.3	-	702.3
	Fund Source Total:	618.4	702.3		702.3
Profes	ssional & Outside Services				
	Professional and Outside Services	-	168.8	-	168.8
	Other External Financial Services	0.5	-	-	-
	Attorney General Legal Services	0.1	-	-	-
	External Legal Services	4.3	-	-	-
	Expenditure Category Total:	5.0	168.8	-	168.8
Fund	Source				
Non-App	propriated Funds				
CR2013	Cotton Research and Protection Council Fund (Non-Appropriated)	5.0	168.8	-	168.8
	Non-Appropriated Funds Total:	5.0	168.8	-	168.8
	Fund Source Total:	5.0	168.8		168.8
Travel	In-State				
	Travel In-State	-	18.7	-	18.7
	Mileage - Private Vehicle	1.1	-	-	-
	Lodging	1.5	-	-	-
	Meals with Overnight Stay	0.6		<u> </u>	-
	Expenditure Category Total:	3.2	18.7		18.7
	Source				
	propriated Funds				
CR2000	Federal Grants Fund (Non-Appropriated)	-	9.7	-	9.7
CR2013	Cotton Research and Protection Council Fund (Non-Appropriated)	3.2	9.0	-	9.0

Operating Schedules

Date Printed:

9/3/2024 9:52:44 AM

		FY 2024 Actuals	FY 2025 Expenditure Plan	FY 2026 Funding Issue	FY 2026 Total Request
Prograr	m: AHA-10-0 Commodity Development a	nd Promotion			
	Non-Appropriated Funds Total:	3.2	18.7	-	18.7
	Fund Source Total:	3.2	18.7	-	18.7
Trave	I Out-Of-State				
	Travel Out of State	-	30.0	-	30.0
	Airfare and Other Common Carrier Charges	2.0	-	-	-
	Car Rental Out-of-Country	0.5	-	-	-
	Lodging Out-of-State	7.8	-	-	-
	Meals with Overnight Stay	2.3	-	-	-
	Other Miscellaneous Out-of- State Travel	3.3	-	-	-
	Expenditure Category Total:	15.9	30.0	•	30.0
	Source propriated Funds				
CR2013	Cotton Research and Protection Council Fund (Non-Appropriated)	15.9	30.0	<b>-</b>	30.0
	Non-Appropriated Funds Total:	15.9	30.0	<u> </u>	30.0
	Fund Source Total:	15.9	30.0	-	30.0
Other	Operating Expenditures				
	Other Operating Expenses	-	1,760.8	-	1,760.8
	Risk Management Charges to State Agencies	17.6	-	-	-
	Internal Service Computer Processing, Hosting, Maintenance and Support Costs	0.0	-	-	-
	Other External Computer Processing, Hosting, Maintenance and Support Costs	0.7	-	-	-
	Charges Imposed Related to AFIS.	2.9	-	-	-
	External Telecommunications Charges	13.6	-	-	-
	Electricity	20.8	-	-	-
	Sanitation Waste Disposal	8.6	-	-	-
	Water	1.1	-	-	
	Gas & Fuel Oil for Buildings	8.1	-	-	
	Rental of Land & Buildings	153.3	-	-	
	Miscellaneous Rent	6.9	-	-	
	Repair & Maintenance - Buildings	19.9	-	-	

		FY 2024 Actuals	FY 2025 Expenditure Plan	FY 2026 Funding Issue	FY 2026 Total Request
Progran	n: AHA-10-0 Commodity Development a	nd Promotion			
	Repair & Maintenance - Vehicles	16.7	-	-	-
	Repair & Maintenance - Computer Equipment	0.1	-	-	-
	Repair & Maintenance - Other Equipment	10.5	-	-	-
	Office Supplies	5.2	-	-	-
	Computer Supplies	0.0	-	-	-
	Housekeeping Supplies	0.4	-	-	-
	Automotive and Transportation Fuels	42.6	-	-	-
	Repair & Maintenance Supplies - Neither Automotive Nor Related to Buildings	10.3	-	-	-
	Other Operating Supplies	879.5	-	-	-
	Other Resale Supplies	4.9	-	-	-
	Conference Registration / Attendance Fees	7.0	-	-	-
	Other Education & Training Costs	3.9	-	-	-
	Advertising	1.4	-	-	-
	Postage & Delivery	19.9	-	-	-
	Document Shredding and Destruction Services	0.3	-	-	-
	Awards	0.7	-	-	-
	Dues	5.6	-	-	-
	Other Miscellaneous Operating	(4.3)	-	-	-
	Expenditure Category Total:	1,258.3	1,760.8		1,760.8
	Source propriated Funds				
AH2458	Commodity Promotion Fund (Non- Appropriated)	5.0	5.0	-	5.0
CR2000	Federal Grants Fund (Non-Appropriated)	-	15.5	-	15.5
CR2013	Cotton Research and Protection Council Fund (Non-Appropriated)	1,253.3	1,740.3	-	1,740.3
	Non-Appropriated Funds Total:	1,258.3	1,760.8	-	1,760.8
	Fund Source Total:	1,258.3	1,760.8	-	1,760.8
Capita	al Outlay				
	Capital Outlay	-	500.0	-	500.0
	Buildings & Building Improvements Capital				

All dollars are presented in thousands (not FTE)

# **Program Expenditure Schedule**

		FY 2024 Actuals	FY 2025 Expenditure Plan	FY 2026 Funding Issue	FY 2026 Total Request
Prograr	n: AHA-10-0 Commodity Development a	nd Promotion			
	Construction In Progress Capital Purchase	24.5	-	-	-
	Expenditure Category Total:	53.3	500.0	-	500.0
	Source propriated Funds				
CR2013	Cotton Research and Protection Council Fund (Non-Appropriated)	53.3	500.0	-	500.0
	Non-Appropriated Funds Total:	53.3	500.0	-	500.0
	Fund Source Total:	53.3	500.0	-	500.0
Capita	al Equipment				
	Capital Equipment	-	227.5	_	227.5
	Other Equipment - Capital Purchase	24.2	-	-	-
	Expenditure Category Total:	24.2	227.5	-	227.5
<b>Non-App</b> CR2013	Cotton Research and Protection Council Fund (Non-Appropriated)	24.2	227.5	-	227.5
	Non-Appropriated Funds Total:	24.2	227.5	-	227.5
	Fund Source Total:	24.2	227.5	-	227.5
Non-C	Capital Equipment				
	Non-Capital Resources	-	48.5	-	48.5
	Furniture - Non-Capital Purchase	4.5	-	-	-
	Computer Equipment – Non- Capitalized Purchases	5.4	-	-	-
	Telecommunications Equipment - Non- Capital Purchase	2.6	-	-	-
	Other Equipment - Non- Capital Purchase	1.6	-	-	-
	Purchased or licensed software / website	15.2	<u>-</u> _	<u>-</u> _	-
	Expenditure Category Total:	29.2	48.5	<u> </u>	48.5
	Source propriated Funds				
CR2013	Cotton Research and Protection Council Fund (Non-Appropriated)	29.2	48.5	-	48.5
	Non-Appropriated Funds Total:	29.2	48.5		48.5

Operating Schedules

Date Printed:

9/3/2024 9:52:44 AM

Agency	: Arizona Department of Agr	riculture			
	_	FY 2024 Actuals	FY 2025 Expenditure Plan	FY 2026 Funding Issue	FY 2026 Total Request
Progran	n: AHA-10-0 Commodity Development a	and Promotion			
	Fund Source Total:	29.2	48.5	<u> </u>	48.5
Emplo	yee Retirement Coverage				
Retireme	ent System	FTE	Personal Services	Fund#	
Arizona S	State Retirement System	5.0	125.0	CR2000-N	
Arizona S	State Retirement System	26.5	1,695.0	CR2013-N	
Sub Pro	ogram: AHA-10-1 Commodity Development a	and Promotion			
FTE					
	FTE	30.0	31.5	-	31.5
	Expenditure Category Total:	-	-		-
Fund	Source				
Non-App	propriated Funds				
CR2000	Federal Grants Fund (Non-Appropriated)	6.0	5.0	-	5.0
CR2013	Cotton Research and Protection Council Fund (Non-Appropriated)	24.0	26.5	-	26.5
	Non-Appropriated Funds Total:	30.0	31.5		31.5
	Fund Source Total:	30.0	31.5		31.5
Perso	nal Services				
	Personal Services	1,686.5	1,820.0	-	1,820.0
	Expenditure Category Total:	1,686.5	1,820.0		1,820.0
Fund	Source				
Non-App	propriated Funds				
CR2000	Federal Grants Fund (Non-Appropriated)	362.6	125.0	-	125.0
CR2013	Cotton Research and Protection Council Fund (Non-Appropriated)	1,323.9	1,695.0	-	1,695.0
	Non-Appropriated Funds Total:	1,686.5	1,820.0		1,820.0
	Fund Source Total:	1,686.5	1,820.0	-	1,820.0

Agency	Arizona Department of Ag	griculture			
	_	FY 2024 Actuals	FY 2025 Expenditure Plan	FY 2026 Funding Issue	FY 2026 Total Request
Prograr	m: AHA-10-0 Commodity Development	and Promotion			
Sub Pro	ogram: AHA-10-1 Commodity Development	and Promotion			
Emplo	oyee Related Expenditures				
	Employee Related Expenses	-	702.3	-	702.3
	FICA Taxes	124.7	-	-	-
	Medical Insurance	276.1	-	-	-
	Basic Life	0.2	-	-	-
	Long-Term Disability (ASRS)	2.2	-	-	-
	Dental Insurance	2.0	-	-	-
	Workers' Compensation	10.3	-	-	-
	Arizona State Retirement System	179.9	-	-	-
	Alternate Retirement Contributions – Reemployed Retirees	6.0	-	-	-
	Information Technology Pro Rata Charge	10.3	-	-	-
	Accumulated Sick Leave Fund Charge	6.6	-	-	-
	Expenditure Category Total:	618.4	702.3	-	702.3
Fund	Source				
Non-App	propriated Funds				
CR2000	Federal Grants Fund (Non-Appropriated)	134.4	62.3	-	62.3
CR2013	Cotton Research and Protection Council Fund (Non-Appropriated)	483.9	640.0	-	640.0
	Non-Appropriated Funds Total:	618.4	702.3		702.3
	Fund Source Total:	618.4	702.3	-	702.3

Agency:	Arizona Department of Agri	culture			
		FY 2024 Actuals	FY 2025 Expenditure Plan	FY 2026 Funding Issue	FY 2026 Total Request
Program	: AHA-10-0 Commodity Development a	nd Promotion			
Sub Prog	gram: AHA-10-1 Commodity Development a	nd Promotion			
Profess	sional & Outside Services				
	Professional and Outside Services	-	168.8	-	168.8
	Other External Financial Services	0.5	-	-	-
	Attorney General Legal Services	0.1	-	-	-
	External Legal Services	4.3	-	-	-
	Expenditure Category Total:	5.0	168.8	-	168.8
Fund S	ource				
Non-Appr	opriated Funds				
CR2013	Cotton Research and Protection Council Fund (Non-Appropriated)	5.0	168.8	-	168.8
	Non-Appropriated Funds Total:	5.0	168.8	-	168.8
	Fund Source Total:	5.0	168.8	-	168.8
Travel I	n-State				
	Travel In-State	-	18.7	-	18.7
	Mileage - Private Vehicle	1.1	-	-	-
	Lodging	1.5	-	-	-
	Meals with Overnight Stay	0.6	-	-	-
	Expenditure Category Total:	3.2	18.7		18.7
Fund S					
Non-Appr	opriated Funds				
CR2000	Federal Grants Fund (Non-Appropriated)	-	9.7	-	9.7
CR2013	Cotton Research and Protection Council Fund (Non-Appropriated)	3.2	9.0	-	9.0
	Non-Appropriated Funds Total:	3.2	18.7	-	18.7
	Fund Source Total:	3.2	18.7	-	18.7

		FY 2024 Actuals	FY 2025 Expenditure Plan	FY 2026 Funding Issue	FY 2026 Total Request
Program:	AHA-10-0 Commodity Development a	nd Promotion			
Sub Program	n: AHA-10-1 Commodity Development a	nd Promotion			
Travel Out-	Of-State				
Trav	rel Out of State	_	30.0	_	30.0
Airfa Cha	are and Other Common Carrier rges	2.0	-	-	-
	Rental Out-of-Country	0.5	-	_	-
Lodg	ging Out-of-State	7.8	-	-	-
Mea	ls with Overnight Stay	2.3	-	_	-
Othe	er Miscellaneous Out-of- State Travel	3.3	-	-	-
	Expenditure Category Total:	15.9	30.0	-	30.0
		15.9	30.0	-	30.0
	Non-Appropriated Funds Total:	15.9	30.0	_	30.0
	Fund Source Total:	15.9	30.0	-	30.0
Other Oper	ating Expenditures				
Othe	er Operating Expenses	-	1,760.8	-	1,760.8
	Management Charges to State ncies	17.6	-	-	-
	nal Service Computer Processing, ting, Maintenance and Support Costs	0.0	-	-	
	er External Computer Processing, ting, Maintenance and Support Costs	0.7	-	-	
Cha	rges Imposed Related to AFIS.	2.9	-	-	•
Exte	rnal Telecommunications Charges	13.6	-	-	-
Elec	tricity	20.8	-	-	
San	itation Waste Disposal	8.6	-	-	
Wat	er	1.1	-	-	
	& Fuel Oil for Buildings	8.1	-	-	
Ren	tal of Land & Buildings	153.3	-	-	
Misc	cellaneous Rent	6.9	-	-	
Rep	air & Maintenance - Buildings	19.9	-	-	
	air & Maintenance - Vehicles	16.7			

Agency	Arizona Department of Agri	culture			
		FY 2024 Actuals	FY 2025 Expenditure Plan	FY 2026 Funding Issue	FY 2026 Total Request
Progran	m: AHA-10-0 Commodity Development a	nd Promotion			
Sub Pro	ogram: AHA-10-1 Commodity Development a	nd Promotion			
	Repair & Maintenance - Computer Equipment	0.1	-	-	-
	Repair & Maintenance - Other Equipment	10.5	-	-	-
	Office Supplies	5.2	-	-	-
	Computer Supplies	0.0	-	-	-
	Housekeeping Supplies	0.4	-	-	-
	Automotive and Transportation Fuels	42.6	-	-	-
	Repair & Maintenance Supplies - Neither Automotive Nor Related to Buildings	10.3	-	-	-
	Other Operating Supplies	879.5	-	-	-
	Other Resale Supplies	4.9	-	-	-
	Conference Registration / Attendance Fees	7.0	-	-	-
	Other Education & Training Costs	3.9	-	-	-
	Advertising	1.4	-	-	-
	Postage & Delivery	19.9	-	-	-
	Document Shredding and Destruction Services	0.3	-	-	-
	Awards	0.7	-	-	-
	Dues	5.6	-	-	-
	Other Miscellaneous Operating	(4.3)	-	-	-
	Expenditure Category Total:	1,258.3	1,760.8	-	1,760.8
Fund	Source				
	propriated Funds				
AH2458	Commodity Promotion Fund (Non-Appropriated)	5.0	5.0	-	5.0
CR2000	Federal Grants Fund (Non-Appropriated)	-	15.5	-	15.5
CR2013	Cotton Research and Protection Council Fund (Non-Appropriated)	1,253.3	1,740.3	-	1,740.3
	Non-Appropriated Funds Total:	1,258.3	1,760.8	-	1,760.8
	Fund Source Total:	1,258.3	1,760.8	-	1,760.8

Agency	Arizona Department of Agri	iculture			
		FY 2024 Actuals	FY 2025 Expenditure Plan	FY 2026 Funding Issue	FY 2026 Total Request
Progran	m: AHA-10-0 Commodity Development a	nd Promotion			
Sub Pro	ogram: AHA-10-1 Commodity Development a	nd Promotion			
Capita	al Outlay				
	Capital Outlay	-	500.0	-	500.0
	Buildings & Building Improvements Capital Leases	28.8	-	-	-
	Construction In Progress Capital Purchase	24.5	-	-	-
	Expenditure Category Total:	53.3	500.0	-	500.0
	Source propriated Funds				
CR2013	Cotton Research and Protection Council Fund (Non-Appropriated)	53.3	500.0	-	500.0
	Non-Appropriated Funds Total:	53.3	500.0	-	500.0
	Fund Source Total:	53.3	500.0	-	500.0
Capita	al Equipment				
	Capital Equipment	-	227.5	-	227.5
	Other Equipment - Capital Purchase	24.2	-	-	-
	Expenditure Category Total:	24.2	227.5	-	227.5
Fund	Source				
Non-App	propriated Funds				
CR2013	Cotton Research and Protection Council Fund (Non-Appropriated)	24.2	227.5	-	227.5
	Non-Appropriated Funds Total:	24.2	227.5	-	227.5
	Fund Source Total:	24.2	227.5	-	227.5

Agency	Arizona Department of Agri	culture			
		FY 2024 Actuals	FY 2025 Expenditure Plan	FY 2026 Funding Issue	FY 2026 Total Request
Prograr	m: AHA-10-0 Commodity Development a	nd Promotion			
Sub Pro	ogram: AHA-10-1 Commodity Development a	nd Promotion			
Non-C	Capital Equipment				
	Non-Capital Resources	-	48.5	-	48.5
	Furniture - Non-Capital Purchase	4.5	-	-	-
	Computer Equipment – Non- Capitalized Purchases	5.4	-	-	-
	Telecommunications Equipment - Non- Capital Purchase	2.6	-	-	-
	Other Equipment - Non- Capital Purchase	1.6	-	-	-
	Purchased or licensed software / website	15.2	-	-	-
	Expenditure Category Total:	29.2	48.5	-	48.5
Fund	Source				
Non-App	propriated Funds				
CR2013	Cotton Research and Protection Council Fund (Non-Appropriated)	29.2	48.5	-	48.5
	Non-Appropriated Funds Total:	29.2	48.5	-	48.5
	Fund Source Total:	29.2	48.5	-	48.5

### Employee Retirement Coverage

Retirement System	FTE	Personal Services	Fund#
Arizona State Retirement System	5.0	5.0	CR2000-N
Arizona State Retirement System	26.5	26.5	CR2013-N

Agency	Arizona Department of Agri	culture			
		FY 2024 Actuals	FY 2025 Expenditure Plan	FY 2026 Funding Issue	FY 2026 Total Request
Progran	m: AHA-11-0 Weights and Measures				
FTE					
	FTE	28.2	28.2	-	28.2
	Expenditure Category Total:	-		_	
Fund					
	Source riated Funds				
		44.0	44.0		11.0
AA1000 AH2226	General Fund (Appropriated)	11.0 17.2	11.0 17.2	-	11.0 17.2
AUZZZ0	Air Quality Fund (Appropriated)  Appropriated Funds Total:	28.2	28.2	<u>-</u>	28.2
	Fund Source Total:	28.2	28.2		28.2
	Tund Source Total.	20.2	20.2		20.2
Perso	nal Services				
	Personal Services	1,247.9	1,407.3	-	1,407.3
	Expenditure Category Total:	1,247.9	1,407.3	-	1,407.3
Eund	Source				
	riated Funds				
AA1000	General Fund (Appropriated)	502.0	622.1	_	622.1
AH2226	Air Quality Fund (Appropriated)	745.9	785.2	_	785.2
	Appropriated Funds Total:	1,247.9	1,407.3		1,407.3
Non-App	propriated Funds	-,			-,
AH2050	Pest Management Trust Fund (Non-Appropriated)	-	-	-	-
	Non-Appropriated Funds Total:	-	-	-	
	Fund Source Total:	1,247.9	1,407.3	-	1,407.3
Emplo	oyee Related Expenditures				
-	Employee Related Expenses	_	669.5	-	669.5
	FICA Taxes	90.7	<del>-</del>	-	
	Medical Insurance	287.6	-	-	-
	Basic Life	0.2	-	-	
	Long-Term Disability (ASRS)	1.8	-	-	
	Dental Insurance	2.3	-	-	
	Workers' Compensation	8.8	-	-	
	Arizona State Retirement System	146.4	-	-	
	Personnel Board Pro-Rata Charges	10.7	-	-	

Date Printed: 9/3/2024 9:52:44 AM

All dollars are presented in thousands (not FTE)

# **Program Expenditure Schedule**

		FY 2024 Actuals	FY 2025 Expenditure Plan	FY 2026 Funding Issue	FY 2026 Total Request
Progran	m: AHA-11-0 Weights and Measures				
	Information Technology Pro Rata Charge	7.6	-	-	-
	Accumulated Sick Leave Fund Charge	5.0	-	-	-
	Expenditure Category Total:	561.1	669.5	-	669.5
Fund	Source				
Appropr	riated Funds				
AA1000	General Fund (Appropriated)	221.5	311.0	-	311.0
AH2226	Air Quality Fund (Appropriated)	339.6	358.5	-	358.5
	Appropriated Funds Total:	561.1	669.5	-	669.5
	Fund Source Total:	561.1	669.5	-	669.5
Profes	ssional & Outside Services				
	Professional and Outside Services	-	275.3	-	275.3
	Other Medical Services	0.0	-	-	-
	Other Professional & Outside Services	189.8	<u>-</u>	<u>-</u>	-
	Expenditure Category Total:	189.8	275.3		275.3
Fund	Source				
Appropr	riated Funds				
AA1000	General Fund (Appropriated)	29.7	-	-	-
AH2226	Air Quality Fund (Appropriated)	160.2	275.3	-	275.3
	Appropriated Funds Total:	189.8	275.3	-	275.3
	Fund Source Total:	189.8	275.3	-	275.3
Trave	l In-State				
	Travel In-State	-	280.6	-	280.6
	Mileage - Private Vehicle	0.1	-	-	-
	Motor Pool Charges	250.9	-	-	-
	Lodging	3.5	-	-	-
	Meals with Overnight Stay	1.4	-	-	-
	Meals without Overnight Stay	0.1			
	Expenditure Category Total:	255.9	280.6	-	280.6
	Source				
Appropr	riated Funds				
AA1000	General Fund (Appropriated)	130.4	280.6	-	280.6

Operating Schedules

Date Printed:

9/3/2024 9:52:44 AM

Agency:	Arizona Department of Agri	culture			
		FY 2024 Actuals	FY 2025 Expenditure Plan	FY 2026 Funding Issue	FY 2026 Total Request
Program:	AHA-11-0 Weights and Measures				
AH2226 Air Qı	uality Fund (Appropriated)	125.5	-	-	-
	Appropriated Funds Total:	255.9	280.6	-	280.6
	Fund Source Total:	255.9	280.6	-	280.6
Travel Out-C	)f-State				
Trave	l Out of State	-	22.8	_	22.8
Airfar Charg	e and Other Common Carrier ges	5.2	-	-	-
Car R	lental Out-of-State	0.2	-	-	-
Lodgi	ng Out-of-State	5.8	-	-	-
Meals	s with Overnight Stay	2.1	-	-	-
Other	Miscellaneous Out-of- State Travel	1.0	<u> </u>	<u> </u>	-
	Expenditure Category Total:	14.2	22.8		22.8
Fund Source					
Appropriated F					
AH2226 Air Qı	uality Fund (Appropriated)	14.2	22.8	<u> </u>	22.8
	Appropriated Funds Total:  Fund Source Total:	14.2	22.8	<u> </u>	22.8
<u> </u>	Tuliu Source Total.	14.2	22.0		22.0
Other Opera	ting Expenditures				
Other	Operating Expenses	-	209.9	-	209.9
Risk I Agen	Management Charges to State cies	8.9	-	-	-
	al Service Computer Processing, ng, Maintenance and Support Costs	3.7	-	-	-
	nal Programming and System opment Costs	11.6	-	-	-
Charç	ges Imposed Related to AFIS.	3.0	-	-	-
Exter	nal Telecommunications Charges	29.3	-	-	-
	icate of Participation (COP) Building Charges to State Agencies	9.2	-	-	-
	al of Land & Buildings	100.5	-	-	-
Repa	ir & Maintenance - Vehicles	15.9	-	-	-
	ir & Maintenance - Other Equipment	13.8	-	-	-
Unifo		6.8	-	-	-
Secui	rity Supplies	0.2	-	-	-

All dollars are presented in thousands (not FTE)

# **Program Expenditure Schedule**

Agency	: Arizona Department of Agri	iculture			
		FY 2024 Actuals	FY 2025 Expenditure Plan	FY 2026 Funding Issue	FY 2026 Total Request
Progran	n: AHA-11-0 Weights and Measures				
	Office Supplies	1.4	-	-	-
	Computer Supplies	0.2	-	-	_
	Housekeeping Supplies	0.2	-	-	-
	Medical and Dental Supplies	0.0	-	-	-
	Other Operating Supplies	13.8	-	-	-
	Conference Registration / Attendance Fees	3.1	-	-	-
	External Printing	3.3	-	-	-
	Postage & Delivery	5.8	-	-	-
	Awards	0.1	-	-	-
	Dues	1.2	-	-	-
	Books, Subscriptions & Publications	3.1	-	-	-
	Other Miscellaneous Operating	0.7	<u>-</u>	<u> </u>	-
	Expenditure Category Total:	235.6	209.9	<u> </u>	209.9
	Source iated Funds  General Fund (Appropriated)	46.3	39.5	-	39.5
AH2226	Air Quality Fund (Appropriated)	189.4	170.4	_	170.4
	Appropriated Funds Total:	235.6	209.9		209.9
	Fund Source Total:	235.6	209.9		209.9
Canita	al Equipment				
- Gupito			20.0		20.0
	Capital Equipment	<del>-</del>	30.0 30.0	<del>-</del> -	30.0 30.0
	Expenditure Category Total:	<u> </u>	30.0	<u> </u>	30.0
	Source				
	iated Funds				
AA1000	General Fund (Appropriated)	<del>-</del>	30.0	<del>-</del> -	30.0
	Appropriated Funds Total:		30.0		30.0
	Fund Source Total:		30.0	<u> </u>	30.0
Non-C	apital Equipment				
	Non-Capital Resources	-	41.1	-	41.1
	Computer Equipment – Non- Capitalized Purchases	5.3	-	-	-
	Other Equipment - Non- Capital Purchase	6.0	-	-	-

Operating Schedules

Date Printed:

9/3/2024 9:52:44 AM

Agency: Arizona Department of Agr	riculture			
	FY 2024 Actuals	FY 2025 Expenditure Plan	FY 2026 Funding Issue	FY 2026 Total Request
Program: AHA-11-0 Weights and Measures				
Expenditure Category Total:	11.3	41.1	-	41.1
Fund Source				
Appropriated Funds				
AA1000 General Fund (Appropriated)	2.7	37.6	-	37.6
AH2226 Air Quality Fund (Appropriated)	8.5	3.5	-	3.5
Appropriated Funds Total:	11.3	41.1		41.1
Fund Source Total:	11.3	41.1		41.1
Employee Retirement Coverage				
Retirement System	FTE	Personal Services	Fund#	
Arizona State Retirement System	11.0	622.1	AA1000-A	
Arizona State Retirement System	17.2	785.2	AH2226-A	
Sub Program: AHA-11-1 Weights and Measures				
FTE				
FTE	28.2	28.2	-	28.2
Expenditure Category Total:	-	-	-	-
Fund Source				
Appropriated Funds				
AA1000 General Fund (Appropriated)	11.0	11.0	-	11.0
AH2226 Air Quality Fund (Appropriated)	17.2	17.2		17.2
Appropriated Funds Total:	28.2	28.2		28.2

28.2

28.2

**Fund Source Total:** 

28.2

Agency	Arizona Department of Agri	culture			
		FY 2024 Actuals	FY 2025 Expenditure Plan	FY 2026 Funding Issue	FY 2026 Total Request
Prograr	m: AHA-11-0 Weights and Measures				
Sub Pro	ogram: AHA-11-1 Weights and Measures				
Perso	nal Services				
	Personal Services	1,247.9	1,407.3	-	1,407.3
	Expenditure Category Total:	1,247.9	1,407.3	-	1,407.3
Fund	Source				
Appropr	iated Funds				
AA1000	General Fund (Appropriated)	502.0	622.1	-	622.1
AH2226	Air Quality Fund (Appropriated)	745.9	785.2	-	785.2
Non-App	Appropriated Funds Total:	1,247.9	1,407.3	-	1,407.3
AH2050	Pest Management Trust Fund (Non-Appropriated)	-	-	-	-
	Non-Appropriated Funds Total:	-	-	-	-
	Fund Source Total:	1,247.9	1,407.3	-	1,407.3

		FY 2024 Actuals	FY 2025 Expenditure Plan	FY 2026 Funding Issue	FY 2026 Total Request
Progran	m: AHA-11-0 Weights and Measures				
Sub Pro	ogram: AHA-11-1 Weights and Measures				
Emplo	oyee Related Expenditures				
	Employee Related Expenses	-	669.5	-	669.5
	FICA Taxes	90.7	-	-	-
	Medical Insurance	287.6	-	-	-
	Basic Life	0.2	-	-	-
	Long-Term Disability (ASRS)	1.8	-	-	-
	Dental Insurance	2.3	-	-	-
	Workers' Compensation	8.8	-	-	-
	Arizona State Retirement System	146.4	-	-	-
	Personnel Board Pro-Rata Charges	10.7	-	-	-
	Information Technology Pro Rata Charge	7.6	-	-	-
	Accumulated Sick Leave Fund Charge	5.0	<u> </u>		-
	Expenditure Category Total:	561.1	669.5	<u> </u>	669.5
	Source				
Appropr	riated Funds				
AA1000	General Fund (Appropriated)	221.5	311.0	-	311.0
AH2226	Air Quality Fund (Appropriated)	339.6	358.5	<u> </u>	358.5
	Appropriated Funds Total:	561.1	669.5	<u> </u>	669.5
	Fund Source Total:	561.1	669.5		669.5
Profes	ssional & Outside Services				
	Professional and Outside Services	-	275.3	_	275.3
	Other Medical Services	0.0	-	-	_
	Other Professional & Outside Services	189.8	-	-	_
	Expenditure Category Total:	189.8	275.3	-	275.3
Fund	Source				
Appropr	riated Funds				
AA1000	General Fund (Appropriated)	29.7	-	-	-
AH2226	Air Quality Fund (Appropriated)	160.2	275.3	-	275.3
	Appropriated Funds Total:	189.8	275.3	-	275.3
	Fund Source Total:	189.8	275.3		275.3

All dollars are presented in thousands (not FTE)

# **Program Expenditure Schedule**

	FY 2024 Actuals	FY 2025 Expenditure Plan	FY 2026 Funding Issue	FY 2026 Tota Reques
Program: AHA-11-0 Weights and Measures				
Sub Program: AHA-11-1 Weights and Measures				
Travel In-State				
Travel In-State	-	280.6	-	280.6
Mileage - Private Vehicle	0.1	-	-	
Motor Pool Charges	250.9	-	-	
Lodging	3.5	-	-	
Meals with Overnight Stay	1.4	-	-	
Meals without Overnight Stay	0.1	-	-	
Expenditure Category Total:	255.9	280.6	-	280.
Fund Source				
Appropriated Funds				
AA1000 General Fund (Appropriated)	130.4	280.6	-	280.
AH2226 Air Quality Fund (Appropriated)	125.5	-	-	
Appropriated Funds Total:	255.9	280.6	-	280.0
Fund Source Total:	255.9	280.6	-	280.0
Travel Out-Of-State				
Travel Out of State	-	22.8	-	22.
Airfare and Other Common Carrier Charges	5.2	-	-	
Car Rental Out-of-State	0.2	-	-	
Lodging Out-of-State	5.8	-	-	
Meals with Overnight Stay	2.1	-	-	
Other Miscellaneous Out-of- State Travel	1.0	-		
Expenditure Category Total:	14.2	22.8	<u> </u>	22.
Fund Source				
Appropriated Funds				
AH2226 Air Quality Fund (Appropriated)	14.2	22.8	-	22.
Appropriated Funds Total:	14.2	22.8	-	22.8
Fund Source Total:	14.2	22.8	-	22.
Other Operating Expenditures				
. •				

**Operating Schedules** 

Date Printed:

9/3/2024 9:52:44 AM

Agency	Arizona Department of Agri	culture			
		FY 2024 Actuals	FY 2025 Expenditure Plan	FY 2026 Funding Issue	FY 2026 Total Request
Prograr	m: AHA-11-0 Weights and Measures				
Sub Pro	ogram: AHA-11-1 Weights and Measures				
	Risk Management Charges to State Agencies	8.9	-	-	
	Internal Service Computer Processing, Hosting, Maintenance and Support Costs	3.7	-	-	
	External Programming and System Development Costs	11.6	-	-	
	Charges Imposed Related to AFIS.	3.0	-	-	
	External Telecommunications Charges	29.3	-	-	
	Certificate of Participation (COP) Building Rent Charges to State Agencies	9.2	-	-	
	Rental of Land & Buildings	100.5	-	-	
	Repair & Maintenance - Vehicles	15.9	-	-	
	Repair & Maintenance - Other Equipment	13.8	-	-	
	Uniforms	6.8	-	-	
	Security Supplies	0.2	-	-	
	Office Supplies	1.4	-	-	
	Computer Supplies	0.2	-	-	
	Housekeeping Supplies	0.2	-	-	
	Medical and Dental Supplies	0.0	-	-	
	Other Operating Supplies	13.8	-	-	
	Conference Registration / Attendance Fees	3.1	-	-	
	External Printing	3.3	-	-	
	Postage & Delivery	5.8	-	-	
	Awards	0.1	-	-	
	Dues	1.2	-	-	
	Books, Subscriptions & Publications	3.1	-	-	
	Other Miscellaneous Operating	0.7			
	Expenditure Category Total:	235.6	209.9	<u> </u>	209.
Fund	Source				
Appropr	riated Funds				
AA1000	General Fund (Appropriated)	46.3	39.5	-	39.
AH2226	Air Quality Fund (Appropriated)	189.4	170.4		170.
	Appropriated Funds Total:	235.6	209.9	-	209.
	Fund Source Total:	235.6	209.9	-	209.

Agency: Arizo	ona Department of Agri	culture			
		FY 2024 Actuals	FY 2025 Expenditure Plan	FY 2026 Funding Issue	FY 2026 Total Request
Program: AHA-11-0 Weig	hts and Measures				
Sub Program: AHA-11-1 Weig	hts and Measures				
Capital Equipment					
Capital Equipment	-	-	30.0	-	30.0
Expend	iture Category Total:	-	30.0	-	30.0
Fund Source Appropriated Funds					
AA1000 General Fund (Appropriat	ted)	_	30.0	-	30.0
,	priated Funds Total:	-	30.0	-	30.0
	Fund Source Total:	-	30.0	-	30.0
Non-Capital Equipment					
Non-Capital Resources	_	-	41.1	-	41.1
Computer Equipment – N Purchases	on- Capitalized	5.3	-	-	-
Other Equipment - Non- 0	Capital Purchase	6.0	-	<u>-</u>	-
Expend	iture Category Total:	11.3	41.1	<u> </u>	41.1
Fund Source					
Appropriated Funds					
AA1000 General Fund (Appropriate	ted)	2.7	37.6	-	37.6
AH2226 Air Quality Fund (Appropr	riated)	8.5	3.5	<u> </u>	3.5
Appro	priated Funds Total:	11.3	41.1	-	41.1
	Fund Source Total:	11.3	41.1	<u> </u>	41.1

### **Employee Retirement Coverage**

Retirement System	FTE	11.0 11.0 AA10	Fund#	Fund#		
Arizona State Retirement System	11.0	11.0	AA1000-A			
Arizona State Retirement System	17.2	17.2	AH2226-A			

	FY 2024 Actuals	FY 2025 Expenditure Plan	FY 2026 Funding Issue	FY 2026 Total Request
Program: AHA-12-0 Pest Management				
FTE				
FTE	19.5	19.5		19.5
Expenditure Category Total:	19.5	19.5	<del></del>	19.0
Experientare dategory rotal.				
Fund Source				
Non-Appropriated Funds				
AH2050 Pest Management Trust Fund (Non- Appropriated)	19.5	19.5	-	19.
Non-Appropriated Funds Total:	19.5	19.5	-	19.
Fund Source Total:	19.5	19.5	<u> </u>	19.
Personal Services				
Personal Services	813.1	950.0	_	950.
Expenditure Category Total:	813.1	950.0		950.
Non-Appropriated Funds  AH2050 Pest Management Trust Fund (Non-Appropriated)	813.1	950.0	-	950.
Non-Appropriated Funds Total:	813.1	950.0		950.
Fund Source Total:	813.1	950.0	-	950.
Employee Related Expenditures				
Employee Related Expenses	-	360.0	-	360.
FICA Taxes	59.2	-	-	
Medical Insurance	155.3	-	-	
Basic Life	0.1	-	-	
Long-Term Disability (ASRS)	1.2	-	-	
Dental Insurance	1.2	-	-	
Workers' Compensation	5.7	-	-	
Arizona State Retirement System	96.9	-	-	
Personnel Board Pro-Rata Charges	7.0	-	-	
reisonnei board Pro-Rata Charges				
Information Technology Pro Rata Charge	5.0	-	-	
-	5.0 3.3	- -	- -	

**Fund Source** 

Agency: Arizona Department of Agriculture							
		FY 2024 Actuals	FY 2025 Expenditure Plan	FY 2026 Funding Issue	FY 2026 Total Request		
Progran	m: AHA-12-0 Pest Management						
Non-App	propriated Funds						
AH2050	Pest Management Trust Fund (Non- Appropriated)	334.8	360.0	-	360.0		
	Non-Appropriated Funds Total:	334.8	360.0	-	360.0		
	Fund Source Total:	334.8	360.0	-	360.0		
Profes	ssional & Outside Services						
	Professional and Outside Services	-	40.0	-	40.0		
	Expenditure Category Total:	-	40.0	-	40.0		
	Source propriated Funds						
AH2050	Pest Management Trust Fund (Non- Appropriated)	-	40.0	-	40.0		
	Non-Appropriated Funds Total:	-	40.0	-	40.0		
	Fund Source Total:	<u> </u>	40.0	<u> </u>	40.0		
Trave	l In-State						
	Travel In-State	-	60.0	-	60.0		
	Motor Pool Charges	62.3	-	-	-		
	Lodging	0.5	-	-	-		
	Meals with Overnight Stay	0.2	-	-	-		
	Meals without Overnight Stay	0.1	<u> </u>	<u> </u>	<del>-</del>		
	Expenditure Category Total:	63.0	60.0	<u> </u>	60.0		
	Source riated Funds						
<b>АРРГОРГ</b> АН2000							
AI IZUUU	Federal Grants Fund (Appropriated)  Appropriated Funds Total:	<u> </u>	<u> </u>	<u> </u>	-		
Non-App	propriated Funds	<u> </u>					
AH2000	Federal Grants Fund (Non-Appropriated)	30.0	20.0	-	20.0		
AH2050	Pest Management Trust Fund (Non- Appropriated)	33.0	40.0	<u>-</u>	40.0		
	Non-Appropriated Funds Total:	63.0	60.0	-	60.0		
	Fund Source Total:	63.0	60.0	-	60.0		

Agency	: Arizona Department of Agri	FY 2024	FY 2025 Expenditure	FY 2026 Funding	FY 2026 Total
		Actuals	Plan	Issue	Request
Progran	m: AHA-12-0 Pest Management				
Travel	l Out-Of-State				
	Travel Out of State	_	3.0	_	3.0
	Airfare and Other Common Carrier Charges	1.4	-	-	
	Lodging Out-of-State	3.2	-	-	
	Meals with Overnight Stay	0.5	-	-	
	Other Miscellaneous Out-of- State Travel	0.3	-	-	
	Expenditure Category Total:	5.3	3.0	-	3.0
Fund	Source				
Non-App	propriated Funds				
AH2000	Federal Grants Fund (Non-Appropriated)	2.6	-	-	
AH2050	Pest Management Trust Fund (Non- Appropriated)	2.7	3.0	-	3.0
	Non-Appropriated Funds Total:	5.3	3.0	-	3.0
	Fund Source Total:	5.3	3.0	-	3.0
Other	Operating Expenditures				
	Other Operating Expenses	-	110.9	-	110.9
	Risk Management Charges to State Agencies	6.7	-	-	
	Internal Service Computer Processing, Hosting, Maintenance and Support Costs	3.4	-	-	
	External Programming and System Development Costs	11.4	-	-	
	Charges Imposed Related to AFIS.	0.8	-	-	
	External Telecommunications Charges	15.4	-	-	
	Certificate of Participation (COP) Building Rent Charges to State Agencies	57.8	-	-	
	Repair & Maintenance - Other Equipment	4.9	-	-	
	Uniforms	3.5	-	-	
	Office Supplies	4.0	-	-	
	Computer Supplies	1.3	-	-	
	Other Operating Supplies	0.3	-	-	
	Conference Registration / Attendance Fees	1.4	-	-	
	External Printing	2.1	-	-	
	Postage & Delivery	4.7	-	-	

gency:	Arizona Department of Agr	iculture			
		FY 2024 Actuals	FY 2025 Expenditure Plan	FY 2026 Funding Issue	FY 2026 Total Request
rogram	: AHA-12-0 Pest Management				
	Expenditure Category Total:	117.7	110.9		110.9
Fund S	ource				
lon-Appr	opriated Funds				
H2000	Federal Grants Fund (Non-Appropriated)	22.5	13.9	-	13.9
	Pest Management Trust Fund (Non- Appropriated)	95.3	97.0	-	97.0
	Non-Appropriated Funds Total:	117.7	110.9	-	110.9
	Fund Source Total:	117.7	110.9		110.9
Non-Ca	pital Equipment				
	Non-Capital Resources	-	10.0	-	10.0
	Computer Equipment – Non- Capitalized Purchases	7.6	-	-	-
	Other Equipment - Non- Capital Purchase	2.7	-		-
	Expenditure Category Total:	10.3	10.0		10.0
Fund S					
H2050	opriated Funds Pest Management Trust Fund (Non- Appropriated)	10.3	10.0	-	10.0
	Non-Appropriated Funds Total:	10.3	10.0		10.0
	Fund Source Total:	10.3	10.0		10.0
⊨mploy	ree Retirement Coverage				
Retiremen	nt System	FTE	Personal Services	Fund#	
rizona St	ate Retirement System	19.5	950.0	AH2050-N	
	gram: AHA-12-1 Pest Management				

Agency	Arizona Department of Agr	iculture			
		FY 2024 Actuals	FY 2025 Expenditure Plan	FY 2026 Funding Issue	FY 2026 Total Request
Prograi	m: AHA-12-0 Pest Management				
Sub Pro	ogram: AHA-12-1 Pest Management				
FTE					
	FTE	19.5	19.5	-	19.5
	Expenditure Category Total:			-	-
Fund	Source				
Non-Ap	propriated Funds				
AH2050	Pest Management Trust Fund (Non- Appropriated)	19.5	19.5	-	19.5
	Non-Appropriated Funds Total:	19.5	19.5	-	19.5
	Fund Source Total:	19.5	19.5	-	19.5
Perso	onal Services				
	Personal Services	813.1	950.0	-	950.0
	Expenditure Category Total:	813.1	950.0		950.0
Fund	Source				
Non-App	propriated Funds				
AH2050	Pest Management Trust Fund (Non- Appropriated)	813.1	950.0	-	950.0
	Non-Appropriated Funds Total:	813.1	950.0	-	950.0
	Fund Source Total:	813.1	950.0	-	950.0

		FY 2024 Actuals	FY 2025 Expenditure Plan	FY 2026 Funding Issue	FY 2026 Total Request
Prograi	m: AHA-12-0 Pest Management				
Sub Pro	ogram: AHA-12-1 Pest Management				
Emplo	oyee Related Expenditures				
	Employee Related Expenses	-	360.0	-	360.0
	FICA Taxes	59.2	-	-	-
	Medical Insurance	155.3	-	-	-
	Basic Life	0.1	-	-	-
	Long-Term Disability (ASRS)	1.2	-	-	-
	Dental Insurance	1.2	-	-	-
	Workers' Compensation	5.7	-	-	-
	Arizona State Retirement System	96.9	-	-	-
	Personnel Board Pro-Rata Charges	7.0	-	-	-
	Information Technology Pro Rata Charge	5.0	-	-	-
	Accumulated Sick Leave Fund Charge	3.3	-	-	-
	Expenditure Category Total:	334.8	360.0	-	360.0
Fund	Source				
Non-App	propriated Funds				
AH2050	Pest Management Trust Fund (Non- Appropriated)	334.8	360.0	-	360.0
	Non-Appropriated Funds Total:	334.8	360.0	-	360.0
	Fund Source Total:	334.8	360.0	-	360.0
Profes	ssional & Outside Services				
	Professional and Outside Services	_	40.0	-	40.0
	Expenditure Category Total:	-	40.0	-	40.0
	Source propriated Funds				
AH2050	Pest Management Trust Fund (Non- Appropriated)	<u>-</u>	40.0	<u>-</u>	40.0
	Non-Appropriated Funds Total:	<u> </u>	40.0	-	40.0
	Fund Source Total:	-	40.0	<u> </u>	40.0

Agency:	Arizona Department of Agriculture						
		FY 2024 Actuals	FY 2025 Expenditure Plan	FY 2026 Funding Issue	FY 2026 Total Request		
Program: AHA-12-0	Pest Management						
Sub Program: AHA-12-1	Pest Management						
Travel In-State							
Travel In-State		-	60.0	_	60.0		
Motor Pool Charge	s	62.3	-	-	-		
Lodging		0.5	-	-	-		
Meals with Overnig	ht Stay	0.2	-	-	-		
Meals without Over	night Stay	0.1	-	-	-		
Ex	cpenditure Category Total:	63.0	60.0	-	60.0		
Fund Source Appropriated Funds							
AH2000 Federal Grants Fur	nd (Appropriated)	-	-	-	-		
Non-Appropriated Funds	Appropriated Funds Total:	-	-	-	-		
AH2000 Federal Grants Fur	nd (Non-Appropriated)	30.0	20.0	-	20.0		
AH2050 Pest Management Appropriated)	Trust Fund (Non-	33.0	40.0	-	40.0		
Non-	Appropriated Funds Total:	63.0	60.0	-	60.0		
	Fund Source Total:	63.0	60.0	-	60.0		

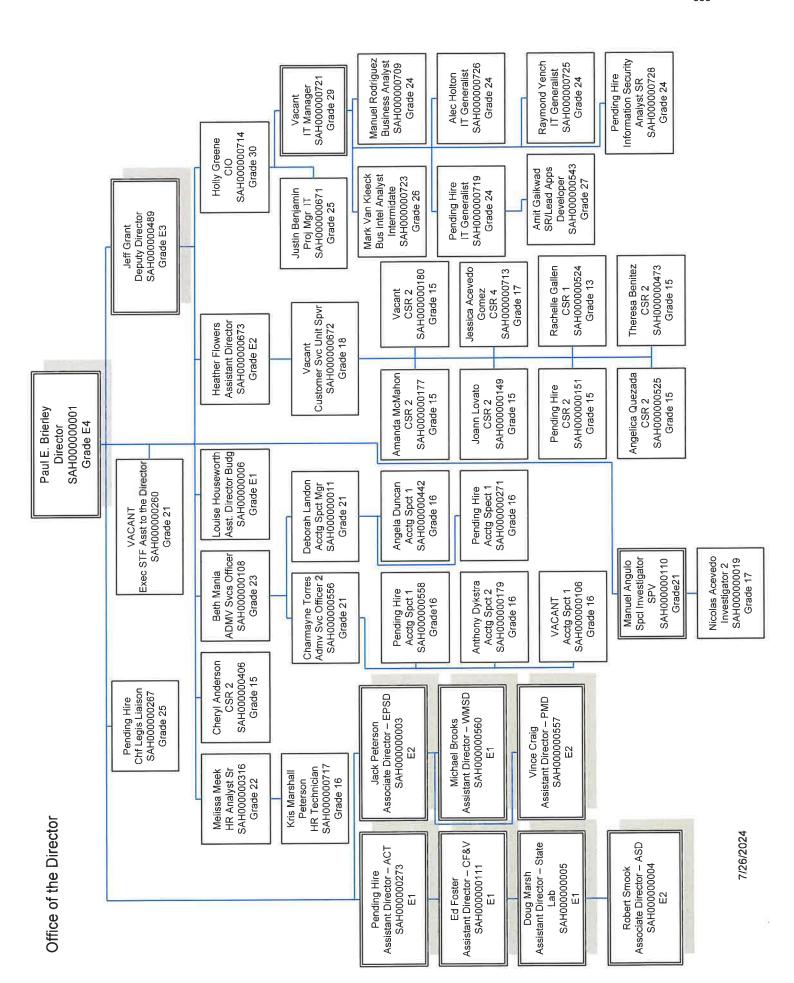
Agency	Arizona Department of Agr	iculture			
		FY 2024 Actuals	FY 2025 Expenditure Plan	FY 2026 Funding Issue	FY 2026 Total Request
Progran	m: AHA-12-0 Pest Management				
Sub Pro	ogram: AHA-12-1 Pest Management				
Trave	l Out-Of-State				
	Travel Out of State	-	3.0	-	3.0
	Airfare and Other Common Carrier Charges	1.4	-	-	-
	Lodging Out-of-State	3.2	-	-	-
	Meals with Overnight Stay	0.5	-	-	-
	Other Miscellaneous Out-of- State Travel	0.3	-	-	-
	Expenditure Category Total:	5.3	3.0	-	3.0
	Source propriated Funds				
AH2000	Federal Grants Fund (Non-Appropriated)	2.6	-	-	-
AH2050	Pest Management Trust Fund (Non- Appropriated)	2.7	3.0	-	3.0
	Non-Appropriated Funds Total:	5.3	3.0	-	3.0
	Fund Source Total:	5.3	3.0	-	3.0

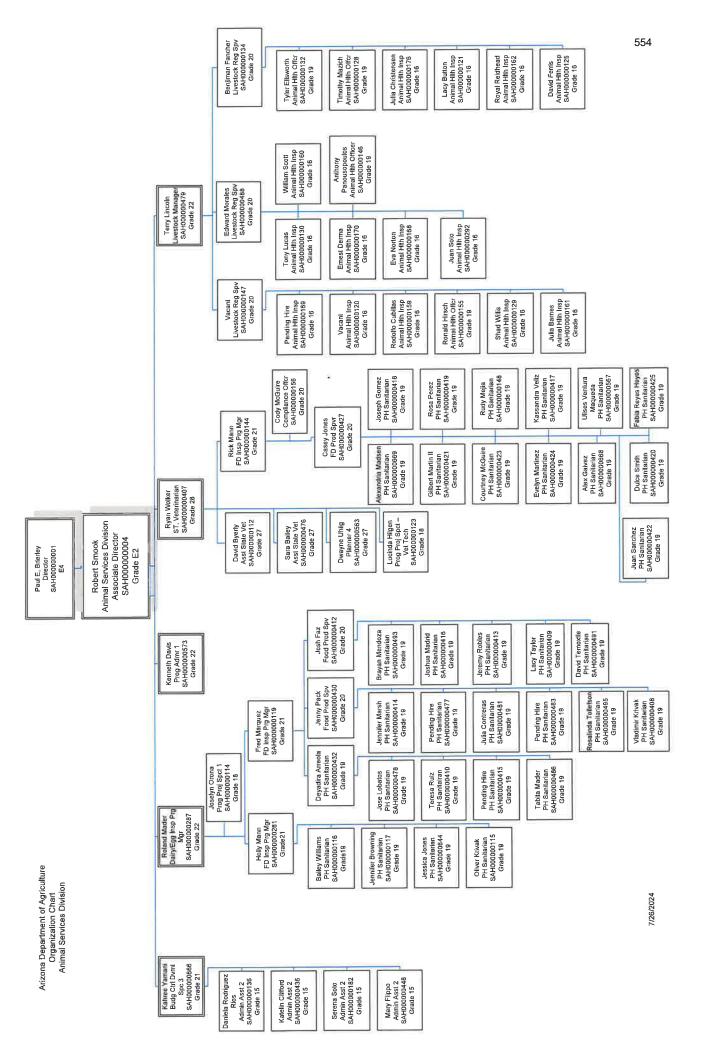
Agency	: Arizona Department of Agri	culture			
		FY 2024 Actuals	FY 2025 Expenditure Plan	FY 2026 Funding Issue	FY 2026 Total Request
Prograr	n: AHA-12-0 Pest Management				
Sub Pro	ogram: AHA-12-1 Pest Management				
Other	Operating Expenditures				
	Other Operating Expenses	-	110.9	-	110.9
	Risk Management Charges to State Agencies	6.7	-	-	-
	Internal Service Computer Processing, Hosting, Maintenance and Support Costs	3.4	-	-	-
	External Programming and System Development Costs	11.4	-	-	
	Charges Imposed Related to AFIS.	0.8	-	-	
	External Telecommunications Charges	15.4	-	-	
	Certificate of Participation (COP) Building Rent Charges to State Agencies	57.8	-	-	
	Repair & Maintenance - Other Equipment	4.9	-	-	
	Uniforms	3.5	-	-	
	Office Supplies	4.0	-	-	
	Computer Supplies	1.3	-	-	
	Other Operating Supplies	0.3	-	-	
	Conference Registration / Attendance Fees	1.4	-	-	
	External Printing	2.1	-	-	
	Postage & Delivery	4.7	-	-	
	Expenditure Category Total:	117.7	110.9	-	110.9
Fund	Source				
Non-App	propriated Funds				
AH2000	Federal Grants Fund (Non-Appropriated)	22.5	13.9	-	13.9
AH2050	Pest Management Trust Fund (Non-Appropriated)	95.3	97.0	-	97.0
	Non-Appropriated Funds Total:	117.7	110.9	-	110.9
	Fund Source Total:	117.7	110.9	-	110.9

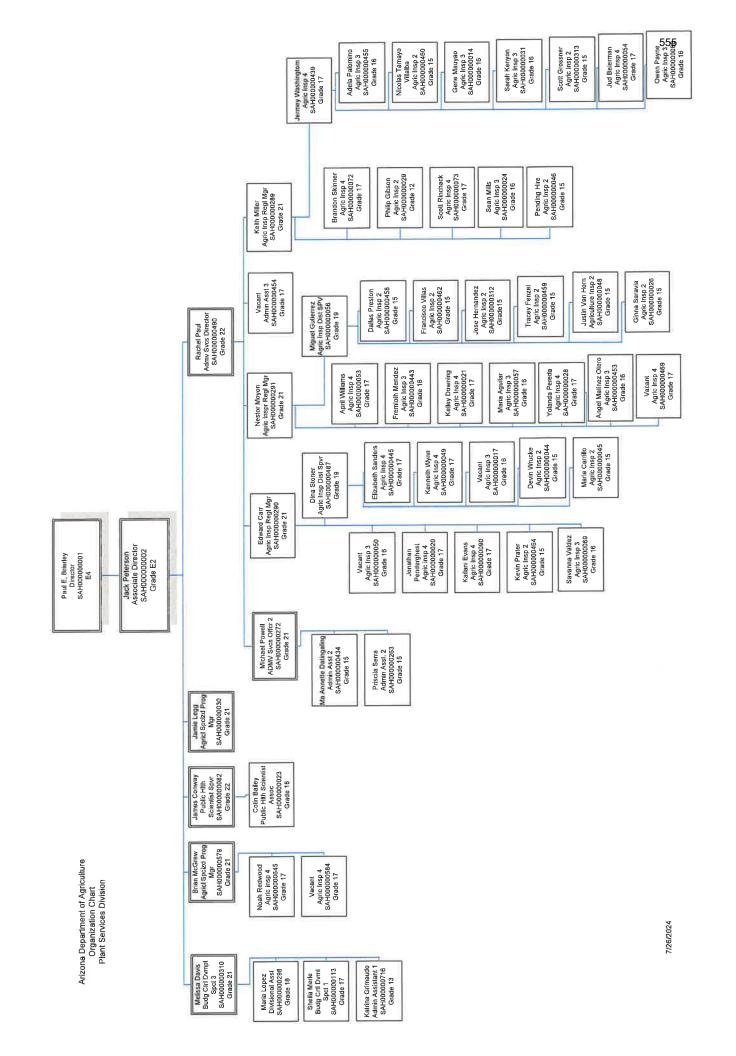
Agency: Arizona Department of Ag	griculture			
	FY 2024 Actuals	FY 2025 Expenditure Plan	FY 2026 Funding Issue	FY 2026 Total Request
Program: AHA-12-0 Pest Management				
Sub Program: AHA-12-1 Pest Management				
Non-Capital Equipment				
Non-Capital Resources	-	10.0	-	10.0
Computer Equipment – Non- Capitalized Purchases	7.6	-	-	-
Other Equipment - Non- Capital Purchase	2.7	-	-	-
Expenditure Category Total:	10.3	10.0		10.0
Fund Source				
Non-Appropriated Funds				
AH2050 Pest Management Trust Fund (Non-Appropriated)	10.3	10.0	-	10.0
Non-Appropriated Funds Total:	10.3	10.0	-	10.0
Fund Source Total:	10.3	10.0		10.0
Employee Retirement Coverage				
Retirement System	FTE	Personal Services	Fund#	
Arizona State Retirement System	19.5	19.5	AH2050-N	

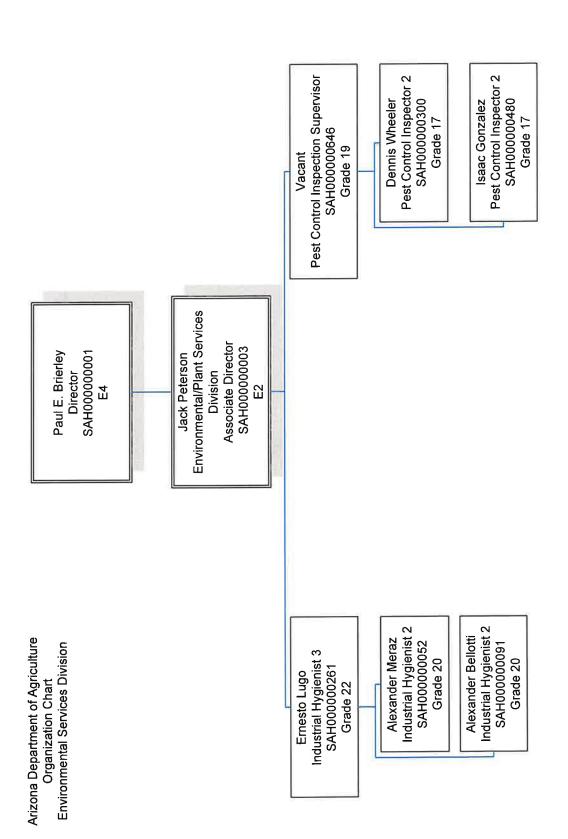
Agency: Arizona Department of Agriculture

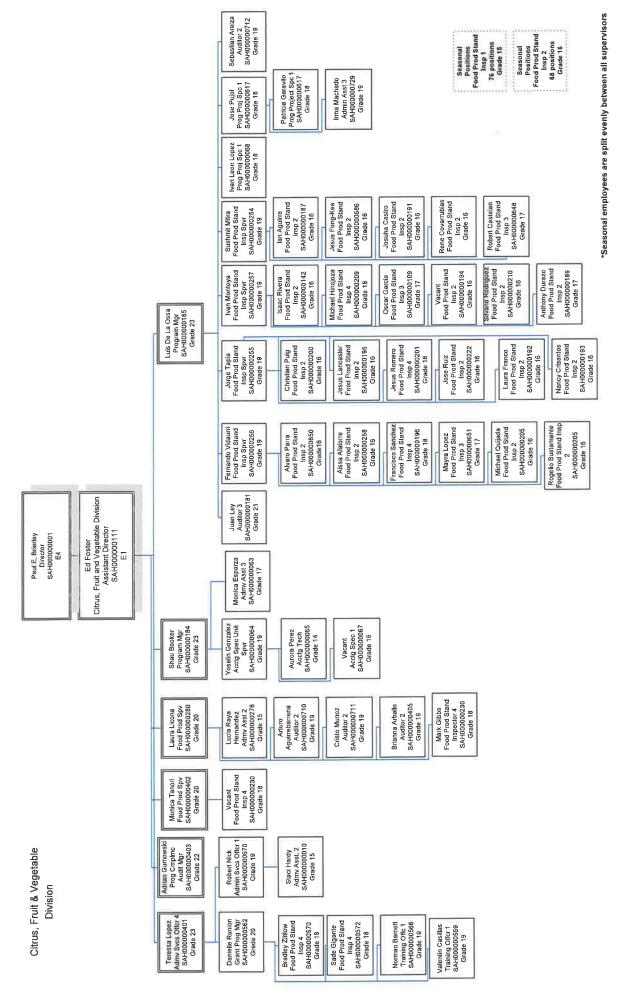
Administrative Costs Summary	FY 2026	
Personal Services	1,835.2	
ERE	677.8	
All Other	745.1	
Administrative Costs Total:	3,258.1	
Administrative Costs / Total Expenditure Ratio	Request	Admin %
FY 2026	64,313.8	5.1%











7/26/2024

