INSTRUCTIONS FOR SUBMITTING COMPLETED APPLICATION PACKETS

All application packets that were not submitted prior to the early review deadline must be submitted to the AZDA electronically on-line using the following process:

- Step 1 Download the Application Packet files.
- Step 2 Complete the Application Packet files.
- Step 3 Submit the Application Packet files.

To complete the steps above, your computer system must have the following:

- Internet access
- o Adobe Acrobat Reader

If you have technical difficulties during this process, please contact us during regular business hours. See Section II.F.

1. Access the LOFFAP private solicitation web page at: http://tinyurl.com/LOFFAP2025-1

<u>Click on and review</u> the Overview, Eligibility, Financial, Contact and Files tabs:



Arizona

Livestock Operator Fire and Flood Assistance Program 2025-1




Overview	Eligibility	Financial	Contact	Files	
ID:			erator Fire and Fl	ood	Summary: The primary purpose of the LOFFAP is to provide a source of funding for landowners and
-	Application Start Date:		ografii 2025-1		lessees of a livestock operation who require reconstruction assistance as a result of infrastructure damage caused by a wildfire or that wildfire's associated flooding. The Manual is designed to assist applicants with the preparation of applications for grant monies from the LOFFAP FY 2025 grant cycles. Section I of the Manual provides general information on the AZDA's LOFFAP granting process. Section II contains information describing how to complete a grant application. Section III contains information on the
CFDA/ALI	N:	N/A			process of grant awards and Grant Agreements. Section IV contains all necessary grant application forms and instructions. Section V contains appendices A – E.
Reference	URL:	us/divisions/a	lture.az.gov/abo agricultural-cons ock-operator-fire	ultation-	

http://agriculture.az.gov



Overview	Eligibility	Financial	Contact	Files
Eligible Ap	oplicants:			
 Other 				



Funds Available:	\$9,500,000.00	
Award Amount:	N/A (min)	\$250,000.00 (max)
Number of Awards:	N/A	
Average Award Size:	N/A	
Matching Required:	No	

Financial Notes:

The source of funding for LOFFAP is the Livestock Operator Fire and Flood Assistance Fund, established under A.R.S. § 3-109.03. The legislature has appropriated \$10,000,000.00 to the Fund, of which an amount of \$9,500,000.00 will be available for grant awards. Multiple grants may be awarded.

Grant of LOFFAP funds is limited as follows:

- a. No more than 50% of the monies in the Fund may be awarded with respect to infrastructure projects in any one county in one fiscal year.
- b. A grant cannot exceed 50% of the total cost of the grantee's infrastructure project cost as a result of that wildfire's associated flooding, including all amounts received from other sources, whether from the grantee or from other state and federal programs. Grantees will be required to sign a consent to allow sharing of informatio between AZDA and other state and federal programs. Sources of other funding include but are not limited to:
 - i. Insurance
 - ii. Charitable Organizations
 - iii. FEMA Hazard Mitigation Assistance Program Grants
 - iv. USDA Forest Service
 - Burned Area Emergency Response
 - Burned Area Rehabilitation
 - v. USDA Farm Service Agency
 - Livestock Indemnity Program
 - Livestock Forage Disaster Program
 - Emergency Conservation Program
 - Emergency Relief Program
 - Noninsured Crop Disaster Assistance Program

vi. USDA NRCS

- Environmental Quality Incentives Program
- Emergency Watershed Protection Program
- vii. Under a federal disaster declaration, the following could be sources of financial assistance:
 - · Individual Assistance
 - Small Business Administration
- c. A grant cannot exceed an aggregate of \$250,000 for damage caused to a livestool operation as a result of a single wildfire and that wildfire's associated flooding.



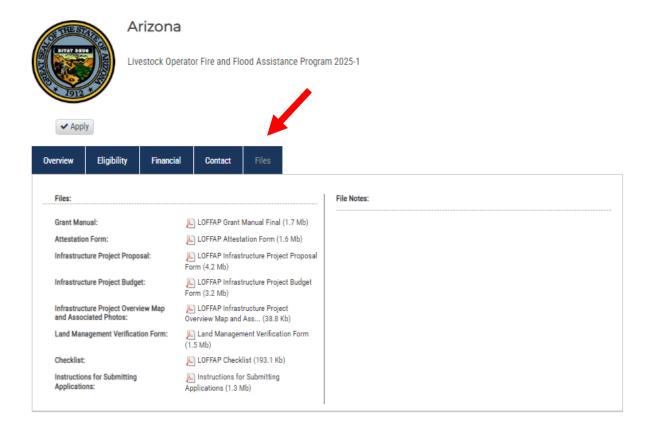
Arizona

Livestock Operator Fire and Flood Assistance Program 2025-1



✓ Apply

Agency/Departme	t: AHA - Agricultural Consultation and Training	Contact Notes:
Contact/Help:	loffap@azda.gov	Ashley Estes
0#		Arizona Department of Agriculture
Office:	N/A	1110 W. Washington Street, Suite 450
Program Contact:	Ashley Estes Arizona Department of Agriculture 1110 W. Washington Street, Suite 450 Phoenix, AZ 85007 Mailing Address: 1802 W. Jackson Street #78 Phoenix, AZ 85007 Phone: (602) 542-0972 E-mail:loffap@azda.gov	Phoenix, AZ 85007 Mailing Address: 1802 W. Jackson Street #78 Phoenix, AZ 85007 Phone: (602) 542-0972
Application Addres	s: Applications must be submitted online.	E-mail: loffap@azda.gov



At the Files tab, download and save each of the files to your computer:

Note: These are general instructions based on the use of Windows 10 Pro as the operating system and Google Chrome as the browser. The use of a different operating system and/or a browser other than Google Chrome, i.e. Internet Explorer, Safari or Firefox may vary the process of saving or downloading files to your computer.

Download and save the PDF files using the following steps:

- a. Click on the file link to open the file.
- b. Click on the download icon in the upper right menu bar.



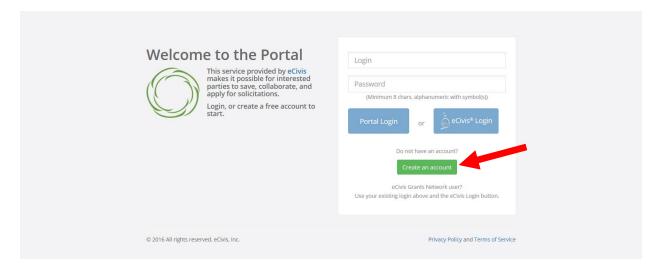
- c. Name the file(s) and save them to a location on your computer that you can access later.
- 2. Prepare the application packet files off-line. All files must be in PDF format. (See Sections IV. A.):

- a. Attestation Form (Notarization Required) must use fillable form provided
- b. Infrastructure Project Proposal Form must use fillable form provided
- c. Infrastructure Project Budget Form must use fillable form provided
- d. Infrastructure Project Overview Map and Associated Photos
- e. Land Management Agency Verification Form (If Applicable) must use fillable form provided
- 3. When the application packet files are complete, use the following steps to submit the application packet on-line:
 - a. Return to the LOFFAP solicitation web page at: http://tinyurl.com/LOFFAP2025-1
 - b. Click on the "Apply" button.

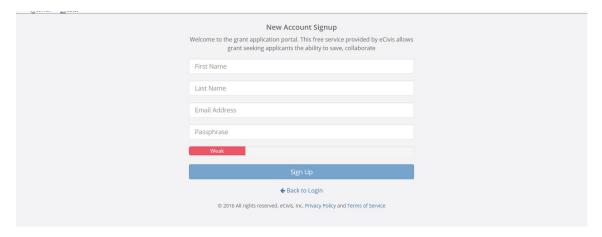


verview	Eligibility	Financial	Contact	Files	
ID: Title: Application Start Date: Application End Date: CFDA/ALN:		N/A			Summary:
			erator Fire and Fl ogram 2025-1	lood	The primary purpose of the LOFFAP is to provide a source of funding for landowners a lessees of a livestock operation who require reconstruction assistance as a result of
		08/30/2024			infrastructure damage caused by a wildfire or that wildfire's associated flooding. The Manual is designed to assist applicants with the preparation of applications for g monies from the LOFFAP FY 2025 grant cycles. Section I of the Manual provides gene
		09/27/2024			information on the AZDA's LOFFAP granting process. Section II contains information describing how to complete a grant application. Section III contains information on t process of grant awards and Grant Agreements. Section IV contains all necessary gr
		N/A			application forms and instructions. Section V contains appendices A – E.
Reference URL:		us/divisions/a	lture.az.gov/abc agricultural-cons ock-operator-fire	sultation-	

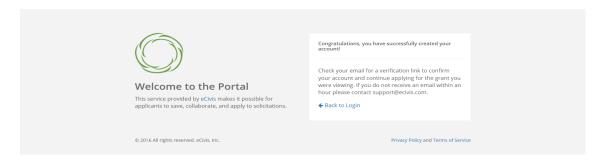
c. Either login to the eCivis Portal with an existing account and **skip to Step m.** or click on the "Create an account" button.



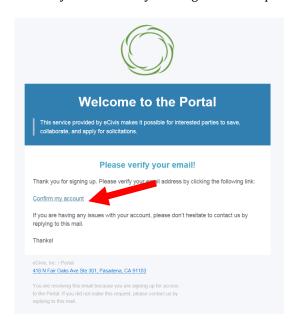
d. Enter the appropriate information for a new account signup. Note: The "Passphrase" (password) must rate as "strong" or "perfect" or the system will not allow a "Signup".



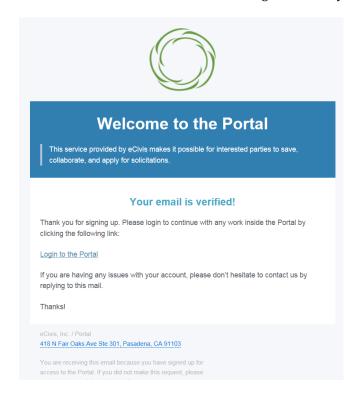
e. You will receive a message to confirm your email address via an email message sent to you.



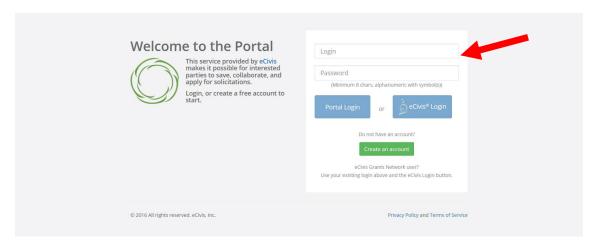
f. Confirm your account by clicking on the link provided in your email message.



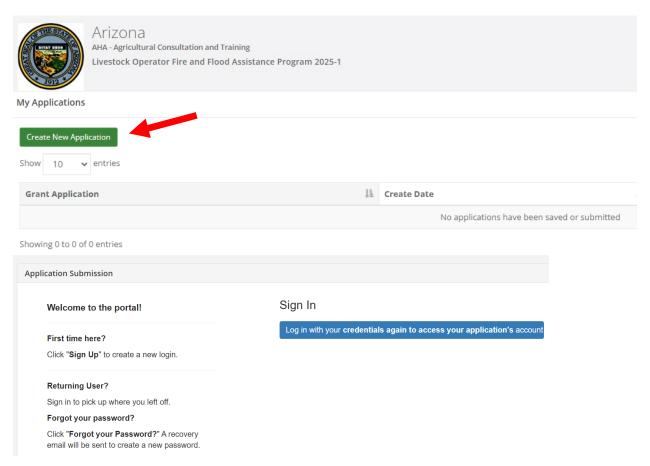
g. You will receive a second email message confirmation that your email is verified. You can login to the Portal from here or return to the Portal login screen in your browser.



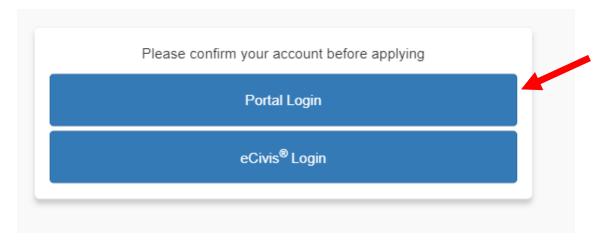
h. Login to the Portal with your login and password.



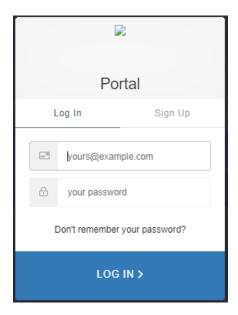
i. Click on the "Create New Application" button. It may be necessary to repeat the sign-in process by clicking on the blue button. Otherwise **skip to Step m.**



j. Always log-in using the "Portal Login" button.



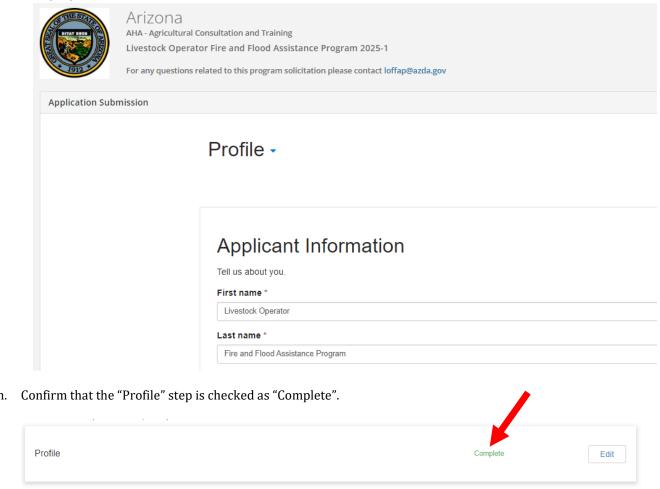
k. Login into the Portal with your email and password.



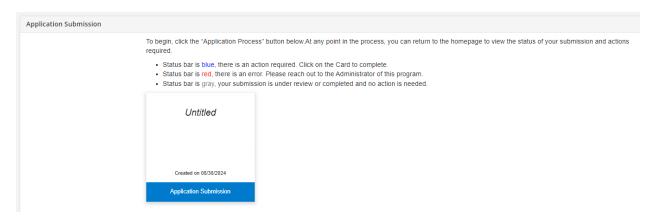
l. Click on the "Open" button to update your profile information if action is required.



m. Enter the appropriate information on the "Applicant Information" page and **click on "Create Profile".**



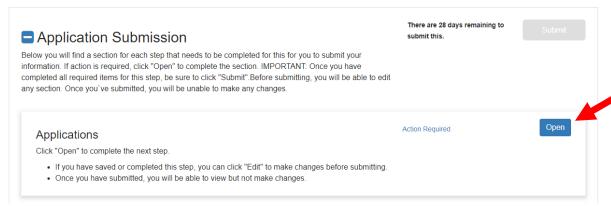
o. To start the application, click in the blue bar titled, "Application Submission".



http://agriculture.az.gov

p. Click on the "Open" button to enter the application information.

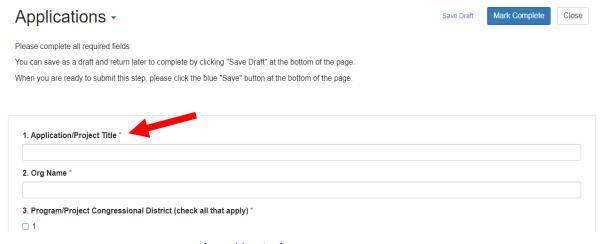
When you have completed the application, it will no longer state "Action Required," but "Complete." The "Submit" button will turn green, which indicates that you can now submit.



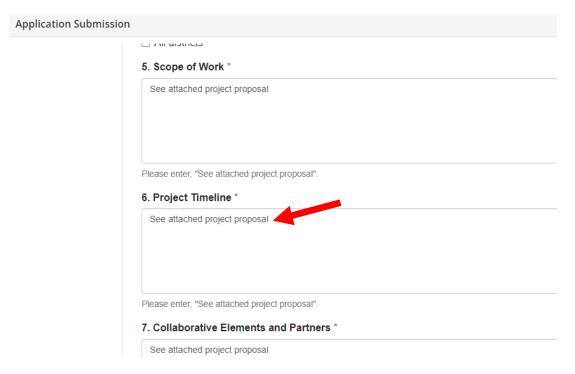
q. It will not be necessary to enter information in the Application Budgets. **Please disregard this section.**

Application Budget Show 10 ventries DISREGARD Project Title 1 Create Date 1 Status 1 N/A 03/02/2023 Draft

r. Enter all "required" information indicated with an asterisk. **Please see instructions for each section.**



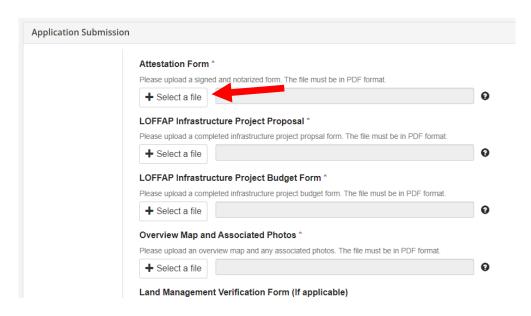
http://agriculture.az.gov



s. Click on "Save Draft" to return to the application at a later time.

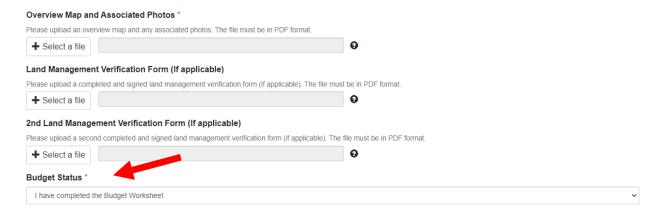


t. Click "+ Select a file" to upload the corresponding PDFs files. **The system will only accept a file in PDF format.**



http://agriculture.az.gov

u. Indicate the Budget Status as "I have completed the Budget Worksheet" **even though you will not complete the worksheet.**

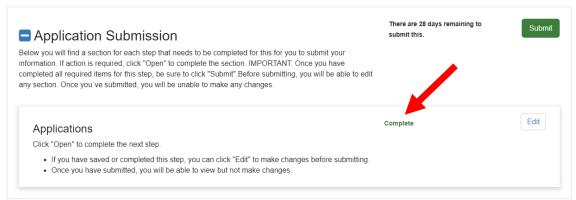


v. When all required fields are completed, click on "Mark Complete".

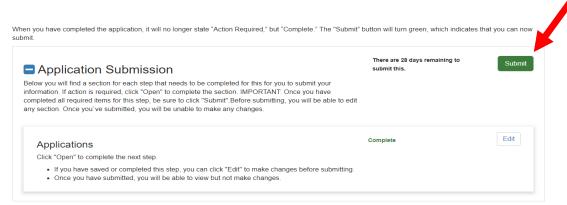


w. Confirm that the Application is checked "Complete".

When you have completed the application, it will no longer state "Action Required," but "Complete." The "Submit" button will turn green, which indicates that you can now submit.

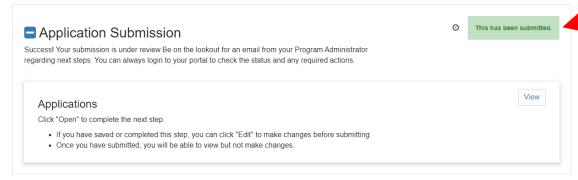


x. Click on "Submit". The Application must be submitted prior to 11:59:59 p.m. (MST) on September 27, 2024.

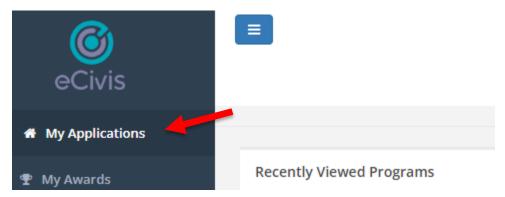


y. Confirm that the application was successfully submitted. You will also receive an email confirmation. If you DO NOT receive an email confirmation please contact the LOFFAP staff, see Grant Manual.

When you have completed the application, it will no longer state "Action Required," but "Complete." The "Submit" button will turn green, which indicates that you can now submit



z. Click on "My Applications" in the upper left hand corner to view the status of applications.



aa. Under "My Application" the status will show "Under Review" which means your application has been successfully submitted.



Remember, AZDA's Agriculture & Food Systems Support Division (AFSSD) must receive completed applications no later than 11:59:59 p.m. (MST) on Friday, September 27th.

Applications submitted by the September 27^{th} deadline will be publicly opened, read and recorded beginning at 8:00 a.m. on April 1^{st} at 1110 W. Washington, Suite 450, Phoenix, Arizona.